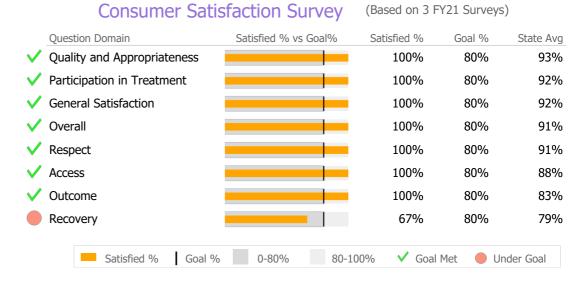
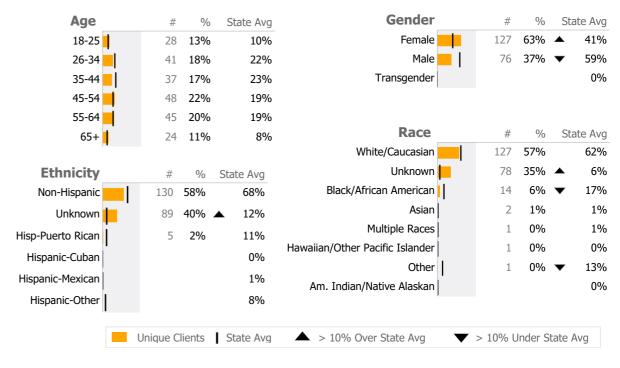
Connecticut Dept of Mental Health and Addiction Services
Provider Quality Dashboard

Reporting Period: July 2021 - March 2022 (Data as of Jun 27, 2022)

Provider Activity Monthly Trend Measure Actual 1 Yr Ago Variance % **Unique Clients** 224 65% -136 Admits 211 103 105% 200 112 **79%** ▲ Discharges 161% 🔺 Service Hours 1,146 438 ▲ > 10% Over 1 Yr Ago > 10% Under 1Yr Ago Clients by Level of Care Program Type Level of Care Type % **Mental Health** Case Management 224 100.0%



Client Demographics



Case Management Program

Middlesex Hospital Mental Health Clinic

Mental Health - Case Management - Standard Case Management

Connecticut Dept of Mental Health and Addiction Services Program Quality Dashboard

Reporting Period: July 2021 - March 2022 (Data as of Jun 27, 2022)

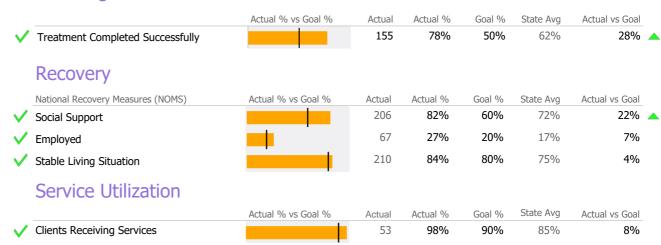
Program Activity

Measure	Actual	1 Yr Ago	Variance %	
Unique Clients	224	136	65%	•
Admits	211	103	105%	•
Discharges	200	112	79%	•
Service Hours	1,146	438	161%	•

Data Submission Quality

Data Entry	Actual	Actual State Avg	
Valid NOMS Data	93	95%	
On-Time Periodic	Act	ual State Avg	
6 Month Updates	88	3% 59%	

Discharge Outcomes



Data Submitted to DMHAS by Month





^{*} State Avg based on 30 Active Standard Case Management Programs