
Reporting Period: July 2021 - March 2022 (Data as of Jun 27, 2022)

Provider Activity Monthly Trend Measure Actual 1 Yr Ago Variance % **Unique Clients** 95 98 -3% Admits 7 3 133% Discharges 10 8 25% -34% ▼ Service Hours 642 967 ▲ > 10% Over 1 Yr Ago > 10% Under 1Yr Ago Clients by Level of Care Program Type Level of Care Type % **Mental Health** Case Management 95 100.0%



Client Demographics



2022 PSH

Service Hours

Liberty Community Services

Mental Health - Case Management - Supportive Housing - Scattered Site

Connecticut Dept of Mental Health and Addiction Services Program Quality Dashboard

Reporting Period: July 2021 - March 2022 (Data as of Jun 27, 2022)

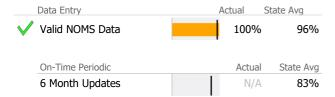
100%

90%

97%

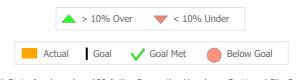
Program Activity Recovery National Recovery Measures (NOMS) Actual % vs Goal % Actual Actual % Goal % State Ava Actual vs Goal 1 Yr Ago Measure Variance % Actual 100% 85% 88% 15% Stable Living Situation **Unique Clients** Service Utilization Admits Discharges Actual % vs Goal % Goal % State Avg Actual vs Goal Actual Actual % Clients Receiving Services 10%

Data Submission Quality



8





^{*} State Avg based on 109 Active Supportive Housing – Scattered Site Programs

Mental Health - Case Management - Supportive Housing - Scattered Site

Connecticut Dept of Mental Health and Addiction Services Program Quality Dashboard

Reporting Period: July 2021 - March 2022 (Data as of Jun 27, 2022)

Program Activity

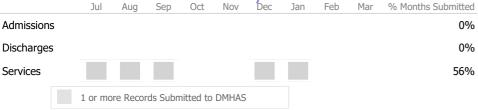
Measure	Actual	1 Yr Ago	Variance %
Unique Clients	17	18	-6%
Admits	-	1	-100% ▼
Discharges	-	1	-100% ~
Service Hours	199	218	-9%

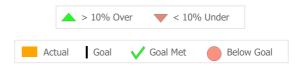
Recovery



Data Submission Quality

Data Entry	Actual	State Avg
Valid NOMS Data	95%	96%
On-Time Periodic	Actual	State Avg
6 Month Updates	100%	83%





^{*} State Avg based on 109 Active Supportive Housing – Scattered Site Programs

BOS 193 Units New Haven

Liberty Community Services

Mental Health - Case Management - Supportive Housing - Scattered Site

Connecticut Dept of Mental Health and Addiction Services Program Quality Dashboard

Goal %

State Avg

Actual vs Goal

Reporting Period: July 2021 - March 2022 (Data as of Jun 27, 2022)

Actual %

Actual

Program Activity

Measure	Actual	1 Yr Ago	Variance %
Unique Clients	19	16	19% 🔺
Admits	3	-	
Discharges	3	-	
Service Hours	116	213	-46% ▼

Recovery

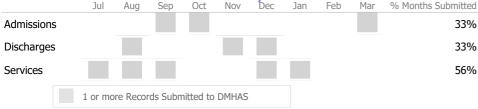
National Recovery Measures (NOMS)

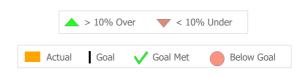
Stable Living Situation		19	100%	85%	88%	15%
Service Utilization						
	Actual % vs Goal %	Actual	Actual %	Goal %	State Avg	Actual vs Goal
Clients Receiving Services		16	100%	90%	97%	10%

Actual % vs Goal %

Data Submission Quality

Data Entry	Actual	State Avg
✓ Valid NOMS Data	96%	% 96%
On-Time Periodic	Actua	al State Avg
6 Month Updates	64%	6 83%





^{*} State Avg based on 109 Active Supportive Housing – Scattered Site Programs

Cannon House

Liberty Community Services

Mental Health - Case Management - Supportive Housing - Development

Connecticut Dept of Mental Health and Addiction Services Program Quality Dashboard

Reporting Period: July 2021 - March 2022 (Data as of Jun 27, 2022)

Program Activity

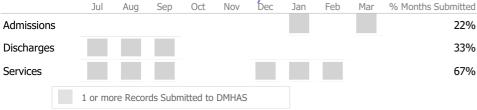
Measure	Actual	1 Yr Ago	Variance %	
Unique Clients	19	18	6%	
Admits	3	1	200%	^
Discharges	3	2	50%	^
Service Hours	100	149	-33%	•

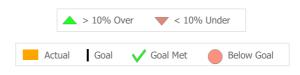
Recovery



Data Submission Quality

Data Entry	Actual S	State Avg
Valid NOMS Data	93%	99%
On-Time Periodic	Actual	State Avg
6 Month Updates	100%	87%





^{*} State Avg based on 65 Active Supportive Housing - Development Programs

Liberty SAMSHA Apartments

Liberty Community Services

Mental Health - Case Management - Supportive Housing - Scattered Site

Connecticut Dept of Mental Health and Addiction Services Program Quality Dashboard

Goal %

State Avg

Actual vs Goal

Reporting Period: July 2021 - March 2022 (Data as of Jun 27, 2022)

Actual %

Program Activity

Measure	Actual	1 Yr Ago	Variance %
Unique Clients	21	27	-22% ▼
Admits	-	-	
Discharges	1	3	-67% ▼
Service Hours	78	149	-48% ~

Recovery

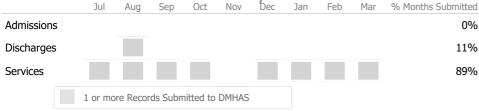
National Recovery Measures (NOMS)

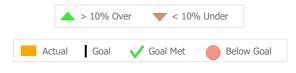
/	Stable Living Situation		20	95%	85%	88%	10%
	Service Utilization						
		Actual % vs Goal %	Actual	Actual %	Goal %	State Avg	Actual vs Goal
V	Clients Receiving Services		20	100%	90%	97%	10%

Actual % vs Goal %

Data Submission Quality

Data Entry	Actual	State Avg
Valid NOMS Data	93%	96%
On-Time Periodic	Actual	State Avg
6 Month Updates	35%	83%





^{*} State Avg based on 109 Active Supportive Housing – Scattered Site Programs

Liberty Supportive Housing Programs

Liberty Community Services

Mental Health - Case Management - Supportive Housing - Scattered Site

Connecticut Dept of Mental Health and Addiction Services Program Quality Dashboard

Reporting Period: July 2021 - March 2022 (Data as of Jun 27, 2022)

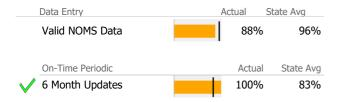
Program Activity

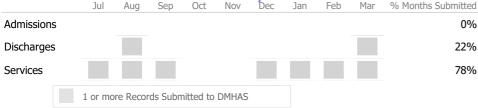
Measure	Actual	1 Yr Ago	Variance %	
Unique Clients	18	20	-10%	
Admits	-	1	-100%	•
Discharges	3	2	50%	•
Service Hours	142	237	-40%	•

Recovery

	National Recovery Measures (NOMS)	Actual % vs Goal %	Actual	Actual %	Goal %	State Avg	Actual vs Goal
V	Stable Living Situation		17	94%	85%	88%	9%
	Service Utilization						
		Actual % vs Goal %	Actual	Actual %	Goal %	State Avg	Actual vs Goal
/	Clients Receiving Services		15	100%	90%	97%	10%

Data Submission Quality







^{*} State Avg based on 109 Active Supportive Housing – Scattered Site Programs