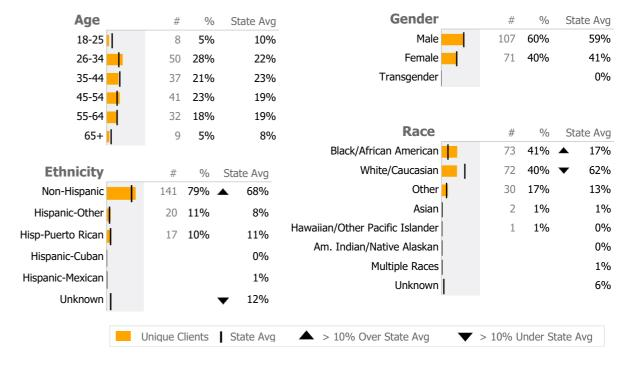
Connecticut Dept of Mental Health and Addiction Services
Provider Quality Dashboard

Reporting Period: July 2021 - March 2022 (Data as of Jun 27, 2022)

#### **Provider Activity** Monthly Trend Actual 1 Yr Ago Variance % Measure **Unique Clients** 178 175 2% Admits 28 38 **-26%** ▼ Discharges 35 35% ▲ 26 -32% ▼ Service Hours 2,018 2,981 ▲ > 10% Over 1 Yr Ago > 10% Under 1Yr Ago Clients by Level of Care Program Type Level of Care Type % **Mental Health Employment Services** 178 100.0%



# **Client Demographics**



### Peer Mentor Program 111-280

Kennedy Center Inc.

Mental Health - Employment Services - Employment Services

Connecticut Dept of Mental Health and Addiction Services Program Quality Dashboard

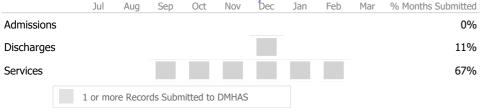
Reporting Period: July 2021 - March 2022 (Data as of Jun 27, 2022)

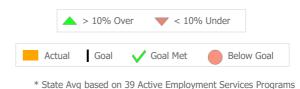
#### **Program Activity** Recovery National Recovery Measures (NOMS) Actual % vs Goal % Actual Actual % Goal % State Ava Actual vs Goal 1 Yr Ago Measure Variance % Actual 10 59% 35% 47% 24% **Employed Unique Clients** 17 22 -23% 2 Service Utilization Admits -100% Discharges 1 4 -75% **T** Actual % vs Goal % Goal % State Avg Actual vs Goal Actual Actual % Clients Receiving Services -21% 11 69% 90% 96% Service Hours 201 313 **-36%** ▼

## **Data Submission Quality**



### Data Submitted to DMHAS by Month





State Avg based on 33 Active Employment Services Programs

## **Work Services - Bridgeport 111-271**

Kennedy Center Inc.

Mental Health - Employment Services - Employment Services

Connecticut Dept of Mental Health and Addiction Services Program Quality Dashboard

Reporting Period: July 2021 - March 2022 (Data as of Jun 27, 2022)

# **Program Activity**

Measure	Actual	1 Yr Ago	Variance %	
Unique Clients	105	105	0%	
Admits	19	22	-14%	•
Discharges	19	15	27%	•
Service Hours	1,066	1,655	-36%	•

## Recovery

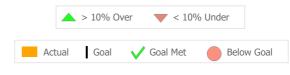


## **Data Submission Quality**

Data Entry	Actual	State Avg
✓ Valid NOMS Data	100%	6 92%
On-Time Periodic	Actua	al State Avg
6 Month Updates	99%	6 91%

Data Submitted to DMHAS by Month

		Jul	Aug	Sep	Oct	Nov	Dec	Jan	Feb	Mar	% Months Submitted
Admission	S										100%
Discharge	S										89%
Services											89%
1 or more Records Submitted to DMHAS											



<sup>\*</sup> State Avg based on 39 Active Employment Services Programs

### **Work Services - Waterbury 111275**

Kennedy Center Inc.

Measure

Admits

Discharges

Service Hours

Mental Health - Employment Services - Employment Services

1,014

-26%

Connecticut Dept of Mental Health and Addiction Services Program Quality Dashboard

Reporting Period: July 2021 - March 2022 (Data as of Jun 27, 2022)

89%

90%

96%

-1%

#### **Program Activity** Recovery National Recovery Measures (NOMS) Actual % vs Goal % Actual % Goal % State Avg Actual vs Goal Actual Actual 1 Yr Ago Variance % 33 47% 35% 47% 12% Employed Unique Clients 69 64 8% Service Utilization 9 14 -36% 15 7 114% State Ava Actual % vs Goal % Actual Actual % Goal % Actual vs Goal

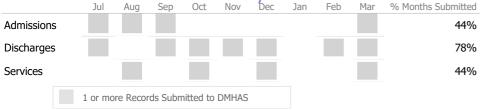
Clients Receiving Services

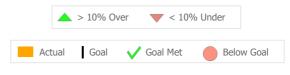
## **Data Submission Quality**



752

Data Submitted to DMHAS by Month





<sup>\*</sup> State Avg based on 39 Active Employment Services Programs

49