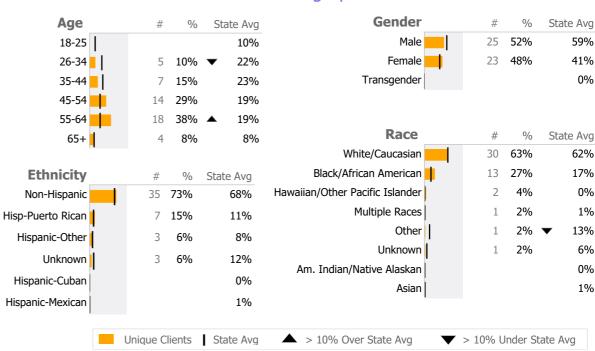
Reporting Period: July 2021 - March 2022 (Data as of Jun 27, 2022)

Provider Activity Monthly Trend Measure Actual 1 Yr Ago Variance % **Unique Clients** 48 48 0% 100% Admits 6 3 3 2 50% ▲ Discharges Service Hours 493 -5% 520 ▲ > 10% Over 1 Yr Ago > 10% Under 1Yr Ago Clients by Level of Care Program Type Level of Care Type % **Mental Health** Case Management 48 100.0%



Client Demographics

Survey Data Not Available

Next Step Dev Fair St126550

Homes with Hope (formerly Interfaith Housing)

Mental Health - Case Management - Supportive Housing - Development

Connecticut Dept of Mental Health and Addiction Services Program Quality Dashboard

Reporting Period: July 2021 - March 2022 (Data as of Jun 27, 2022)

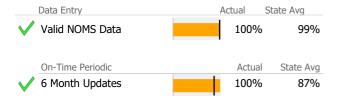
Program Activity

Measure	Actual	1 Yr Ago	Variance %	
Unique Clients	11	11	0%	
Admits	2	1	100%	•
Discharges	1	1	0%	
Service Hours	64	131	-51%	•

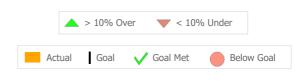
Recovery

V	Clients Receiving Services		10	100%	90%	96%	10%	
		Actual % vs Goal %	Actual	Actual %	Goal %	State Avg	Actual vs Goal	
	Service Utilization							
V	Stable Living Situation		11	100%	85%	95%	15%	4
	National Recovery Measures (NOMS)	Actual % vs Goal %	Actual	Actual %	Goal %	State Avg	Actual vs Goal	

Data Submission Quality







^{*} State Avg based on 65 Active Supportive Housing - Development Programs

Next Step Dev. Hales Court, Westport

Homes with Hope (formerly Interfaith Housing)

Mental Health - Case Management - Supportive Housing - Development

Connecticut Dept of Mental Health and Addiction Services Program Quality Dashboard

Goal %

State Avg

Actual vs Goal

Reporting Period: July 2021 - March 2022 (Data as of Jun 27, 2022)

Actual %

Actual

Program Activity

Measure	Actual	1 Yr Ago	Variance %
Unique Clients	11	11	0%
Admits	-	-	
Discharges	-	-	
Service Hours	144	122	17% 🔺

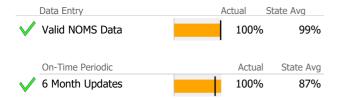
Recovery

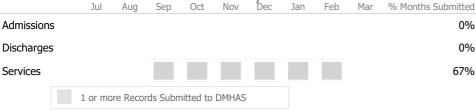
National Recovery Measures (NOMS)

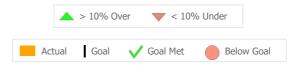


Actual % vs Goal %

Data Submission Quality







^{*} State Avg based on 65 Active Supportive Housing – Development Programs

Next Steps SupportiveHsg126551

Measure

Admits Discharges

Service Hours

Homes with Hope (formerly Interfaith Housing)

Mental Health - Case Management - Supportive Housing - Development

42

25% 🔺

Connecticut Dept of Mental Health and Addiction Services Program Quality Dashboard

Goal %

90%

State Ava

96%

15%

Actual vs Goal

10%

Reporting Period: July 2021 - March 2022 (Data as of Jun 27, 2022)

Program Activity Recovery National Recovery Measures (NOMS) Actual % vs Goal % Actual % Goal % Actual vs Goal Actual State Avg 1 Yr Ago Variance % 6 100% 85% 95% Stable Living Situation Unique Clients 6 0% Service Utilization

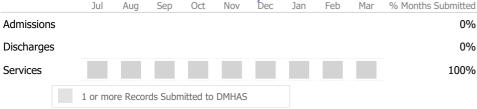
Clients Receiving Services

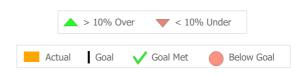
Data Submission Quality

Data Entry	Actual State Avg
✓ Valid NOMS Data	100% 99%
On-Time Periodic	Actual State Avg
6 Month Updates	100% 87%

53

Data Submitted to DMHAS by Month





Actual % vs Goal %

Actual

6

Actual %

100%

^{*} State Avg based on 65 Active Supportive Housing - Development Programs

ODFC 0285

Homes with Hope (formerly Interfaith Housing)

Mental Health - Case Management - Supportive Housing - Scattered Site

Connecticut Dept of Mental Health and Addiction Services Program Quality Dashboard

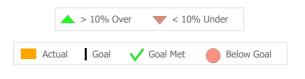
Reporting Period: July 2021 - March 2022 (Data as of Jun 27, 2022)

Program Activity		Recovery								
Measure	Actual	1 Yr Ago	Variance %	National Recovery Measures (NOMS)	Actual % vs Goal %	Actual	Actual %	Goal %	State Avg	Actual vs Goal
Unique Clients	0	1 11 7190	variance 75	Stable Living Situation		N/A	N/A	85%	88%	-85% 🔻
Admits	-	-		Service Utilization						
Discharges	-	-			Actual % vs Goal %	Actual	Actual %	Goal %	State Avg	Actual vs Goal
Service Hours	-	-		Clients Receiving Services		N/A	N/A	90%	97%	N/A 🔻

Data Submission Quality

Data Entry	Actual State Avg
Valid NOMS Data	N/A 96%
On-Time Periodic	Actual State Avg
6 Month Updates	N/A 83%





Permanent Supportive Housing

Homes with Hope (formerly Interfaith Housing)

Mental Health - Case Management - Supportive Housing - Scattered Site

Connecticut Dept of Mental Health and Addiction Services Program Quality Dashboard

Reporting Period: July 2021 - March 2022 (Data as of Jun 27, 2022)


Program Activity

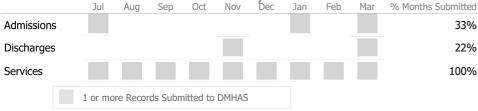
Measure	Actual	1 Yr Ago	Variance %	
Unique Clients	21	20	5%	
Admits	4	2	100%	•
Discharges	2	1	100%	•
Service Hours	233	226	3%	

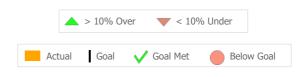
Recovery



Data Submission Quality







^{*} State Avg based on 109 Active Supportive Housing – Scattered Site Programs