Connecticut Dept of Mental Health and Addiction Services
Provider Quality Dashboard

Reporting Period: July 2021 - March 2022 (Data as of Jun 27, 2022)

▲ > 10% Over State Avg

▼ > 10% Under State Avg

Provider Activity Consumer Satisfaction Survey (Based on 121 FY21 Surveys) Monthly Trend Actual 1 Yr Ago Variance % Measure **Ouestion Domain** Satisfied % vs Goal% Satisfied % Goal % State Avg **Unique Clients** 473 508 -7% Participation in Treatment 96% 80% 92% Admits 136 79 **72%** ▲ **Quality and Appropriateness** 96% 80% 93% General Satisfaction 95% 80% 92% Discharges 106 181 **-41%** ▼ 80% Respect 94% 91% Service Hours 0% 5,961 5,959 Overall 93% 80% 91% S.Rehab/PHP/IOP 3,372 2,276 48% Access 88% 80% 88% Outcome 83% 80% 83% ▲ > 10% Over 1 Yr Ago > 10% Under 1Yr Ago Recovery 78% 80% 79% Clients by Level of Care 80-100% ✓ Goal Met Satisfied % Goal % 0-80% Under Goal Program Type Level of Care Type % Client Demographics **Mental Health** Case Management 204 38.4% Gender Age # % State Avg % State Avg Social Rehabilitation 197 37.1% 2% Male 261 55% 59% 18-25 11 10% Community Support 130 24.5% Female 212 45% 41% 26-34 55 12% 22% Transgender 0% 35-44 18% 83 23% 24% 19% 45-54 115 55-64 151 32% 19% **Race** % # State Avg 65+ 55 12% 8% White/Caucasian 312 66% 62% 21% **Ethnicity** Black/African American 99 17% State Avg # % Other 42 9% 13% Non-Hispanic 406 86% 68% Asian 12 3% 1% Hisp-Puerto Rican 32 7% 11% Am. Indian/Native Alaskan 1% 0% 4 Hispanic-Other 6% 8% 28 Multiple Races 0% 1% Hispanic-Mexican 5 1% 1% Hawaiian/Other Pacific Islander 0% 0% Hispanic-Cuban 0% 0% Unknown 0% 6% 1 Unknown 0% 12%

Unique Clients | State Avg

CCR/FUSE

Catholic Charities of Fairfield County Inc.

Mental Health - Case Management - Supportive Housing - Development

Connecticut Dept of Mental Health and Addiction Services Program Quality Dashboard

Reporting Period: July 2021 - March 2022 (Data as of Jun 27, 2022)

100%

96%

90%

10%

Program Activity

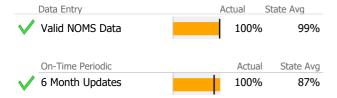
Measure	Actual	1 Yr Ago	Variance %	
Unique Clients	9	8	13% 🔺	•
Admits	1	-		
Discharges	1	-		
Service Hours	169	564	-70% ▼	•

Recovery

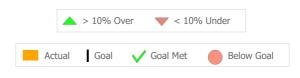
Clients Receiving Services

	National Recovery Measures (NOMS)	Actual % vs Goal %	Actual	Actual %	Goal %	State Avg	Actual vs Goal
V	Stable Living Situation		8	89%	85%	95%	4%
	Service Utilization						
		Actual % vs Goal %	Actual	Actual %	Goal %	State Avg	Actual vs Goal

Data Submission Quality





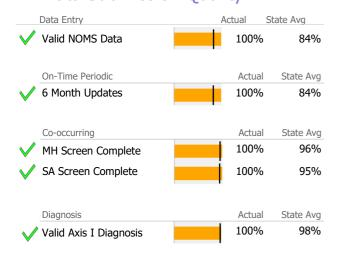


^{*} State Avg based on 65 Active Supportive Housing - Development Programs

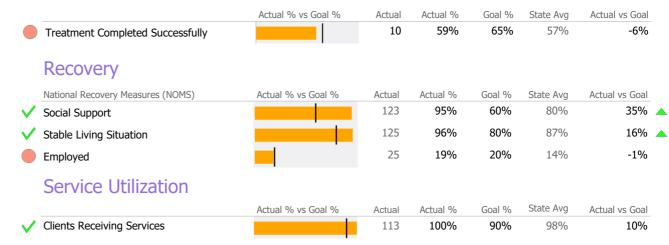
Program Activity


Measure	Actual	1 Yr Ago	Variance %	
Unique Clients	130	144	-10%	
Admits	15	19	-21%	•
Discharges	17	25	-32%	•
Service Hours	3,917	2,392	64%	•

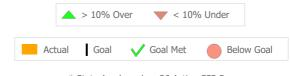
Data Submission Quality



Discharge Outcomes







^{*} State Avg based on 36 Active CSP Programs

Conger Program Next Step502562

Catholic Charities of Fairfield County Inc.

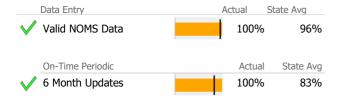
Mental Health - Case Management - Supportive Housing - Scattered Site

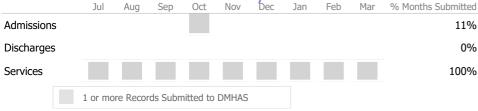
Connecticut Dept of Mental Health and Addiction Services Program Quality Dashboard

Reporting Period: July 2021 - March 2022 (Data as of Jun 27, 2022)

Program Activity Recovery National Recovery Measures (NOMS) Actual vs Goal Actual % vs Goal % Actual % Goal % Actual State Avg Measure 1 Yr Ago Variance % 78% 85% 88% -7% Stable Living Situation Unique Clients 9 9 0% Service Utilization Admits 1 Discharges 1 -100% State Ava Actual % vs Goal % Actual Actual % Goal % Actual vs Goal Clients Receiving Services 9 100% 90% 97% 10% Service Hours 146 119 23% 🔺

Data Submission Quality







^{*} State Avg based on 109 Active Supportive Housing – Scattered Site Programs

Mental Health - Case Management - Supportive Housing - Scattered Site

Connecticut Dept of Mental Health and Addiction Services Program Quality Dashboard

Reporting Period: July 2021 - March 2022 (Data as of Jun 27, 2022)

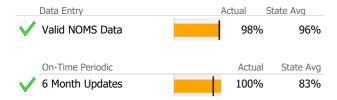
Program Activity

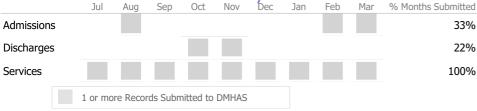
Measure	Actual	1 Yr Ago	Variance %	
Unique Clients	10	11	-9%	
Admits	3	3	0%	
Discharges	2	3	-33% ▼	
Service Hours	271	204	33% 🔺	

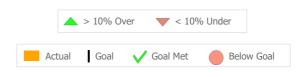
Recovery

Clients Receiving Services		8	100%	90%	97%	10%
	Actual % vs Goal %	Actual	Actual %	Goal %	State Avg	Actual vs Goal
Service Utilization						
Stable Living Situation		8	80%	85%	88%	-5%
National Recovery Measures (NOMS)	Actual % vs Goal %	Actual	Actual %	Goal %	State Avg	Actual vs Goal

Data Submission Quality







^{*} State Avg based on 109 Active Supportive Housing – Scattered Site Programs

FUSE 502557

Catholic Charities of Fairfield County Inc.

Mental Health - Case Management - Supportive Housing - Scattered Site

Connecticut Dept of Mental Health and Addiction Services
Program Quality Dashboard

Reporting Period: July 2021 - March 2022 (Data as of Jun 27, 2022)


Program Activity

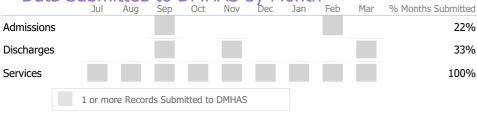
Measure	Actual	1 Yr Ago	Variance %	
Unique Clients	36	36	0%	
Admits	2	3	-33%	•
Discharges	3	3	0%	
Service Hours	396	408	-3%	

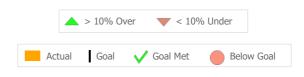
Recovery

	National Recovery Measures (NOMS)	Actual % vs Goal %	Actual	Actual %	Goal %	State Avg	Actual vs Goal
/	Stable Living Situation		34	94%	85%	88%	9%
	Service Utilization						
		Actual % vs Goal %	Actual	Actual %	Goal %	State Avg	Actual vs Goal
	Clients Receiving Services		33	100%	90%	97%	10%

Data Submission Quality







^{*} State Avg based on 109 Active Supportive Housing – Scattered Site Programs

Grass Plain St. HOT 502-294

Catholic Charities of Fairfield County Inc.

Mental Health - Case Management - Outreach & Engagement

Connecticut Dept of Mental Health and Addiction Services
Program Quality Dashboard

Reporting Period: July 2021 - March 2022 (Data as of Jun 27, 2022)

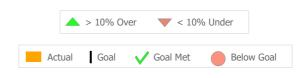
Program Activity

Measure	Actual	1 Yr Ago	Variance %
Unique Clients	21	27	-22% ▼
Admits	12	7	71% 🔺
Discharges	5	15	-67% ▼
Service Hours	82	137	-40% ▼

Service Engagement



		II CCCG		-	17 10	\sim ,				
	Jul	Aug	Sep	Oct	Nov	Dec	Jan	Feb	Mar	% Months Submitted
Admissions										44%
Discharges										33%
Services										89%
1 or more Records Submitted to DMHAS										



^{*} State Avg based on 48 Active Outreach & Engagement Programs

New Heights Soc Re 502-280

Catholic Charities of Fairfield County Inc.

Mental Health - Social Rehabilitation - Social Rehabilitation

Connecticut Dept of Mental Health and Addiction Services Program Quality Dashboard

Reporting Period: July 2021 - March 2022 (Data as of Jun 27, 2022)

Program Activity

Measure	Actual	1 Yr Ago	Variance %	
Unique Clients	197	241	-18%	•
Admits	54	6	800%	•
Discharges	43	77	-44%	•
Service Hours	269	1,438	-81%	•
Social Rehab/PHP/IOP Days	3,372	2,276	48%	_

Service Utilization



Date	Ju		Aug	Sep		Oct	.,	Nov	Dec	Jan	Feb	Mar	% Months Submitted
Admissions	5												89%
Discharges	;												56%
Services													100%
	1 or more Records Submitted to DMHAS												



Next Steps Supportive Hsg, Bridgeport

Catholic Charities of Fairfield County Inc.

Mental Health - Case Management - Supportive Housing - Development

Connecticut Dept of Mental Health and Addiction Services Program Quality Dashboard

Reporting Period: July 2021 - March 2022 (Data as of Jun 27, 2022)

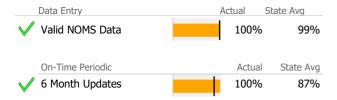
Program Activity

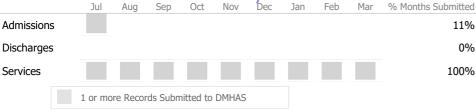
Measure	Actual	1 Yr Ago	Variance %	
Unique Clients	15	19	-21%	\blacksquare
Admits	5	2	150%	•
Discharges	-	6	-100%	•
Service Hours	280	325	-14%	•

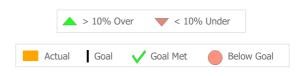
Recovery



Data Submission Quality







^{*} State Avg based on 65 Active Supportive Housing - Development Programs

PATH - CM - Outreach and Eng

Catholic Charities of Fairfield County Inc.

Mental Health - Case Management - Outreach & Engagement

Connecticut Dept of Mental Health and Addiction Services Program Quality Dashboard

Reporting Period: July 2021 - March 2022 (Data as of Jun 27, 2022)

Program Activity

Measure	Actual	1 Yr Ago	Variance %	
Unique Clients	98	92	7%	
Admits	38	39	-3%	
Discharges	35	51	-31% ▼	
Service Hours	381	348	10%	

Service Engagement



Data Submitted to DMHAS by Month

Jul Aug Sep Oct Nov Dec Jan Feb Mar % Months Submitted

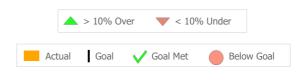
Admissions

Discharges

100%

Services

1 or more Records Submitted to DMHAS



^{*} State Avg based on 48 Active Outreach & Engagement Programs

PILOTS Scattered Site 502-553

Catholic Charities of Fairfield County Inc.

Mental Health - Case Management - Supportive Housing - Scattered Site

Connecticut Dept of Mental Health and Addiction Services
Program Quality Dashboard

Goal %

State Avg

Actual vs Goal

Reporting Period: July 2021 - March 2022 (Data as of Jun 27, 2022)

Actual %

Actual

Program Activity

Measure	Actual	1 Yr Ago	Variance %	
Unique Clients	7	2	250% 🔺	
Admits	5	-		
Discharges	-	-		
Service Hours	50	24	107% 🔺	


Recovery

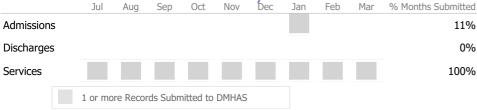
National Recovery Measures (NOMS)

/	Stable Living Situation		7	100%	85%	88%	15%
	Service Utilization						
		Actual % vs Goal %	Actual	Actual %	Goal %	State Avg	Actual vs Goal
V	Clients Receiving Services		7	100%	90%	97%	10%

Actual % vs Goal %

Data Submission Quality







^{*} State Avg based on 109 Active Supportive Housing - Scattered Site Programs

SOAR - COVID 19

Catholic Charities of Fairfield County Inc.

Mental Health - Case Management - Outreach & Engagement

Connecticut Dept of Mental Health and Addiction Services Program Quality Dashboard

Reporting Period: July 2021 - March 2022 (Data as of Jun 27, 2022)

Program Activity

Measure	Actual	1 Yr Ago	Variance %
Unique Clients	0		
Admits	-	-	
Discharges	-	-	
Service Hours	_	_	

Data Submitted to DMHAS by Month

Jul Aug Sep Oct Nov Dec Jan Feb Mar % Months Submitted

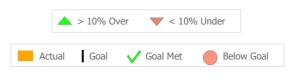
Admissions

Jul Aug Sep Oct Nov Dec Jan Feb Mar % Months Submitted

O%

Discharges

1 or more Records Submitted to DMHAS



^{*} State Avg based on 48 Active Outreach & Engagement Programs