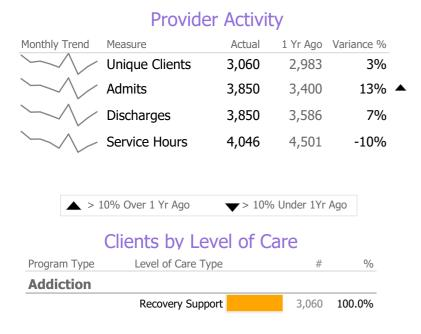
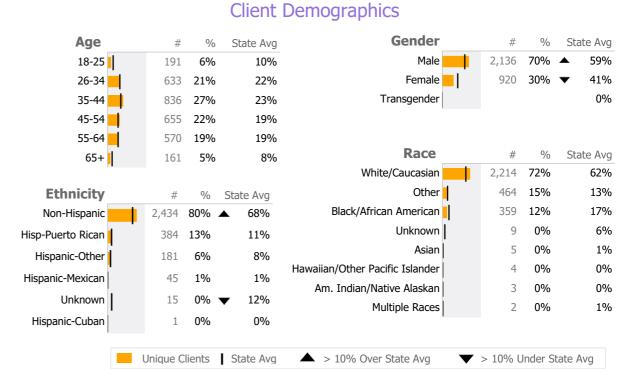
Hartford, CT

Reporting Period: July 2021 - March 2022 (Data as of Jun 27, 2022)





## Survey Data Not Available

## Connecticut Dept of Mental Health and Addiction Services Program Quality Dashboard

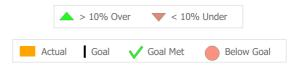
Reporting Period: July 2021 - March 2022 (Data as of Jun 27, 2022)

## **Program Activity**

Measure	Actual	1 Yr Ago	Variance %	
Unique Clients	3,060	2,983	3%	
Admits	3,850	3,400	13%	•
Discharges	3,850	3,586	7%	
Service Hours	4,046	4,501	-10%	

Data Submitted to DMHAS by Month

Data	Jul	Aug	Sep	Oct	Nov	Dec	Jan	Feb	Mar	% Months Submitted
Admissions										100%
Discharges										100%
Services										100%
	1 or m	ore Recor	ds Sub	mitted t	o DMHA	S				



<sup>\*</sup> State Avg based on 8 Active Peer Based Mentoring Programs