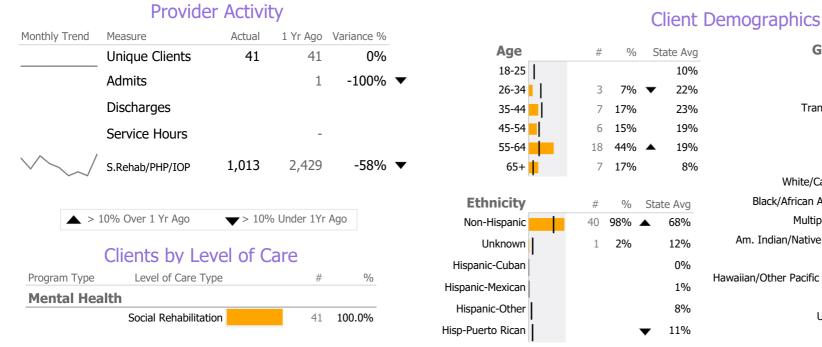
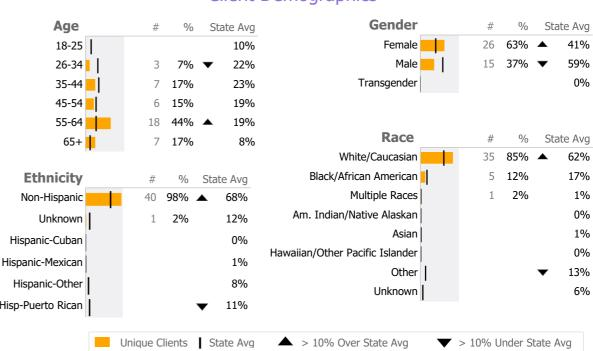
Reporting Period: July 2021 - March 2022 (Data as of Jun 27, 2022)





Survey Data Not Available

Arts for Mental Health

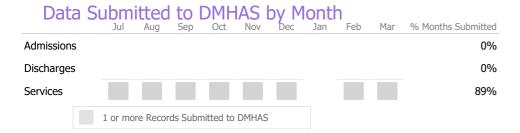
Artreach Inc.

Mental Health - Social Rehabilitation - Social Rehabilitation

Connecticut Dept of Mental Health and Addiction Services Program Quality Dashboard

Reporting Period: July 2021 - March 2022 (Data as of Jun 27, 2022)

Program Activity Service Utilization Actual % vs Goal % State Avg Actual vs Goal Actual Actual % Goal % Measure 1 Yr Ago Variance % Actual Clients Receiving Services 34 83% 90% 72% -7% **Unique Clients** 41 41 0% 1 -100% Admits Discharges Service Hours Social Rehab/PHP/IOP 1,013 2,429 -58%





^{*} State Avg based on 34 Active Social Rehabilitation Programs