#### **Yale University-Behavioral Health**

New Haven, CT

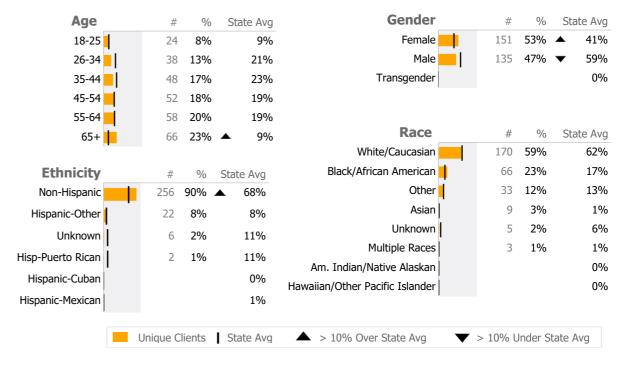
Connecticut Dept of Mental Health and Addiction Services
Provider Quality Dashboard

Reporting Period: July 2021 - December 2021 (Data as of Apr 18, 2022)

#### **Provider Activity** Monthly Trend Actual 1 Yr Ago Variance % Measure **Unique Clients** 286 284 1% Admits 25 39 -36% ▼ 30 18 67% Discharges Service Hours 7% 1,319 1,237 ▲ > 10% Over 1 Yr Ago > 10% Under 1Yr Ago Clients by Level of Care Program Type Level of Care Type % **Mental Health** 286 100.0% Outpatient



# **Client Demographics**



#### **Outpatient Services 917-210**

Yale University-Behavioral Health

Mental Health - Outpatient - Standard Outpatient

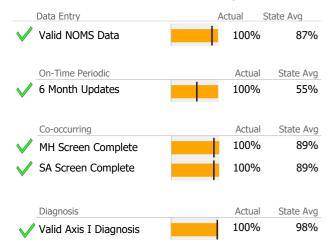
### Connecticut Dept of Mental Health and Addiction Services Program Quality Dashboard

Reporting Period: July 2021 - December 2021 (Data as of Apr 18, 2022)

#### **Program Activity**

Measure	Actual	1 Yr Ago	Variance %
Unique Clients	286	284	1%
Admits	25	39	-36% ▼
Discharges	30	18	67% ▲
Service Hours	1,319	1,237	7%


# **Data Submission Quality**

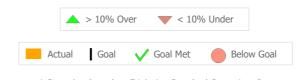


### **Discharge Outcomes**



Data Submitted to DMHAS by Month





<sup>\*</sup> State Avg based on 74 Active Standard Outpatient Programs