United Community and Family Services

Norwich, CT

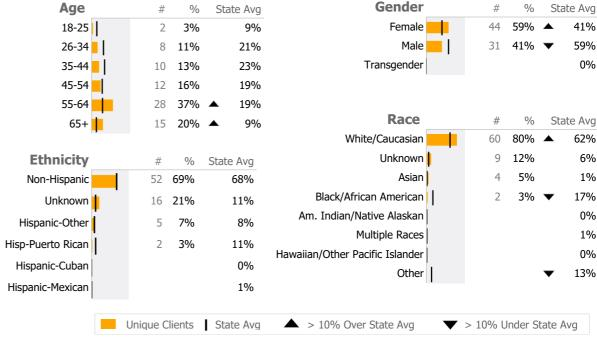
Connecticut Dept of Mental Health and Addiction Services
Provider Quality Dashboard

Reporting Period: July 2021 - December 2021 (Data as of Apr 18, 2022)

Provider Activity 1 Yr Ago Variance % Monthly Trend Actual Measure **Unique Clients** 75 77 -3% Admits 18 15 20% 22 25 **-12%** ▼ Discharges Service Hours 538 -16% ▼ 641 ▲ > 10% Over 1 Yr Ago > 10% Under 1Yr Ago Clients by Level of Care Program Type Level of Care Type % Addiction 75 100.0% Outpatient



Client Demographics



Bettors Choice OP Gam 423740

United Community and Family Services

Addiction - Outpatient - Gambling Outpatient


Connecticut Dept of Mental Health and Addiction Services Program Quality Dashboard

Reporting Period: July 2021 - December 2021 (Data as of Apr 18, 2022)

Program Activity

Measure	Actual	1 Yr Ago	Variance %	
Unique Clients	75	77	-3%	
Admits	18	15	20%	•
Discharges	22	25	-12%	•
Service Hours	538	641	-16%	•


Data Submission Quality

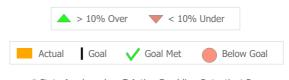


Discharge Outcomes



Data Submitted to DMHAS by Month





^{*} State Avg based on 7 Active Gambling Outpatient Programs