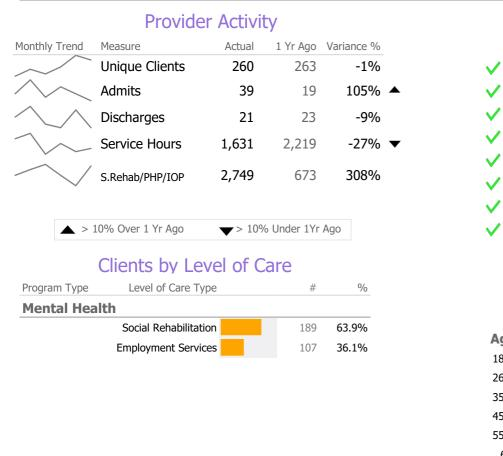
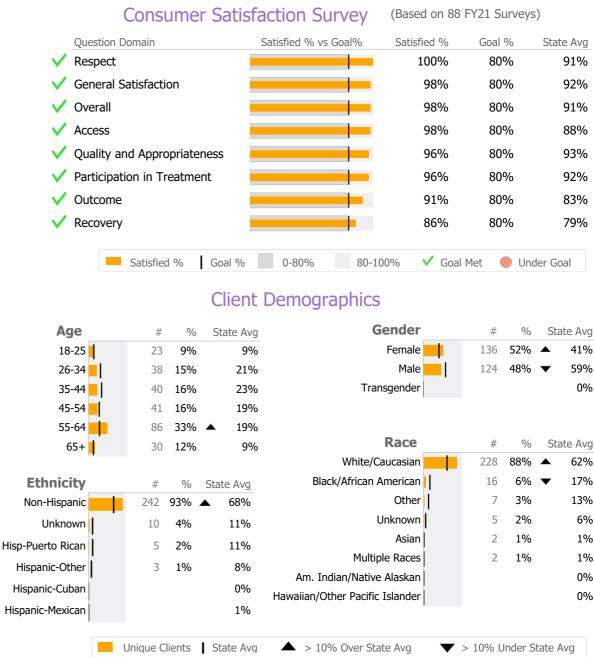
Connecticut Dept of Mental Health and Addiction Services
Provider Quality Dashboard

Reporting Period: July 2021 - December 2021 (Data as of Apr 18, 2022)





810 Main St. Soc Re 504-281

Prime Time House Inc.

Mental Health - Social Rehabilitation - Social Rehabilitation

Connecticut Dept of Mental Health and Addiction Services Program Quality Dashboard

Reporting Period: July 2021 - December 2021 (Data as of Apr 18, 2022)

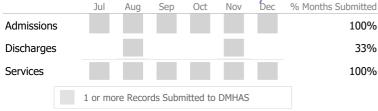
Program Activity

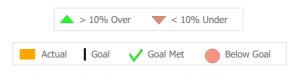
Measure	Actual	1 Yr Ago	Variance %	
Unique Clients	189	190	-1%	
Admits	16	6	167% 🔺	
Discharges	4	11	-64% ▼	,
Service Hours	1,005	1,822	-45% ▼	,
Social Rehab/PHP/IOP Days	2,749	673	308%	

Service Utilization



Data Submitted to DMHAS by Month





^{*} State Avg based on 34 Active Social Rehabilitation Programs

Mental Health - Employment Services - Employment Services

Connecticut Dept of Mental Health and Addiction Services Program Quality Dashboard

Reporting Period: July 2021 - December 2021 (Data as of Apr 18, 2022)

Program Activity

Measure	Actual	1 Yr Ago	Variance %	
Unique Clients	107	103	4%	
Admits	23	13	77%	•
Discharges	17	12	42%	•
Service Hours	626	397	58%	•

Recovery

	National Recovery Measures (NOMS)	Actual % vs Goal %	Actual	Actual %	Goal %	State Avg	Actual vs Goal
✓ Employed			46	43%	35%	49%	8%
	Service Utilization						
		Actual % vs Goal %	Actual	Actual %	Goal %	State Avg	Actual vs Goal
	Clients Receiving Services		72	80%	90%	94%	-10%

Data Submission Quality

Data Entry	Actual	State Avg
✓ Valid NOMS Data	959	% 91%
On-Time Periodic	Actu	al State Avg
6 Month Updates	719	% 89%

Data Submitted to DMHAS by Month

		Jul	Aug	Sep	Oct	Nov	Dec	% Months Submitted
Admission	S							100%
Discharge	S							100%
Services								100%
		1 or mo	ore Recor	ds Subm	nitted to	DMHAS		

