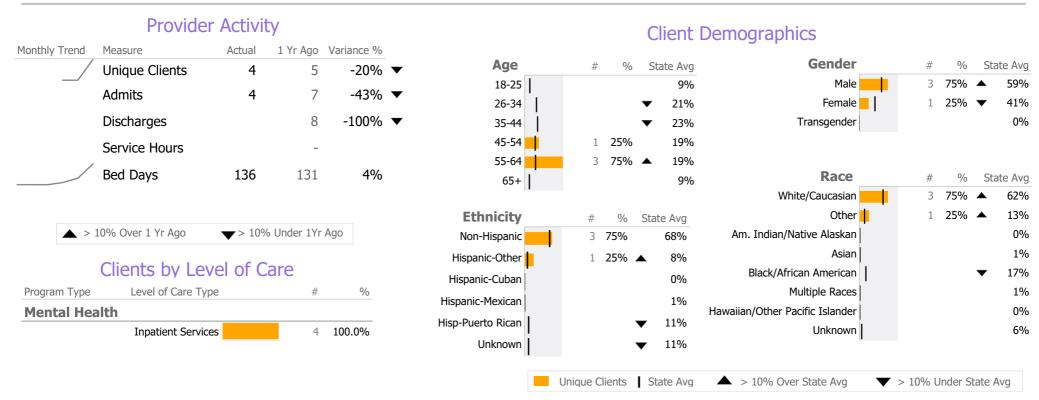
Reporting Period: July 2021 - December 2021 (Data as of Apr 18, 2022)



Survey Data Not Available

#### 189 Storrs Rd. AIP 849-110

Natchaug Hospital

Mental Health - Inpatient Services - Acute Psychiatric

# Connecticut Dept of Mental Health and Addiction Services Program Quality Dashboard

Reporting Period: July 2021 - December 2021 (Data as of Apr 18, 2022)

# **Program Activity**

Measure	Actual	1 Yr Ago	Variance %	
Unique Clients	0	4		•
Admits	-	3	-100%	•
Discharges	-	4	-100%	•

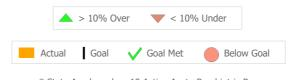
### **Discharge Outcomes**

	Actual % vs Goal %	Actual	Actual %	Goal %	State Avg	Actual vs Goal
Treatment Completed Successfully		N/A	N/A	95%	87%	N/A
	Actual % vs Goal %	Actual	Actual %	Goal %	State Avg	Actual vs Goal
No Re-admit within 30 Days of Discharge		N/A	N/A	85%	94%	N/A
	Actual % vs Goal %	Actual	Actual %	Goal %	State Avg	Actual vs Goal
Follow-up within 30 Days of Discharge		N/A	N/A	90%	71%	N/A

#### **Bed Utilization**

	12 Months Trend	Beds	Avg LOS	Turnover	Actual %	Goal %	State Avg	Actual vs Goal
Avg Utilization Rate		2	N/A	N/A	0%	90%	88%	-90%

Data Submitted to DMHAS by Month
Jul Aug Sep Oct Nov Dec % Months Submitted Admissions Discharges 0% 1 or more Records Submitted to DMHAS



<sup>\*</sup> State Avg based on 10 Active Acute Psychiatric Programs

Reporting Period: July 2021 - December 2021 (Data as of Apr 18, 2022)

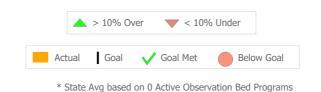
# **Program Activity**

Measure	Actual	1 Yr Ago	Variance %
Unique Clients	0		
Admits	-	-	
Discharges	_	_	

### **Data Submission Quality**

Data Entry	Actual S	State Avg
Valid NOMS Data	N/A	NaN
Valid TEDS Data	N/A	N/A
On-Time Periodic	Actual	State Avg
6 Month Updates	N/A	N/A
Co-occurring	Actual	State Avg
MH Screen Complete	N/A	N/A
SA Screen Complete	N/A	N/A



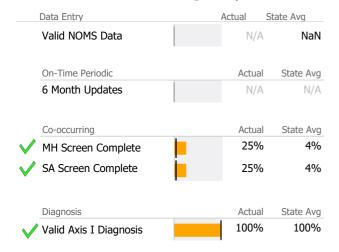


Reporting Period: July 2021 - December 2021 (Data as of Apr 18, 2022)

# **Program Activity**

Measure	Actual	1 Yr Ago	Variance %	
Unique Clients	4	3	33%	•
Admits	4	4	0%	
Discharges	-	4	-100%	•
Bed Days	136	94	45%	•

# **Data Submission Quality**



#### Data Submitted to DMHAS by Month

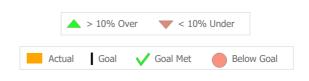
	Jul	Aug	Sep	Oct	Nov		% Months Submitted
Admissions							33%
Discharges							0%
	1 or mo	re Record	ls Sub	mitted to	DMHA	S	

#### **Discharge Outcomes**

	Actual % vs Goal %	Actual	Actual %	Goal %	State Avg	Actual vs Goal
Treatment Completed Successfully		N/A	N/A	95%	100%	N/A
	Actual % vs Goal %	Actual	Actual %	Goal %	State Avg	Actual vs Goal
No Re-admit within 30 Days of Discharge		N/A	N/A	85%	100%	N/A
	Actual % vs Goal %	Actual	Actual %	Goal %	State Avg	Actual vs Goal
Follow-up within 30 Days of Discharge		N/A	N/A	90%	68%	N/A

#### **Bed Utilization**





<sup>\*</sup> State Avg based on 2 Active Acute Pyschiatric - Intermediate Programs