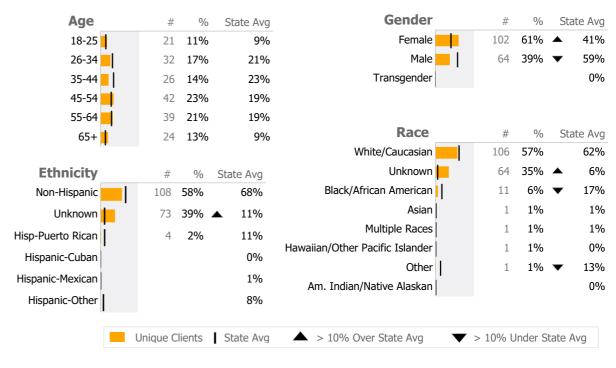
Connecticut Dept of Mental Health and Addiction Services
Provider Quality Dashboard

Reporting Period: July 2021 - December 2021 (Data as of Apr 18, 2022)

Provider Activity Monthly Trend Actual 1 Yr Ago Variance % Measure 95% 🔺 **Unique Clients** 185 95 Admits 159 55 189% 🔺 Discharges 129 48 169% Service Hours 771 233 ▲ > 10% Over 1 Yr Ago > 10% Under 1Yr Ago Clients by Level of Care Program Type Level of Care Type % **Mental Health** Case Management 185 100.0%



Client Demographics



Case Management Program

Middlesex Hospital Mental Health Clinic

Mental Health - Case Management - Standard Case Management

Connecticut Dept of Mental Health and Addiction Services Program Quality Dashboard

Reporting Period: July 2021 - December 2021 (Data as of Apr 18, 2022)

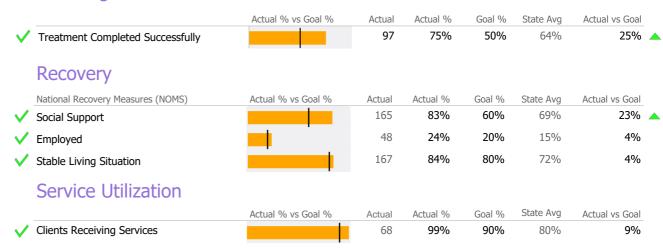
Program Activity

Measure	Actual	1 Yr Ago	Variance %	
Unique Clients	185	95	95%	•
Admits	159	55	189%	•
Discharges	129	48	169%	•
Service Hours	771	233		

Data Submission Quality

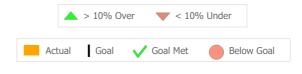
Data Entry	Actual	State Avg
Valid NOMS Data	93%	94%
On-Time Periodic	Actua	l State Avg
6 Month Updates	88%	55%

Discharge Outcomes



Data Submitted to DMHAS by Month





^{*} State Avg based on 30 Active Standard Case Management Programs