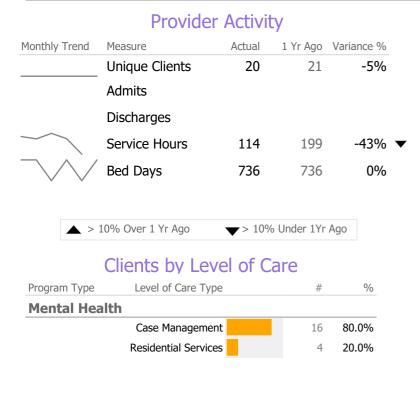
Hands on Hartford

Hartford, CT

Connecticut Dept of Mental Health and Addiction Services Provider Quality Dashboard

Reporting Period: July 2021 - December 2021 (Data as of Apr 18, 2022)



Consumer Satisfaction Survey (Based on 14 FY21 Surveys)



Client Demographics

Age	#	%	State Avg	Gender	#	%	State Avg
18-25			9%	Male 🗾	11	55%	59%
26-34 📕	2	10%	▼ 21%	Female	9	45%	41%
35-44	1	5%	▼ 23%	Transgender			0%
45-54	9	45%	▲ 19%				
55-64	6	30%	▲ 19%				
65+	2	10%	9%	Race	#	%	State Avg
				Black/African American	8	40%	▲ 17%
Ethnicity	#	%	State Avg	White/Caucasian 📒 📔	7	35%	▼ 62%
Non-Hispanic	14	70%	68%	Other <mark> </mark>	2	10%	13%
Hisp-Puerto Rican	4	20%	11%	Unknown <mark> </mark>	2	10%	6%
Hispanic-Other	2	10%	8%	Multiple Races	1	5%	1%
Hispanic-Cuban			0%	Am. Indian/Native Alaskan			0%
				Asian			1%
Hispanic-Mexican			1%	Hawaiian/Other Pacific Islander			0%
Unknown			▼ 11%				
	Unique C	lients	State Avg	▲ > 10% Over State Avg	′ > 10% L	Inder Si	tate Avg

Variances in data may be indicative of operational adjustments related to the pandemic.

2022 PSH

Hands on Hartford Mental Health - Case Management - Supportive Housing – Scattered Site Connecticut Dept of Mental Health and Addiction Services

Program Quality Dashboard

Reporting Period: July 2021 - December 2021 (Data as of Apr 18, 2022)

Program Activity

Measure	Actual	1 Yr Ago	Variance %
Unique Clients	0		
Admits	-	-	
Discharges	-	-	
Service Hours	-	-	

Recovery							
National Recovery Measures (NOMS)	Actual % vs Goal %	Actual	Actual %	Goal %	State Avg	Actual vs Goal	
Stable Living Situation		N/A	N/A	85%	88%	-85%	▼
Service Utilization							
	Actual % vs Goal %	Actual	Actual %	Goal %	State Avg	Actual vs Goal	
Clients Receiving Services		N/A	N/A	90%	96%	N/A	▼

Data Submission Quality

Data Entry	Actual State Avg
Valid NOMS Data	N/A 96%
On-Time Periodic	Actual State Avg
6 Month Updates	N/A 83%

Data Submitted to DMHAS by Month

		Jul	Aug	Sep	Oct	Nov	Dec	% Months Submitted
Admissions	5							0%
Discharges	5							0%
	1	or mo	re Recor	ds Subm	itted to	DMHAS		

	> 10% 0	ver 🔍 < 10%	6 Under
Actual	Goal	V Goal Met	Below Goa

* State Avg based on 109 Active Supportive Housing - Scattered Site Programs

Next Step Supportive Hsg605551

Hands on Hartford

Mental Health - Case Management - Supportive Housing - Scattered Site

Connecticut Dept of Mental Health and Addiction Services

Program Quality Dashboard

Reporting Period: July 2021 - December 2021 (Data as of Apr 18, 2022)

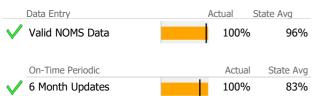
Program Activity

Measure	Actual	1 Yr Ago	Variance %
Unique Clients	5	6	-17%
Admits	-	-	
Discharges	-	-	
Service Hours	38	84	-55%

Recovery

	National Recovery Measures (NOMS)	Actual % vs Goal %	Actual	Actual %	Goal %	State Avg	Actual vs Goal
\checkmark	Stable Living Situation		5	100%	85%	88%	15% 🔺
	Service Utilization						
		Actual % vs Goal %	Actual	Actual %	Goal %	State Avg	Actual vs Goal
\checkmark	Clients Receiving Services		5	100%	90%	96%	10%

Data Submission Quality



Data Submitted to DMHAS by Month

	Jul	Aug	Sep	Oct	Nov	Dec	% Months Submitted
Admissions							0%
Discharges							0%
Services							100%
	1 or mo	ore Recor	ds Subn	nitted to	DMHAS		

	 >	10% Ove	er	▼ < 10%	Under	
Ac	ctual	Goal	\checkmark	Goal Met	Belo	w Goal

* State Avg based on 109 Active Supportive Housing – Scattered Site Programs

Reporting Period: July 2021 - December 2021 (Data as of Apr 18, 2022)

Program Activity

Measure	Actual	1 Yr Ago	Variance %
Unique Clients	4	4	0%
Admits	-	-	
Discharges	-	-	
Bed Days	736	736	0%

Data Submission Quality

Data Entry	Actual	State Avg
Valid NOMS Data	100%	77%
On-Time Periodic	Actual	State Avg
✓ 6 Month Updates	100%	93%
·		
Co occurring	Actua	State Ave
Co-occurring		
MH Screen Complete	N/A	98%
SA Screen Complete	N/A	88%
Diagnosis	Actual	State Avg
Valid Axis I Diagnosis	100%	99%

Discharge Outcomes

	Actual % vs Goal %	Actual	Actual %	Goal %	State Avg	Actual vs Goal
Treatment Completed Successfully		N/A	N/A	60%	75%	N/A
	Actual % vs Goal %	Actual	Actual %	Goal %	State Avg	Actual vs Goal
Follow-up within 30 Days of Discharge		N/A	N/A	90%	81%	N/A
Recovery						
National Recovery Measures (NOMS)	Actual % vs Goal %	Actual	Actual %	Goal %	State Avg	Actual vs Goal
Social Support		4	100%	60%	86%	40%
Stable Living Situation		4	100%	95%	96%	5%
		0	0%	25%	13%	-25%

Bed Utilization

		12 Months Trend	Beds	Avg LOS	Turnover	Actual %	Goal %	State Avg	Actual vs Goal
\checkmark	Avg Utilization Rate		4	4,516 days	0.5	100%	90%	94%	10%
	— < 9	90% 90-110%		>110%					

Data Submitted to DMHAS by Month

		Jul	Aug	Sep	Oct	Nov	Dec	% Months Submitted
Admission	S							0%
Discharge	S							0%

	▲ > 1	L0% Over	r	▼ < 10%	Undei	r	
Act	ual	Goal	\checkmark	Goal Met		Below Goal	

* State Avg based on 80 Active Supervised Apartments Programs

Social Innovation Funded

Hands on Hartford

Mental Health - Case Management - Supportive Housing - Scattered Site

Connecticut Dept of Mental Health and Addiction Services

Reporting Period: July 2021 - December 2021 (Data as of Apr 18, 2022)

Program Quality Dashboard

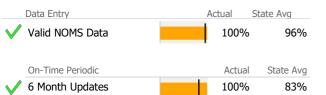
Program Activity

Measure	Actual	1 Yr Ago	Variance %
Unique Clients	11	11	0%
Admits	-	-	
Discharges	-	-	
Service Hours	76	115	-34%

Recovery

	National Recovery Measures (NOMS)	Actual % vs Goal %	Actual	Actual %	Goal %	State Avg	Actual vs Goal
	Stable Living Situation		9	82%	85%	88%	-3%
	Service Utilization						
		Actual % vs Goal %	Actual	Actual %	Goal %	State Avg	Actual vs Goal
\checkmark	Clients Receiving Services		11	100%	90%	96%	10%

Data Submission Quality



Data Submitted to DMHAS by Month

	Jul	Aug	Sep	Oct	Nov	Dec	% Months Submitted
Admissions							0%
Discharges							0%
Services							100%

	^ >	10% Ove	er	▼ < 10	0% Unde	er	
Act	tual	Goal	\checkmark	Goal Met		Below Goa	al

* State Avg based on 109 Active Supportive Housing – Scattered Site Programs

Variances in data may be indicative of operational adjustments related to the pandemic.