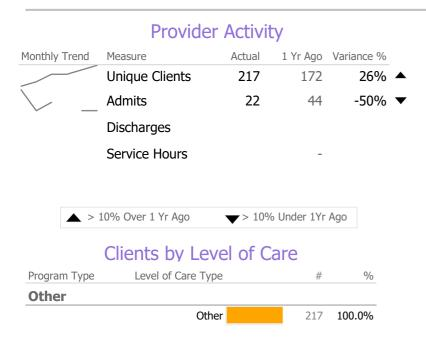
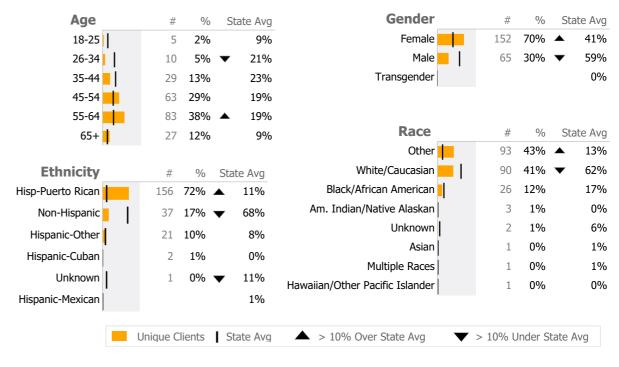
Reporting Period: July 2021 - December 2021 (Data as of Apr 18, 2022)





## **Client Demographics**



#### **Integrated Primary & BH Care - PIC**

Charter Oak Health Center

Other - Other - Integrated Primary Care

Connecticut Dept of Mental Health and Addiction Services Program Quality Dashboard

Reporting Period: July 2021 - December 2021 (Data as of Apr 18, 2022)

#### **Program Activity**

Measure	Actual	1 Yr Ago	Variance %	
Unique Clients	217	172	26%	•
Admits	22	44	-50%	•
Discharges	-	-		
Service Hours	_	_		

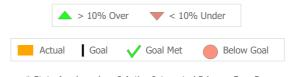
### **Data Submission Quality**

Data Entry	Actual	State Avg
Data Liitiy	Actual	State Avy

Co-occurring		Actual	State Avg
MH Screen Complete		23%	73%
SA Screen Complete	<u> </u>	27%	83%
Diagnosis		Actual	State Avg
Valid Axis I Diagnosis		100%	94%

# Data Submitted to DMHAS by Month

		Jul	Aug	Sep	Oct	Nov	Dec	% Months Submitted
Admission	S							83%
Discharges	5							0%
Services								0%
		1 or mo	re Recor	ds Subn	nitted to	DMHAS		



<sup>\*</sup> State Avg based on 6 Active Integrated Primary Care Programs