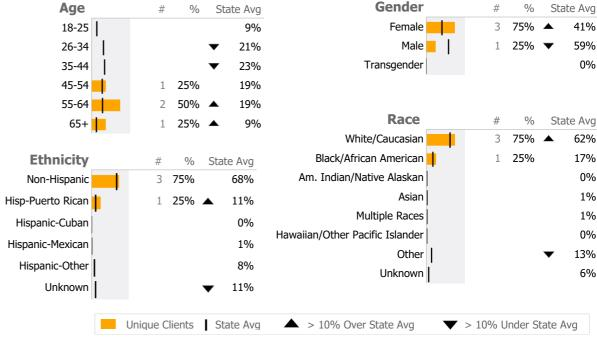
Reporting Period: July 2021 - December 2021 (Data as of Apr 18, 2022)

Provider Activity Monthly Trend Measure Actual 1 Yr Ago Variance % **Unique Clients** 4 5 **-20%** ▼ Admits **-100%** ▼ Discharges 1 12% 🔺 Service Hours 45 40 ▲ > 10% Over 1 Yr Ago > 10% Under 1Yr Ago Clients by Level of Care Program Type Level of Care Type % **Mental Health** Case Management 4 100.0%



Client Demographics % State Avg G



Next Steps Supportive Housing - Pilots

Beth El Center Inc.

Mental Health - Case Management - Supportive Housing - Development

Connecticut Dept of Mental Health and Addiction Services Program Quality Dashboard

Reporting Period: July 2021 - December 2021 (Data as of Apr 18, 2022)

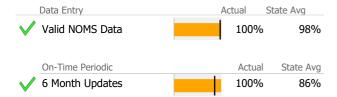
Program Activity

Measure	Actual	1 Yr Ago	Variance %	
Unique Clients	4	5	-20%	•
Admits	-	-		
Discharges	-	1	-100%	•
Service Hours	45	40	12%	•

Recovery

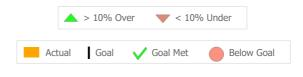
	National Recovery Measures (NOMS)	Actual % vs Goal %	Actual	Actual %	Goal %	State Avg	Actual vs Goal
V	Stable Living Situation		4	100%	85%	94%	15%
	Service Utilization						
		Actual % vs Goal %	Actual	Actual %	Goal %	State Avg	Actual vs Goal
V	Clients Receiving Services		4	100%	90%	95%	10%

Data Submission Quality



Data Submitted to DMHAS by Month





* State Avg based on 65 Active Supportive Housing – Development Programs