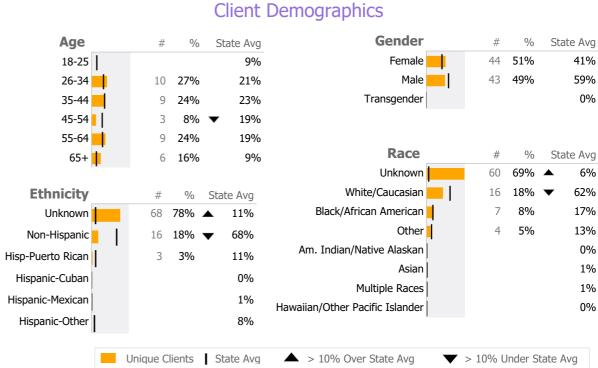
Reporting Period: July 2021 - December 2021 (Data as of Apr 18, 2022)

Provider Activity 1 Yr Ago Variance % Monthly Trend Measure Actual Age **Unique Clients** 87 74 18% 🔺 18-25 **|** Admits 27 2600% 26-34 Discharges 19 5 280% 35-44 45-54 Service Hours 24% 🔺 621 500 55-64 65+ ▲ > 10% Over 1 Yr Ago > 10% Under 1Yr Ago **Ethnicity** Unknown Clients by Level of Care Non-Hispanic Program Type Level of Care Type % Hisp-Puerto Rican **Mental Health** Hispanic-Cuban Recovery Support 87 100.0% Hispanic-Mexican



Survey Data Not Available

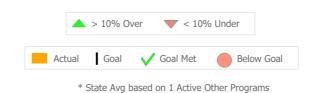
Connecticut Dept of Mental Health and Addiction Services Program Quality Dashboard

Reporting Period: July 2021 - December 2021 (Data as of Apr 18, 2022)

Program Activity

Measure	Actual	1 Yr Ago	Variance %	
Unique Clients	6	8	-25%	•
Admits	-	-		
Discharges	3	2	50%	•
Service Hours	13	10	34%	•



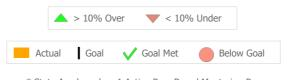


Program Activity

Measure	Actual	1 Yr Ago	Variance %	
Unique Clients	81	66	23%	•
Admits	27	1	2600%	•
Discharges	16	3	433%	•
Service Hours	608	491	24%	•

Data Submitted to DMHAS by Month

	Jul	Aug	Sep	Oct	Nov	Dec	% Months Submitted
Admissions							100%
Discharges							83%
Services							100%
	1 or mo	re Record	ls Subn	nitted to	DMHAS		



^{*} State Avg based on 1 Active Peer Based Mentoring Programs