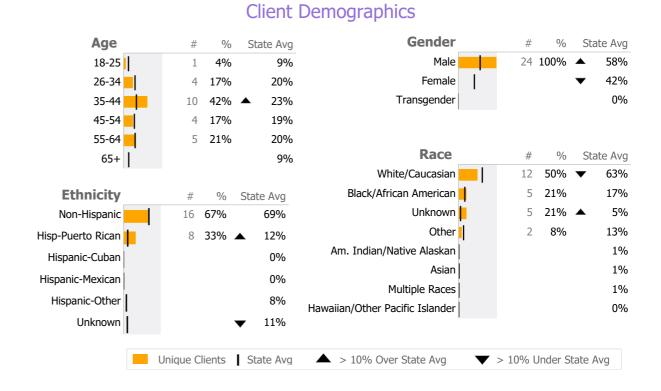
Reporting Period: July 2021 - September 2021 (Data as of Feb 01, 2022)

Provider Activity 1 Yr Ago Variance % Monthly Trend Measure Actual **Unique Clients** 24 24 0% Admits 14 15 -7% Discharges 14 14 0% Service Hours **Bed Days** 1,101 1,020 8% ▼ > 10% Under 1Yr Ago ▲ > 10% Over 1 Yr Ago Clients by Level of Care Program Type Level of Care Type % Addiction **Residential Services** 24 100.0%



Survey Data Not Available

Men Home Htfd LTT 750225

Youth Challenge of CT Inc

Addiction - Residential Services - Intermediate/Long Term Res.Tx 3.5

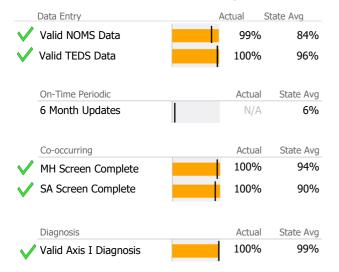
Connecticut Dept of Mental Health and Addiction Services Program Quality Dashboard

Reporting Period: July 2021 - September 2021 (Data as of Feb 01, 2022)

Program Activity

Measure	Actual	1 Yr Ago	Variance %	
Unique Clients	24	24	0%	
Admits	14	15	-7%	
Discharges	14	14	0%	
Bed Days	1,101	1,020	8%	

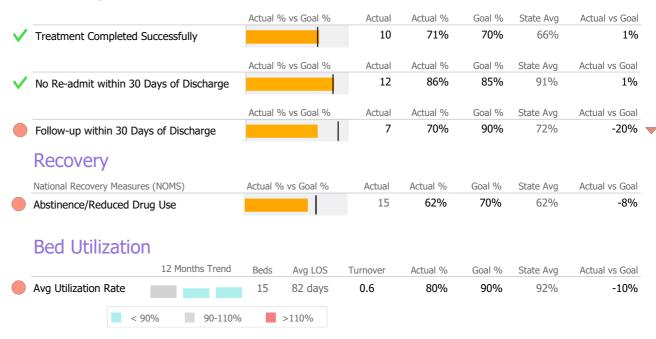
Data Submission Quality

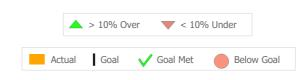


Data Submitted to DMHAS by Month

		Jul	Aug	Sep	% Months Submitted	
Admissions	5				100%	
Discharges	6				100%	
	1 or more Records Submitted to DMHAS					

Discharge Outcomes





^{*} State Avg based on 25 Active Intermediate/Long Term Res.Tx 3.5 Programs