Goal %

80%

80%

80%

80%

80%

80%

80%

80%

115

83

24 12%

9

4

3

Asian

Multiple Races

Hawaiian/Other Pacific Islander

▲ > 10% Over State Avg

58%

42%

%

42%

5%

2%

2%

1%

1%

▼ > 10% Under State Avg

72 37%

Under Goal

State Ava

92%

91%

92%

93%

91%

88%

83%

79%

State Avg

State Avg

63%

17%

13%

5%

1%

1%

1%

0%

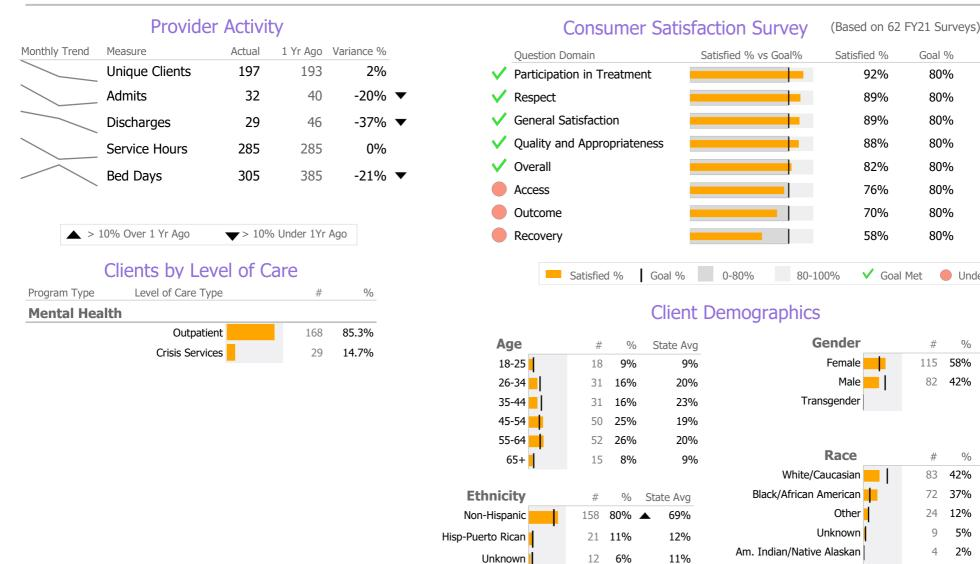
42%

58%

0%

New Haven, CT

Reporting Period: July 2021 - September 2021 (Data as of Feb 01, 2022)



Hispanic-Other

Hispanic-Cuban

Hispanic-Mexican

2%

1%

1%

Unique Clients | State Avg

8%

0%

0%

### **Respite Bed Program**

Yale-New Haven Hospital

Mental Health - Crisis Services - Respite Bed

## Connecticut Dept of Mental Health and Addiction Services Program Quality Dashboard

Reporting Period: July 2021 - September 2021 (Data as of Feb 01, 2022)

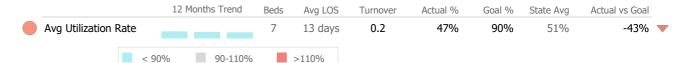
### **Program Activity**

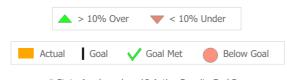
Measure	Actual	1 Yr Ago	Variance %
Unique Clients	29	38	<b>-24%</b> ▼
Admits	27	36	-25% 🔻
Discharges	24	37	-35% ▼
Bed Days	305	385	-21% <b>▼</b>

# **Discharge Outcomes**



### **Bed Utilization**





<sup>\*</sup> State Avg based on 10 Active Respite Bed Programs

### Data Submitted to DMHAS by Month

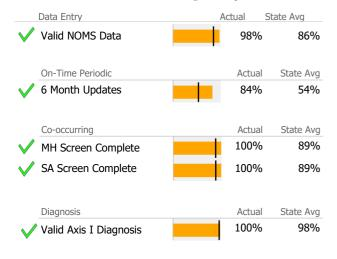
	Jul	Aug	Sep	% Months Submitted
Admissions				100%
Discharges				100%
	1 or more Records Submitted to DMHAS			

Reporting Period: July 2021 - September 2021 (Data as of Feb 01, 2022)

# **Program Activity**

Measure	Actual	1 Yr Ago	Variance %	
Unique Clients	168	155	8%	
Admits	5	4	25%	•
Discharges	5	9	-44%	•
Service Hours	285	285	0%	

# **Data Submission Quality**

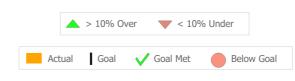


## Data Submitted to DMHAS by Month

	Jul	Aug	Sep	% Months Submitted	
Admissions				100%	
Discharges				67%	
Services				67%	
	1 or more Records Submitted to DMHAS				

### Discharge Outcomes





<sup>\*</sup> State Avg based on 74 Active Standard Outpatient Programs