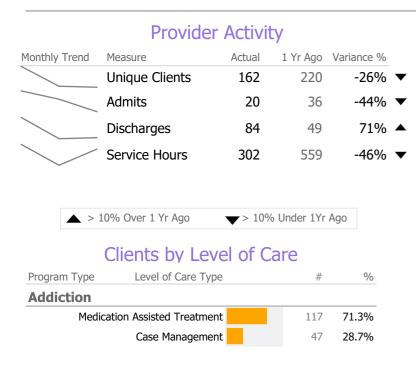
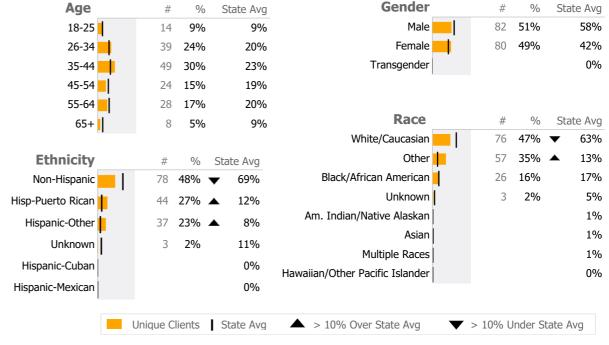
Connecticut Dept of Mental Health and Addiction Services
Provider Quality Dashboard

Reporting Period: July 2021 - September 2021 (Data as of Feb 01, 2022)





Client Demographics



MAT - Naltrexone - Hartford

The Village for Families and Children Inc.

Addiction - Medication Assisted Treatment - Naltrexone

Connecticut Dept of Mental Health and Addiction Services Program Quality Dashboard

Reporting Period: July 2021 - September 2021 (Data as of Feb 01, 2022)

Program Activity

Measure	Actual	1 Yr Ago	Variance %	
Unique Clients	18	12	50%	•
Admits	4	1	300%	•
Discharges	7	3	133%	•

Data Submission Quality

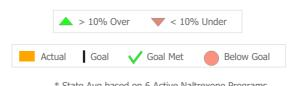
Data Entry	Actual	State Avg
Valid NOMS Data	89%	93%
✓ Valid TEDS Data	100%	100%
On-Time Periodic	Actua	l State Avg
6 Month Updates	0%	10%
Co-occurring	Actua	I State Avg
MH Screen Complete	50%	77%
✓ SA Screen Complete	100%	92%
Diagnosis	Actua	I State Avg
✓ Valid Axis I Diagnosis	100%	100%

Data Submitted to DMHAS by Month

		Jul	Aug	Sep	% Months Submitted	
Admissions	6				67%	
Discharges	;				33%	
	1 or more Records Submitted to DMHAS					

Discharge Outcomes

		Actual % vs Goal %	Actual	Actual %	Goal %	State Avg	Actual vs Goal	
V	Treatment Completed Successfully		4	57%	50%	62%	7%	
	Recovery							
	National Recovery Measures (NOMS)	Actual % vs Goal %	Actual	Actual %	Goal %	State Avg	Actual vs Goal	
V	Abstinence/Reduced Drug Use		12	67%	55%	69%	12%	_
	Not Arrested		13	72%	75%	85%	-3%	
	Employed		7	39%	50%	46%	-11%	
	Self Help	·	7	39%	60%	40%	-21%	
	Stable Living Situation		13	72%	95%	83%	-23%	



^{*} State Avg based on 6 Active Naltrexone Programs

Addiction - Medication Assisted Treatment - Buprenorphine Maintenance

Reporting Period: July 2021 - September 2021 (Data as of Feb 01, 2022)

Program Activity

Measure	Actual	1 Yr Ago	Variance %	
Unique Clients	101	88	15%	•
Admits	9	5	80%	•
Discharges	63	3	2000%	•
Service Hours	98	123	-20%	•

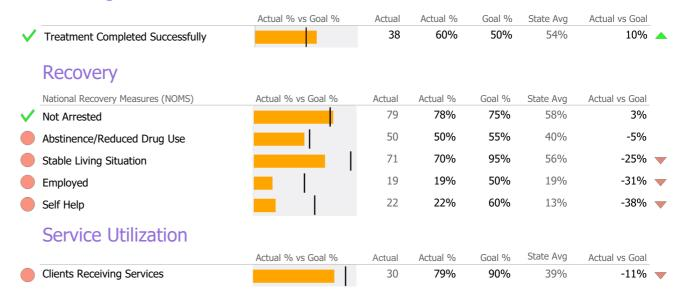
Data Submission Quality

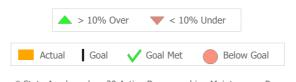
Data Entry	Actual	State Avg
✓ Valid NOMS Data	95%	92%
✓ Valid TEDS Data	99%	94%
On-Time Periodic	Actua	l State Avg
6 Month Updates	7%	23%
Co-occurring	Actua	I State Avg
MH Screen Complete	67%	76%
SA Screen Complete	78%	92%
Diagnosis	Actua	State Avg
✓ Valid Axis I Diagnosis	100%	100%

Data Submitted to DMHAS by Month

Data	Jul	Jul	Aug	Sep	% Months Submitted		
Admissions					100%		
Discharges					100%		
Services					67%		
1 or more Records Submitted to DMHAS							

Discharge Outcomes





^{*} State Avg based on 20 Active Buprenorphine Maintenance Programs

Women's REACH Program

The Village for Families and Children Inc.

Addiction - Case Management - Outreach & Engagement

Connecticut Dept of Mental Health and Addiction Services Program Quality Dashboard

Reporting Period: July 2021 - September 2021 (Data as of Feb 01, 2022)

Program Activity

Measure	Actual	1 Yr Ago	Variance %	
Unique Clients	47	125	-62% ▼	
Admits	7	30	-77% ▼	
Discharges	14	43	-67% ▼	
Service Hours	203	436	-53% ▼	

Service Engagement



Data Submitted to DMHAS by Month

	Jul Aug	Sep % Months Submitted	·			
Admissions		67%				
Discharges		100%				
Services		100%				
1 or more Records Submitted to DMHAS						



^{*} State Avg based on 22 Active Outreach & Engagement Programs