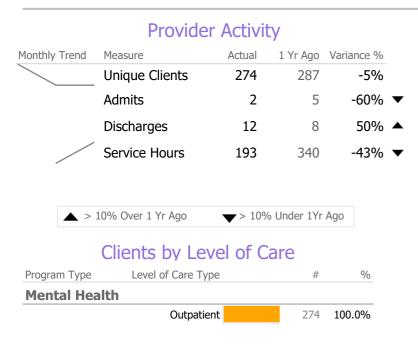
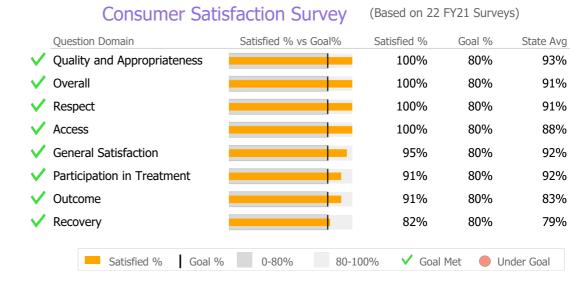

Reporting Period: July 2021 - September 2021 (Data as of Feb 01, 2022)





Client Demographics



23 Poplar St. OP Clin 515-210

New Milford Hospital

Mental Health - Outpatient - Standard Outpatient

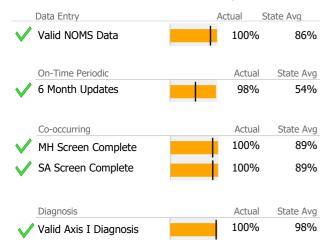
Connecticut Dept of Mental Health and Addiction Services Program Quality Dashboard

Reporting Period: July 2021 - September 2021 (Data as of Feb 01, 2022)

Program Activity

Measure	Actual	1 Yr Ago	Variance %	
Unique Clients	274	287	-5%	
Admits	2	5	-60%	•
Discharges	12	8	50%	•
Service Hours	193	340	-43%	•

Data Submission Quality



Data Submitted to DMHAS by Month

		Jul	Aug	Sep	% Months Submitted	
Admission	S				33%	
Discharges	5				33%	
Services					67%	
	1 or more Records Submitted to DMHAS					

Discharge Outcomes



