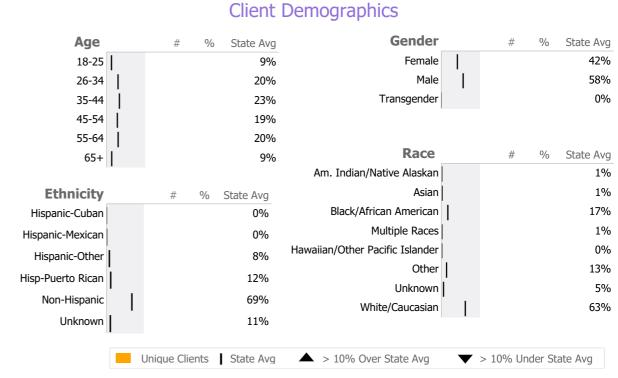
Mansfield Center, CT

Reporting Period: July 2021 - September 2021 (Data as of Feb 01, 2022)

	Provider	Activit	.У	
Monthly Trend	Measure	Actual	1 Yr Ago	Variance %
	Unique Clients		3	-100%
	Admits		2	-100%
	Discharges		2	-100%
	Service Hours		-	
	100/ 0 1 \/ 4	. 100/	. I I 4 V	A
<b>A</b> >	10% Over 1 Yr Ago	> 10%	Under 1Yr	Ago
	Clients by Lev	el of C	are	
Program Type	Level of Care Type	2	#	%



#### Survey Data Not Available

#### 189 Storrs Rd. AIP 849-110

Natchaug Hospital

Mental Health - Inpatient Services - Acute Psychiatric

#### Connecticut Dept of Mental Health and Addiction Services Program Quality Dashboard

Reporting Period: July 2021 - September 2021 (Data as of Feb 01, 2022)

#### **Program Activity**

Measure	Actual	1 Yr Ago	Variance %	
Unique Clients	0	2		$\blacksquare$
Admits	-	1	-100%	•
Discharges	-	2	-100%	•

## **Discharge Outcomes**

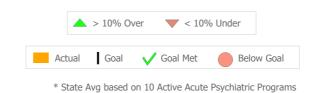
	Actual % vs Goal %	Actual	Actual %	Goal %	State Avg	Actual vs Goal
Treatment Completed Successfully		N/A	N/A	95%	77%	N/A
	Actual % vs Goal %	Actual	Actual %	Goal %	State Avg	Actual vs Goal
No Re-admit within 30 Days of Discharge		N/A	N/A	85%	88%	N/A
	Actual % vs Goal %	Actual	Actual %	Goal %	State Avg	Actual vs Goal
Follow-up within 30 Days of Discharge		N/A	N/A	90%	73%	N/A

#### **Bed Utilization**

	12 Months Trend	Beds	Avg LOS	Turnover	Actual %	Goal %	State Avg	Actual vs Goal
Avg Utilization Rate		2	N/A	N/A	0%	90%	88%	-90%

### Data Submitted to DMHAS by Month

	Jul Aug	Sep % Months Submitted				
Admissions		0%				
Discharges		0%				
1 or more Records Submitted to DMHAS						



## **Program Activity**

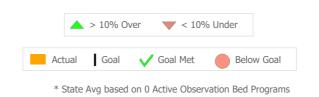
Measure	Actual	1 Yr Ago	Variance %
Unique Clients	0		
Admits	-	-	
Discharges	_	_	

#### **Data Submission Quality**

Data Entry	Actual S	State Avg
Valid NOMS Data	N/A	NaN
Valid TEDS Data	N/A	N/A
On-Time Periodic	Actual	State Avg
6 Month Updates	N/A	N/A
		G: A
Co-occurring	Actual	State Avg
MH Screen Complete	N/A	N/A
SA Screen Complete	N/A	N/A

## Data Submitted to DMHAS by Month

	Jul	Aug	Sep	% Months Submitted
Admissions				0%
Discharges				0%
	1 or mo	re Recor	ds Subr	nitted to DMHAS



#### **Intermediate Care Contract**

Natchaug Hospital

Mental Health - Inpatient Services - Acute Pyschiatric - Intermediate

# Connecticut Dept of Mental Health and Addiction Services Program Quality Dashboard

Reporting Period: July 2021 - September 2021 (Data as of Feb 01, 2022)

#### **Program Activity**

Measure	Actual	1 Yr Ago	Variance %	
Unique Clients	0	1		•
Admits	-	1	-100%	•
Discharges	_	_		

## **Data Submission Quality**

Data Entry	Actual S	State Avg
Valid NOMS Data	N/A	NaN
On-Time Periodic	Actual	State Avg
6 Month Updates	N/A	N/A
Co-occurring	Actual	State Avg
MH Screen Complete	N/A	0%
SA Screen Complete	N/A	0%

#### **Discharge Outcomes**

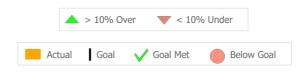
	Actual % vs Goal %	Actual	Actual %	Goal %	State Avg	Actual vs Goal
Treatment Completed Successfully		N/A	N/A	95%	100%	N/A
	Actual % vs Goal %	Actual	Actual %	Goal %	State Avg	Actual vs Goal
No Re-admit within 30 Days of Discharge		N/A	N/A	85%	100%	N/A
	Actual % vs Goal %	Actual	Actual %	Goal %	State Avg	Actual vs Goal
Follow-up within 30 Days of Discharge		N/A	N/A	90%	70%	N/A

#### **Bed Utilization**

	12 Months Trend	Beds	Avg LOS	Turnover	Actual %	Goal %	State Avg	Actual vs Goal
Avg Utilization Rate		3	N/A	N/A	0%	90%	36%	-90%

## Data Submitted to DMHAS by Month Jul Aug Sep Month Months Submitted





<sup>\*</sup> State Avg based on 2 Active Acute Pyschiatric - Intermediate Programs