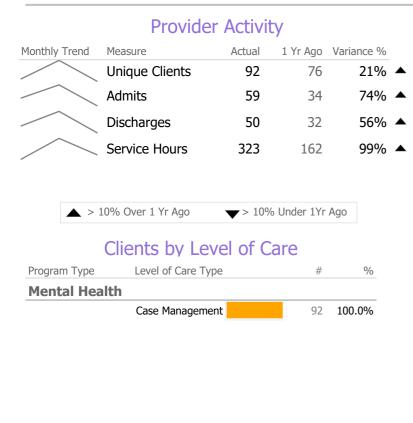
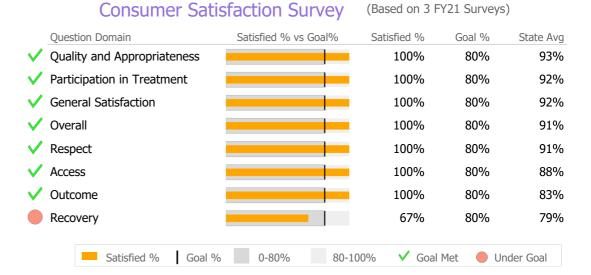
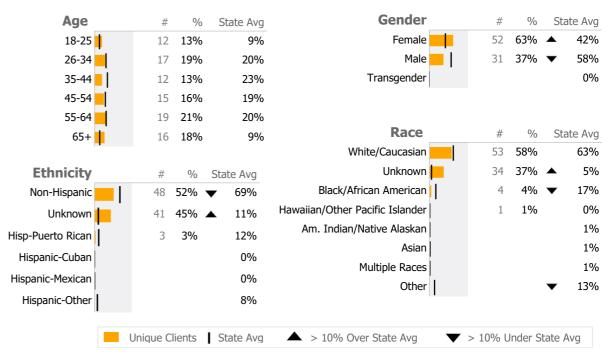
#### **Middlesex Hospital Mental Health Clinic** Middletown, CT

Reporting Period: July 2021 - September 2021 (Data as of Feb 01, 2022)





### **Client Demographics**



Variances in data may be indicative of operational adjustments related to the pandemic.


#### **Case Management Program**

Middlesex Hospital Mental Health Clinic Mental Health - Case Management - Standard Case Management

# Program Activity

Measure	Actual	1 Yr Ago	Variance %	
Unique Clients	92	76	21%	
Admits	59	34	74%	
Discharges	50	32	56%	
Service Hours	323	162	99%	

# Data Submission Quality



## Discharge Outcomes

		Actual % vs Goal %	Actual	Actual %	Goal %	State Avg	Actual vs Goal	
$\checkmark$	Treatment Completed Successfully		36	72%	50%	55%	22%	
	_							
	Recovery							
	National Recovery Measures (NOMS)	Actual % vs Goal %	Actual	Actual %	Goal %	State Avg	Actual vs Goal	
$\checkmark$	Social Support		80	82%	60%	66%	22%	
$\checkmark$	Stable Living Situation		81	83%	80%	69%	3%	
	Employed		19	19%	20%	13%	-1%	
	Service Utilization							
		Actual % vs Goal %	Actual	Actual %	Goal %	State Avg	Actual vs Goal	
$\checkmark$	Clients Receiving Services		47	94%	90%	76%	4%	

### Data Submitted to DMHAS by Month

	Jul	Aug	Sep	% Months Submitted		
Admissions				100%		
Discharges				100%		
Services				100%		
	1 or more Records Submitted to DMHAS					

		> 10% Ove	er	▼ < 10%	Unde	r	
Act	ual	Goal	$\checkmark$	Goal Met		Below	Goal

\* State Avg based on 29 Active Standard Case Management Programs