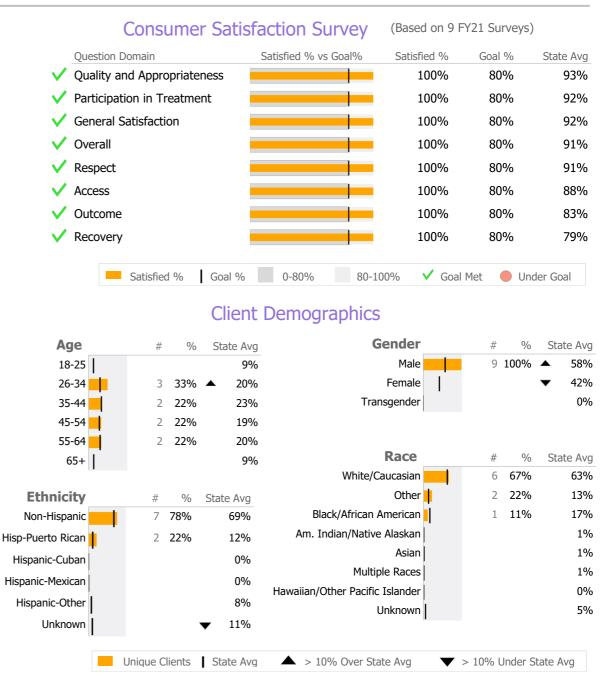
Reporting Period: July 2021 - September 2021 (Data as of Feb 01, 2022)





#### Martin House - Recovery for Life - 255

Martin House

Mental Health - Residential Services - Supervised Apartments

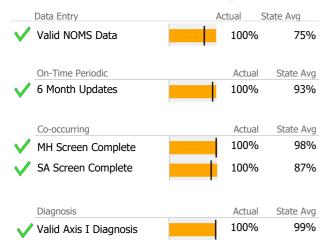
Connecticut Dept of Mental Health and Addiction Services Program Quality Dashboard

Reporting Period: July 2021 - September 2021 (Data as of Feb 01, 2022)

## **Program Activity**

Measure	Actual	1 Yr Ago	Variance %	
Unique Clients	9	10	-10%	
Admits	-	1	-100%	•
Discharges	-	1	-100%	•
Bed Davs	828	828	0%	

# **Data Submission Quality**

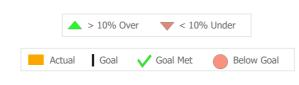


### Data Submitted to DMHAS by Month

	Jul	Aug	Sep	% Months Submitted
Admissions				0%
Discharges				0%
	1 or mo	mitted to DMHAS		

## **Discharge Outcomes**

		Actual % vs Goal %	Actual	Actual %	Goal %	State Avg	Actual vs Goal
	Treatment Completed Successfully		N/A	N/A	60%	66%	N/A
		Actual % vs Goal %	Actual	Actual %	Goal %	State Avg	Actual vs Goal
	Follow-up within 30 Days of Discharge		N/A	N/A	90%	82%	N/A
	Recovery						
	National Recovery Measures (NOMS)	Actual % vs Goal %	Actual	Actual %	Goal %	State Avg	Actual vs Goal
<b>V</b>	Social Support		9	100%	60%	84%	40% 🗸
<b>V</b>	Stable Living Situation	·	9	100%	95%	96%	5%
	Employed		0	0%	25%	11%	-25%
	Bed Utilization						
	12 Months Trend	Beds Avg LOS	Turnover	Actual %	Goal %	State Avg	Actual vs Goal
<b>\</b>	Avg Utilization Rate	9 1,202 days	1.0	100%	90%	94%	10%
	< 90% 90-110%	>110%					



<sup>\*</sup> State Avg based on 80 Active Supervised Apartments Programs