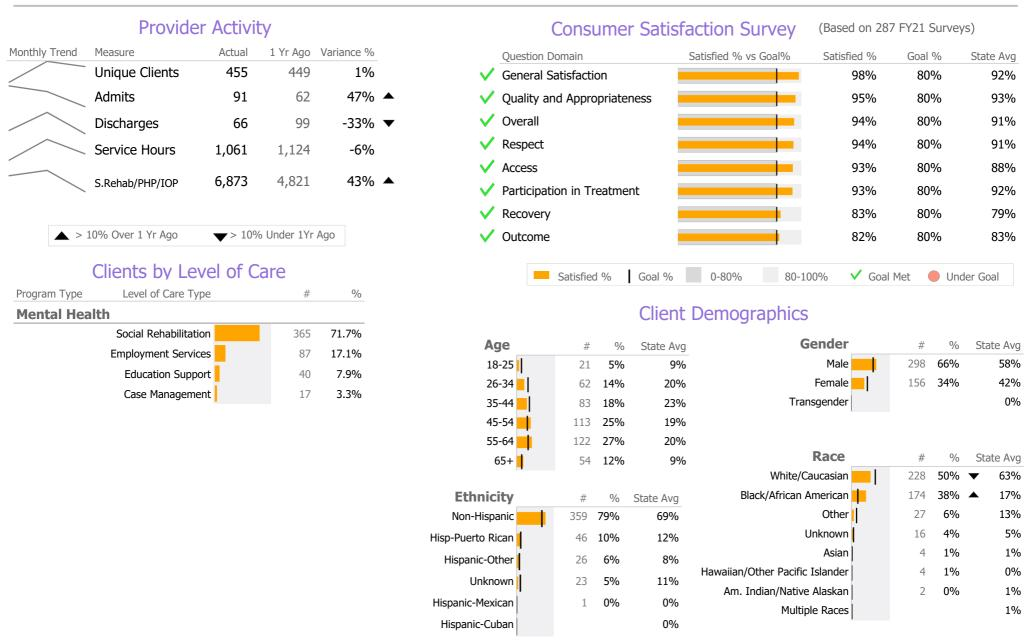
Reporting Period: July 2021 - September 2021 (Data as of Feb 01, 2022)

▲ > 10% Over State Avg

▼ > 10% Under State Avg



Unique Clients State Avg

#### **Fellowship Inn Homeless Voc Srvs 907271**

Fellowship Place Inc.

Mental Health - Employment Services - Employment Services

Connecticut Dept of Mental Health and Addiction Services Program Quality Dashboard

Reporting Period: July 2021 - September 2021 (Data as of Feb 01, 2022)

# **Program Activity**

Measure	Actual	1 Yr Ago	Variance %	
Unique Clients	15	13	15%	•
Admits	6	3	100%	•
Discharges	5	3	67%	•
Service Hours	99	110	-10%	

# Recovery

	National Recovery Measures (NOMS)	Actual % vs Goal %	Actual	Actual %	Goal %	State Avg	Actual vs Goal
	Employed		4	27%	35%	47%	-8%
	Service Utilization						
		Actual % vs Goal %	Actual	Actual %	Goal %	State Avg	Actual vs Goal
1	Clients Receiving Services		11	100%	90%	91%	10%

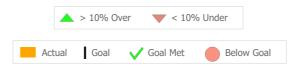
# **Data Submission Quality**

Data Entry	Actual	State Avg
✓ Valid NOMS Data	100%	90%
On-Time Periodic	Actua	I State Avg
√ 6 Month Updates	100%	95%

#### Data Submission Quality

_					
Data	Submitted	to	DMHAS	by	Month

		Jul	Aug	Sep	% Months Submitted			
Admissions	6				100%			
Discharges	;				67%			
Services					100%			
		1 or more Records Submitted to DMHAS						



<sup>\*</sup> State Avg based on 39 Active Employment Services Programs

#### Fellowship Inn Soc.Rehab907282

Fellowship Place Inc.

Mental Health - Social Rehabilitation - Social Rehabilitation

# Connecticut Dept of Mental Health and Addiction Services Program Quality Dashboard

Reporting Period: July 2021 - September 2021 (Data as of Feb 01, 2022)

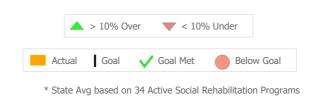
# **Program Activity**

Measure	Actual	1 Yr Ago	Variance %	
Unique Clients	109	66	65%	•
Admits	41	18	128%	•
Discharges	8	28	-71%	•
Service Hours	-	-		
Social Rehab/PHP/IOP Days	1,639	865	89%	•

# Service Utilization



	Jul Aug	Sep % Months Submitted					
Admissions		100%					
Discharges		100%					
Services		100%					
1 or more Records Submitted to DMHAS							



#### **Next Step, Supp Housing 907-551**

Fellowship Place Inc.

Mental Health - Case Management - Supportive Housing - Scattered Site

# Connecticut Dept of Mental Health and Addiction Services Program Quality Dashboard

Reporting Period: July 2021 - September 2021 (Data as of Feb 01, 2022)

## **Program Activity**

Measure	Actual	1 Yr Ago	Variance %	
Unique Clients	9	11	-18%	▼
Admits	-	2	-100%	•
Discharges	-	2	-100%	•
Service Hours	154	194	-21%	•

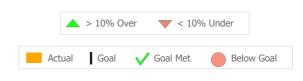
# Recovery

	National Recovery Measures (NOMS)	Actual % vs Goal %	Actual	Actual %	Goal %	State Avg	Actual vs Goal
<b>V</b>	Stable Living Situation		9	100%	85%	88%	15%
	Service Utilization						
		Actual % vs Goal %	Actual	Actual %	Goal %	State Avg	Actual vs Goal
	Clients Receiving Services		9	100%	90%	90%	10%

#### **Data Submission Quality**

Data Entry	Actual	State Avg
✓ Valid NOMS Data	100%	96%
On-Time Periodic	Actua	I State Avg
6 Month Updates	100%	81%

	Jul	Aug	Sep	% Months Submitted
Admissions				0%
Discharges				0%
Services				100%



<sup>\*</sup> State Avg based on 108 Active Supportive Housing – Scattered Site Programs

#### **Next Steps SupportiveHsg907553**

Fellowship Place Inc.

Mental Health - Case Management - Supportive Housing - Development

Connecticut Dept of Mental Health and Addiction Services Program Quality Dashboard

Reporting Period: July 2021 - September 2021 (Data as of Feb 01, 2022)

# **Program Activity**

Measure	Actual	1 Yr Ago	Variance %	
Unique Clients	8	10	-20%	•
Admits	-	2	-100%	•
Discharges	-	2	-100%	•
Service Hours	113	170	-34%	•

# Recovery



#### **Data Submission Quality**

Data Entry	Actual	State Avg
✓ Valid NOMS Data	100%	% 98%
On-Time Periodic	Actu	al State Avg
6 Month Updates	75%	% 87%

	Jul	Aug	Sep	% Months Submitted
Admissions				0%
Discharges				0%
Services				100%
	1 or mo	re Recor	ds Subr	mitted to DMHAS



<sup>\*</sup> State Avg based on 65 Active Supportive Housing - Development Programs

Mental Health - Social Rehabilitation - Social Rehabilitation

Reporting Period: July 2021 - September 2021 (Data as of Feb 01, 2022)

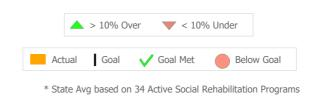
# **Program Activity**

Measure	Actual	1 Yr Ago	Variance %
Unique Clients	261	304	-14% 🔻
Admits	20	18	11% 🔺
Discharges	24	35	-31% 🔻
Service Hours	-	-	
Social Rehab/PHP/IOP Days	5,234	3,956	32% 🛕

# Service Utilization



Data	Jul A	Aug Sep	% Months Submitted	101161		
Admissions			100%			
Discharges			100%			
Services			100%			
1 or more Records Submitted to DMHAS						



Mental Health - Education Support - Education Support

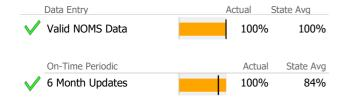
Connecticut Dept of Mental Health and Addiction Services Program Quality Dashboard

Reporting Period: July 2021 - September 2021 (Data as of Feb 01, 2022)

## **Program Activity**

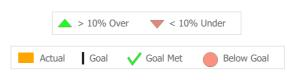
Measure	Actual	1 Yr Ago	Variance %	
Unique Clients	40	43	-7%	
Admits	5	5	0%	
Discharges	11	8	38%	•
Service Hours	230	187	23%	•

# Data Submission Quality



	Jul	Aug	Sep	% Months Submitted
Admissions				100%
Discharges				100%
Services				100%
	1 or n	nore Recor	ds Subr	mitted to DMHAS

	Recovery							
	National Recovery Measures (NOMS)	Actual % vs Goal %	Actual	Actual %	Goal %	State Avg	Actual vs Goal	
<b>V</b>	Enrolled in Educational Program		33	82%	35%	74%	47%	_
	Service Utilization							
		Actual % vs Goal %	Actual	Actual %	Goal %	State Avg	Actual vs Goal	
<b>/</b>	Clients Receiving Services		29	100%	90%	85%	10%	



<sup>\*</sup> State Avg based on 5 Active Education Support Programs

#### **Vocational Services 907-270**

Fellowship Place Inc.

Mental Health - Employment Services - Employment Services

# Connecticut Dept of Mental Health and Addiction Services Program Quality Dashboard

Reporting Period: July 2021 - September 2021 (Data as of Feb 01, 2022)

## **Program Activity**

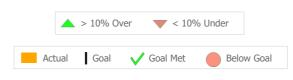
Measure	Actual	1 Yr Ago	Variance %
Unique Clients	73	69	6%
Admits	19	14	36% ▲
Discharges	18	21	-14% 🔻
Service Hours	465	464	0%

#### Recovery National Recovery Measures (NOMS) Actual % vs Goal % Actual % Goal % State Avg Actual vs Goal Actual Employed 60% 35% 47% 25% 🔺 Service Utilization State Avg Actual % vs Goal % Actual Actual % Goal % Actual vs Goal Clients Receiving Services 55 100% 90% 91% 10%

# **Data Submission Quality**

Data Entry	Actual	State Avg
✓ Valid NOMS Data	99%	90%
On-Time Periodic	Actual	State Avg
6 Month Updates	100%	95%

	Jul A	Aug Sep	% Months Submitted	1011611		
Admissions			100%			
Discharges			100%			
Services			100%			
1 or more Records Submitted to DMHAS						



<sup>\*</sup> State Avg based on 39 Active Employment Services Programs