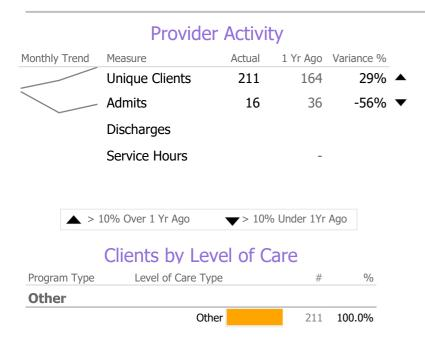
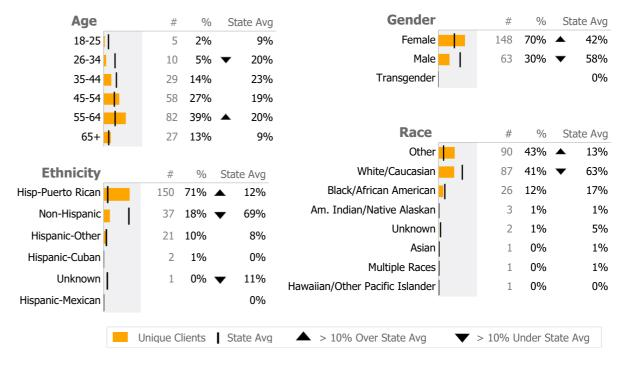
Reporting Period: July 2021 - September 2021 (Data as of Feb 01, 2022)





# **Client Demographics**



#### **Integrated Primary & BH Care - PIC**

Charter Oak Health Center

Other - Other - Integrated Primary Care

Connecticut Dept of Mental Health and Addiction Services Program Quality Dashboard

Reporting Period: July 2021 - September 2021 (Data as of Feb 01, 2022)

## **Program Activity**

Measure	Actual	1 Yr Ago	Variance %	
Unique Clients	211	164	29%	•
Admits	16	36	-56%	•
Discharges	-	-		
Service Hours	_	_		

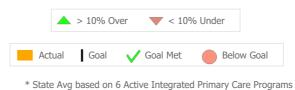
# **Data Submission Quality**

Data Entry	Actual	State Avg
Data Liiti v	Actual	State Avu

Co-occurring		Actual	State Avg
MH Screen Complete		19%	67%
SA Screen Complete	İ	19%	75%
Diagnosis		Actual	State Avg
✓ Valid Axis I Diagnosis		100%	93%

### Data Submitted to DMHAS by Month

		Jul	Aug	Sep	% Months Submitted
Admissions	6				100%
Discharges	;				0%
Services					0%
		1 or more Records Submitted to DMHAS			



State Avg based on a Active Integrated Fillingly Care Frogram