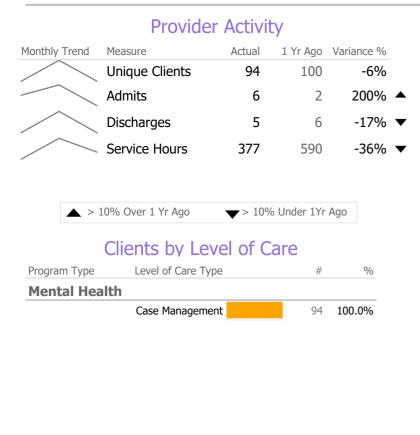
Central CT Coast YMCA

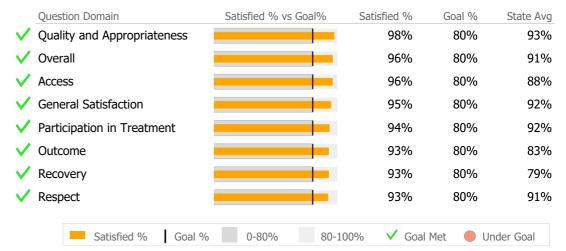
New Haven, CT

Connecticut Dept of Mental Health and Addiction Services Provider Quality Dashboard

Reporting Period: July 2021 - September 2021 (Data as of Feb 01, 2022)



Consumer Satisfaction Survey (Based on 80 FY21 Surveys)



Client Demographics

Age	#	%	State Avg	Gender	#	%	State Avg
18-25	1	1%	9%	Male 🗾	62	66%	58%
26-34	11	12%	20%	Female 📒	32	34%	42%
35-44 📒	15	16%	23%	Transgender			0%
45-54 📕	22	23%	19%				
55-64	32	34%	▲ 20%				
65+ 📕	13	14%	9%	Race	#	%	State Avg
				Black/African American	51	54%	▲ 17%
Ethnicity	#	%	State Avg	White/Caucasian 🦰 📔	37	39%	▼ 63%
Non-Hispanic	65	69%	69%	Other <mark> </mark>	6	6%	13%
Hisp-Puerto Rican	22	23%	▲ 12%	Am. Indian/Native Alaskan			1%
Hispanic-Other	7	7%	8%	Asian			1%
Hispanic-Cuban			0%	Multiple Races			1%
				Hawaiian/Other Pacific Islander			0%
Hispanic-Mexican			0%	Unknown			5%
Unknown			▼ 11%				
			•	• —			
	Unique C	lients	State Avg	ightarrow > 10% Over State Avg $ ightarrow$	> 10% U	Inder St	ate Avg

Crescent Apts. -290

Central CT Coast YMCA Mental Health - Case Management - Supportive Housing – Development Connecticut Dept of Mental Health and Addiction Services

Program Quality Dashboard


Reporting Period: July 2021 - September 2021 (Data as of Feb 01, 2022)

Program Activity

Measure	Actual	1 Yr Ago	Variance %
Unique Clients	20	19	5%
Admits	1	-	
Discharges	2	2	0%
Service Hours	97	238	-59%

	Recovery						
	National Recovery Measures (NOMS)	Actual % vs Goal %	Actual	Actual %	Goal %	State Avg	Actual vs Goal
\checkmark	Stable Living Situation		20	100%	85%	93%	15% 🔺
	Service Utilization						
		Actual % vs Goal %	Actual	Actual %	Goal %	State Avg	Actual vs Goal
\checkmark	Clients Receiving Services		18	100%	90%	91%	10%

Data Submission Quality



Data Submitted to DMHAS by Month

	Jul	Aug	Sep	% Months Submitted
Admissions				33%
Discharges				33%
Services				100%
	1 or mo	re Reco	rds Subr	mitted to DMHAS

	> 10% 0	ver 🔻 < 10	% Under	
Actual	Goal	🗸 Goal Met	Belov	v Goal

* State Avg based on 65 Active Supportive Housing – Development Programs

Fairfield Apts. - 291

Central CT Coast YMCA Mental Health - Case Management - Supportive Housing – Development Connecticut Dept of Mental Health and Addiction Services

Program Quality Dashboard

Reporting Period: July 2021 - September 2021 (Data as of Feb 01, 2022)

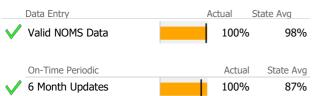
Program Activity

Measure	Actual	1 Yr Ago	Variance %
Unique Clients	18	17	6%
Admits	1	-	
Discharges	1	-	
Service Hours	88	214	-59% 🔻

Recovery

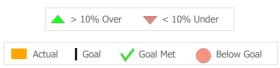
	National Recovery Measures (NOMS)	Actual % vs Goal %	Actual	Actual %	Goal %	State Avg	Actual vs Goal	
\checkmark	Stable Living Situation		18	100%	85%	93%	15%	
	Service Utilization							
		Actual % vs Goal %	Actual	Actual %	Goal %	State Avg	Actual vs Goal	
\checkmark	Clients Receiving Services		17	100%	90%	91%	10%	

Data Submission Quality



Data Submitted to DMHAS by Month

	 Jul	Aug	Sep	% Months Submitted
Admissions				33%
Discharges				33%
Services				100%



* State Avg based on 65 Active Supportive Housing – Development Programs

Franklin Apartments 128292

Central CT Coast YMCA Mental Health - Case Management - Supportive Housing – Development Connecticut Dept of Mental Health and Addiction Services

Program Quality Dashboard

Reporting Period: July 2021 - September 2021 (Data as of Feb 01, 2022)

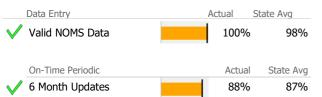
Program Activity

Measure	Actual	1 Yr Ago	Variance %
Unique Clients	23	24	-4%
Admits	1	1	0%
Discharges	1	-	
Service Hours	62	61	1%

Recovery

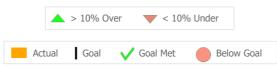
	National Recovery Measures (NOMS)	Actual % vs Goal %	Actual	Actual %	Goal %	State Avg	Actual vs Goal	
\checkmark	Stable Living Situation		23	100%	85%	93%	15%	
	Service Utilization							
		Actual % vs Goal %	Actual	Actual %	Goal %	State Avg	Actual vs Goal	
\checkmark	Clients Receiving Services		20	91%	90%	91%	1%	

Data Submission Quality



Data Submitted to DMHAS by Month

		Jul	Aug	Sep	% Months Submitted
Admission	S				33%
Discharges	5				33%
Services					100%



* State Avg based on 65 Active Supportive Housing – Development Programs

Harrison Apartments

Central CT Coast YMCA Mental Health - Case Management - Supportive Housing – Development Connecticut Dept of Mental Health and Addiction Services

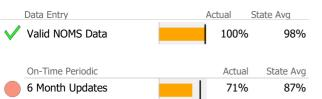
Program Quality Dashboard

Reporting Period: July 2021 - September 2021 (Data as of Feb 01, 2022)

Program Activity

Measure	Actual	1 Yr Ago	Variance %
Unique Clients	28	32	-13% 🔻
Admits	1	1	0%
Discharges	1	1	0%
Service Hours	106	65	63% 🔺

Data Submission Quality



Data Submitted to DMHAS by Month

Admissions		33%
Discharges		33%
Services		100%

Recovery

	National Recovery Measures (NOMS)	Actual % vs Goal %	Actual	Actual %	Goal %	State Avg	Actual vs Goal	
\checkmark	Stable Living Situation		27	96%	85%	93%	11%	
	Service Utilization							
		Actual % vs Goal %	Actual	Actual %	Goal %	State Avg	Actual vs Goal	
\checkmark	Clients Receiving Services		27	100%	90%	91%	10%	

	▲ > 1	0% Over	▼ < 10%	Under
Act	ual	Goal 🗸	🖊 Goal Met	Below Goal

* State Avg based on 65 Active Supportive Housing – Development Programs

ODFC 0285

Central CT Coast YMCA Mental Health - Case Management - Supportive Housing – Scattered Site Connecticut Dept of Mental Health and Addiction Services

Program Quality Dashboard

Reporting Period: July 2021 - September 2021 (Data as of Feb 01, 2022)

Program Activity

Measure	Actual	1 Yr Ago	Variance %
Unique Clients	3		
Admits	2	-	
Discharges	-	-	
Service Hours	11	-	

Recovery

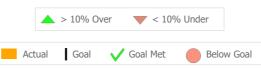
	/							
	National Recovery Measures (NOMS)	Actual % vs Goal %	Actual	Actual %	Goal %	State Avg	Actual vs Goal	
	Stable Living Situation		2	67%	85%	88%	-18%	
	Service Utilization							
		Actual % vs Goal %	Actual	Actual %	Goal %	State Avg	Actual vs Goal	
\checkmark	Clients Receiving Services		3	100%	90%	90%	10%	

Data Submission Quality

Data Entry	Actual S	tate Avg
Valid NOMS Data	100%	96%
On-Time Periodic	Actual	State Avg
6 Month Updates	N/A	81%

Data Submitted to DMHAS by Month

Admissions		67%
Discharges		0%
Services		67%
Services	Deer	nitted to DMHAS



* State Avg based on 108 Active Supportive Housing – Scattered Site Programs

ODFC 0324

Central CT Coast YMCA Mental Health - Case Management - Supportive Housing – Scattered Site Connecticut Dept of Mental Health and Addiction Services

Program Quality Dashboard

Reporting Period: July 2021 - September 2021 (Data as of Feb 01, 2022)

Program Activity

Measure	Actual	1 Yr Ago	Variance %
Unique Clients	0		
Admits	-	-	
Discharges	-	-	
Service Hours	-	-	

Recovery

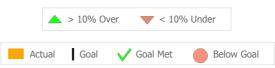
National Recovery Measures (NOMS)	Actual % vs Goal %	Actual	Actual %	Goal %	State Avg	Actual vs Goal	
Stable Living Situation		N/A	N/A	85%	88%	-85%	
Service Utilization							
	Actual % vs Goal %	Actual	Actual %	Goal %	State Avg	Actual vs Goal	
Clients Receiving Services		N/A	N/A	90%	90%	N/A	

Data Submission Quality

Actual State	Avg
N/A	96%
Actual S	tate Avg
N/A	81%
	N/A Actual S

Data Submitted to DMHAS by Month

	Jul	Aug	Sep	% Months Submitted
Admissions				0%
Discharges				0%
	1 or mo	re Recor	rds Subr	nitted to DMHAS



* State Avg based on 108 Active Supportive Housing – Scattered Site Programs

SAMSHA Apartments

Central CT Coast YMCA Mental Health - Case Management - Supportive Housing – Scattered Site Connecticut Dept of Mental Health and Addiction Services

Reporting Period: July 2021 - September 2021 (Data as of Feb 01, 2022)

Program Quality Dashboard

Program Activity

Measure	Actual	1 Yr Ago	Variance %	
Unique Clients	3	8	-63%	▼
Admits	-	-		
Discharges	-	3	-100%	▼
Service Hours	14	12	20%	

Data Submission Quality



Data Submitted to DMHAS by Month

	Jul	Aug	Sep	% Months Submitted
Admissions				0%
Discharges				0%
Services				67%
	1 or mo	re Recor	ds Subr	nitted to DMHAS

Recovery

	National Recovery Measures (NOMS)	Actual % vs Goal %	Actual	Actual %	Goal %	State Avg	Actual vs Goal	
	Stable Living Situation		2	67%	85%	88%	-18% 🔻	
	Service Utilization							
		Actual % vs Goal %	Actual	Actual %	Goal %	State Avg	Actual vs Goal	
\checkmark	Clients Receiving Services		3	100%	90%	90%	10%	

	^ >	10% Ove	er	▼ <	10%	Unde	r	
Act	ual	Goal	\checkmark	Goal Me	et		Belo	w Goal

* State Avg based on 108 Active Supportive Housing – Scattered Site Programs