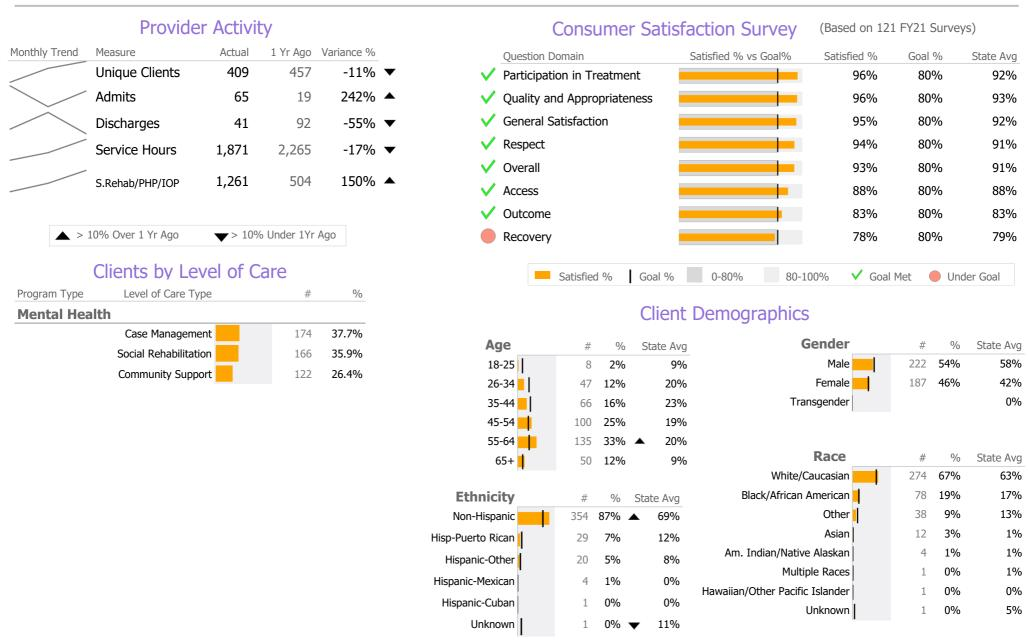
Connecticut Dept of Mental Health and Addiction Services
Provider Quality Dashboard

Reporting Period: July 2021 - September 2021 (Data as of Feb 01, 2022)

▲ > 10% Over State Avg

▼ > 10% Under State Avg



Unique Clients | State Avg

#### **CCR/FUSE**

Catholic Charities of Fairfield County Inc.

Mental Health - Case Management - Supportive Housing - Development

# Connecticut Dept of Mental Health and Addiction Services Program Quality Dashboard

Reporting Period: July 2021 - September 2021 (Data as of Feb 01, 2022)

# **Program Activity**

Measure	Actual	1 Yr Ago	Variance %
Unique Clients	8	8	0%
Admits	-	-	
Discharges	-	-	
Service Hours	14	353	-96% 🔻

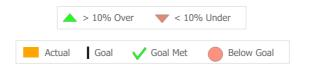
## Recovery

National Recovery Measures (NOMS)	Actual % vs Goal %	Actual	Actual %	Goal %	State Avg	Actual vs Goal
Stable Living Situation		6	75%	85%	93%	-10%
Service Utilization						
	Actual % vs Goal %	Actual	Actual %	Goal %	State Avg	Actual vs Goal
Clients Receiving Services		7	88%	90%	91%	-2%

# **Data Submission Quality**

Data Entry	Actual	State Avg
✓ Valid NOMS Data	100%	98%
On-Time Periodic	Actua	al State Avg
6 Month Updates	100%	6 87%

		Jul	Aug	Sep	% Months Submitted
Admission	S				0%
Discharges	5				0%
Services					67%
		1 or mo	re Recor	ds Subr	nitted to DMHAS



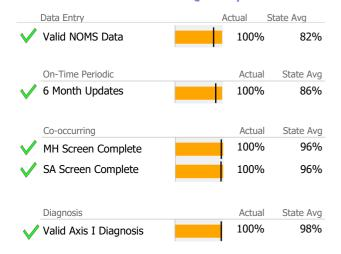
<sup>\*</sup> State Avg based on 65 Active Supportive Housing – Development Programs

Reporting Period: July 2021 - September 2021 (Data as of Feb 01, 2022)

# **Program Activity**

Measure	Actual	1 Yr Ago	Variance %	
Unique Clients	122	129	-5%	
Admits	7	4	75%	•
Discharges	7	9	-22%	•
Service Hours	1,259	774	63%	•

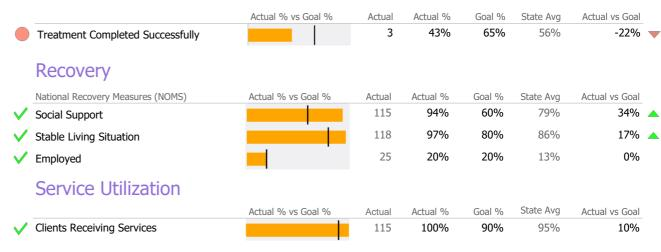
# **Data Submission Quality**

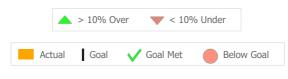


## Data Submitted to DMHAS by Month

	Jul	Aug	Sep	% Months Submitted
Admissions				100%
Discharges				100%
Services				100%
	1 or mo	re Recor	ds Subn	nitted to DMHAS

## Discharge Outcomes





#### **Conger Program Next Step502562**

Catholic Charities of Fairfield County Inc.

Mental Health - Case Management - Supportive Housing - Scattered Site

Connecticut Dept of Mental Health and Addiction Services Program Quality Dashboard

Reporting Period: July 2021 - September 2021 (Data as of Feb 01, 2022)

# **Program Activity**

Measure	Actual	1 Yr Ago	Variance %
Unique Clients	8	9	-11% 🔻
Admits	-	-	
Discharges	-	-	
Service Hours	48	49	-3%

# Recovery

<b>/</b>	Clients Receiving Services		8	100%	90%	90%	10%
		Actual % vs Goal %	Actual	Actual %	Goal %	State Avg	Actual vs Goal
	Service Utilization						
<b>V</b>	Stable Living Situation		7	88%	85%	88%	3%
	National Recovery Measures (NOMS)	Actual % vs Goal %	Actual	Actual %	Goal %	State Avg	Actual vs Goal

## **Data Submission Quality**

Data Entry	Actual	State Avg
✓ Valid NOMS Data	100%	96%
On-Time Periodic	Actua	State Avg
6 Month Updates	100%	81%

	Jul	Aug	Sep	% Months Submitted
Admissions				0%
Discharges				0%
Services				100%
	1 or mo	re Recor	ds Subr	mitted to DMHAS



<sup>\*</sup> State Avg based on 108 Active Supportive Housing – Scattered Site Programs

Connecticut Dept of Mental Health and Addiction Services
Program Quality Dashboard

Reporting Period: July 2021 - September 2021 (Data as of Feb 01, 2022)

Mental Health - Case Management - Supportive Housing - Scattered Site


# **Program Activity**

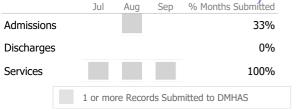
Measure	Actual	1 Yr Ago	Variance %	
Unique Clients	8	10	-20%	•
Admits	1	2	-50%	•
Discharges	-	2	-100%	•
Service Hours	124	69	79%	•

## Recovery



#### **Data Submission Quality**







<sup>\*</sup> State Avg based on 108 Active Supportive Housing – Scattered Site Programs

#### **FUSE 502557**

Catholic Charities of Fairfield County Inc.

Mental Health - Case Management - Supportive Housing - Scattered Site

Connecticut Dept of Mental Health and Addiction Services
Program Quality Dashboard

Reporting Period: July 2021 - September 2021 (Data as of Feb 01, 2022)

# **Program Activity**

Measure	Actual	1 Yr Ago	Variance %	
Unique Clients	35	36	-3%	
Admits	1	3	-67%	•
Discharges	-	1	-100%	•
Service Hours	133	115	16%	•

# Recovery

	National Recovery Measures (NOMS)	Actual % vs Goal %	Actual	Actual %	Goal %	State Avg	Actual vs Goal
<b>/</b>	Stable Living Situation		33	94%	85%	88%	9%
	Service Utilization						
		Actual % vs Goal %	Actual	Actual %	Goal %	State Avg	Actual vs Goal
	Clients Receiving Services		35	100%	90%	90%	10%

## **Data Submission Quality**

Data Entry	Actual State Avg
✓ Valid NOMS Data	100% 96%
On-Time Periodic	Actual State Avg
6 Month Updates	100% 81%

	Jul	Aug	Sep	% Months Submitted		
Admissions				33%		
Discharges				0%		
Services				100%		
	1 or more Records Submitted to DMHAS					



<sup>\*</sup> State Avg based on 108 Active Supportive Housing – Scattered Site Programs

#### Grass Plain St. HOT 502-294

Catholic Charities of Fairfield County Inc.

Mental Health - Case Management - Outreach & Engagement

## Connecticut Dept of Mental Health and Addiction Services Program Quality Dashboard

Reporting Period: July 2021 - September 2021 (Data as of Feb 01, 2022)

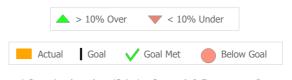
# **Program Activity**

Measure	Actual	1 Yr Ago	Variance %	
Unique Clients	18	21	-14% 🔻	
Admits	9	1	800% 🔺	
Discharges	3	3	0%	
Service Hours	21	76	-72% <b>▼</b>	

## Service Engagement



	Jul	Aug	Sep	% Months Submitted	10110		
Admissions				100%			
Discharges				67%			
Services				100%			
1 or more Records Submitted to DMHAS							



<sup>\*</sup> State Avg based on 43 Active Outreach & Engagement Programs

#### **New Heights Soc Re 502-280**

Catholic Charities of Fairfield County Inc.

Mental Health - Social Rehabilitation - Social Rehabilitation

# Connecticut Dept of Mental Health and Addiction Services Program Quality Dashboard

Reporting Period: July 2021 - September 2021 (Data as of Feb 01, 2022)

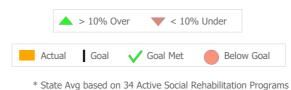
# **Program Activity**

Measure	Actual	1 Yr Ago	Variance %
Unique Clients	166	235	-29% ▼
Admits	22	-	
Discharges	17	42	-60% ▼
Service Hours	27	686	-96% <b>▼</b>
Social Rehab/PHP/IOP Days	1,261	504	150%

## Service Utilization



	Jul Ai	ug Sep	% Months Submitted					
Admissions			100%					
Discharges			67%					
Services			100%					
1 or more Records Submitted to DMHAS								



#### **Next Steps Supportive Hsg, Bridgeport**

Catholic Charities of Fairfield County Inc.

Mental Health - Case Management - Supportive Housing - Development

Connecticut Dept of Mental Health and Addiction Services Program Quality Dashboard

Reporting Period: July 2021 - September 2021 (Data as of Feb 01, 2022)

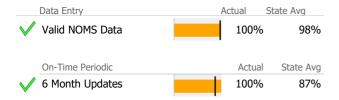
# **Program Activity**

Measure	Actual	1 Yr Ago	Variance %
Unique Clients	15	17	-12% ▼
Admits	5	-	
Discharges	-	2	-100% 🔻
Service Hours	81	75	8%

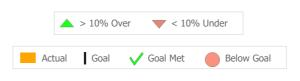
# Recovery



#### **Data Submission Quality**







<sup>\*</sup> State Avg based on 65 Active Supportive Housing - Development Programs

#### **PATH - CM - Outreach and Eng**

Catholic Charities of Fairfield County Inc.

Mental Health - Case Management - Outreach & Engagement

Connecticut Dept of Mental Health and Addiction Services
Program Quality Dashboard

Reporting Period: July 2021 - September 2021 (Data as of Feb 01, 2022)

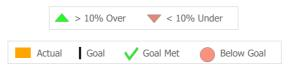
# **Program Activity**

Measure	Actual	1 Yr Ago	Variance %	
Unique Clients	80	62	29%	•
Admits	20	9	122%	•
Discharges	14	33	-58%	•
Service Hours	153	62	146%	•

# Service Engagement



Data	Jul Aug	Sep % Months Submitted	/I ICI I				
Admissions		100%					
Discharges		100%					
Services		100%					
	1 or more Records Submitted to DMHAS						



<sup>\*</sup> State Avg based on 43 Active Outreach & Engagement Programs

#### **PILOTS Scattered Site 502-553**

Catholic Charities of Fairfield County Inc.

Mental Health - Case Management - Supportive Housing - Scattered Site

Connecticut Dept of Mental Health and Addiction Services Program Quality Dashboard

Reporting Period: July 2021 - September 2021 (Data as of Feb 01, 2022)

# **Program Activity**

Measure	Actual	1 Yr Ago	Variance %
Unique Clients	2	2	0%
Admits	-	-	
Discharges	-	-	
Service Hours	11	7	62%

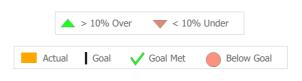
# Recovery

<b>/</b>	Clients Receiving Services		2	100%	90%	90%	10%	
		Actual % vs Goal %	Actual	Actual %	Goal %	State Avg	Actual vs Goal	
	Service Utilization							
<b>/</b>	Stable Living Situation		2	100%	85%	88%	15%	_
	National Recovery Measures (NOMS)	Actual % vs Goal %	Actual	Actual %	Goal %	State Avg	Actual vs Goal	

## **Data Submission Quality**

Data Entry	Actual State Avg
✓ Valid NOMS Data	100% 96%
On-Time Periodic	Actual State Avg
6 Month Updates	100% 81%

	Jul	Aug	Sep	% Months Submitted		
Admissions				0%		
Discharges				0%		
Services				100%		
	1 or more Records Submitted to DMHAS					



<sup>\*</sup> State Avg based on 108 Active Supportive Housing – Scattered Site Programs

Reporting Period: July 2021 - September 2021 (Data as of Feb 01, 2022)

# **Program Activity**

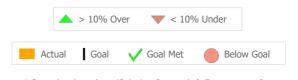
Measure	Actual	1 Yr Ago	Variance %
Unique Clients	0		
Admits	-	-	
Discharges	-	-	
Service Hours	_	_	

# Data Submitted to DMHAS by Month Jul Aug Sep Month Months Submitted

Admissions 0%

Discharges 0%

1 or more Records Submitted to DMHAS



<sup>\*</sup> State Avg based on 43 Active Outreach & Engagement Programs