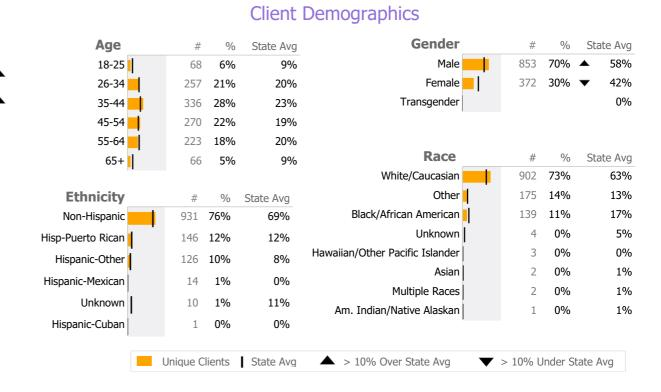
Reporting Period: July 2021 - September 2021 (Data as of Feb 01, 2022)

Provider Activity							
Monthly Trend	Measure	Actual	1 Yr Ago	Variance %			
	Unique Clients	1,228	1,181	4%			
	Admits	1,444	1,018	42%			
	Discharges	1,444	1,133	27%			
	Service Hours	1,604	1,636	-2%			
A > 1	10% Over 1 Yr Ago	> 10%	Under 1Yr	Ago			
Clients by Level of Care							
Program Type Level of Care Type			#	%			
Addiction							
	Recovery Sup	port	1,228	100.0%			



Survey Data Not Available

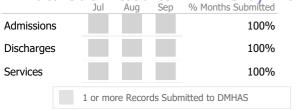
Connecticut Dept of Mental Health and Addiction Services Program Quality Dashboard

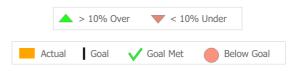
Reporting Period: July 2021 - September 2021 (Data as of Feb 01, 2022)

Program Activity

Measure	Actual	1 Yr Ago	Variance %	
Unique Clients	1,228	1,181	4%	
Admits	1,444	1,018	42%	•
Discharges	1,444	1,133	27%	•
Service Hours	1,604	1,636	-2%	

Data Submitted to DMHAS by Month Submitted West Sep % Months Submitted





^{*} State Avg based on 8 Active Peer Based Mentoring Programs