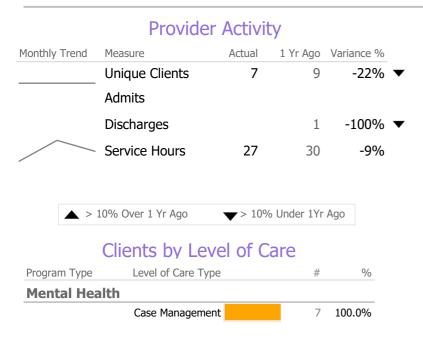
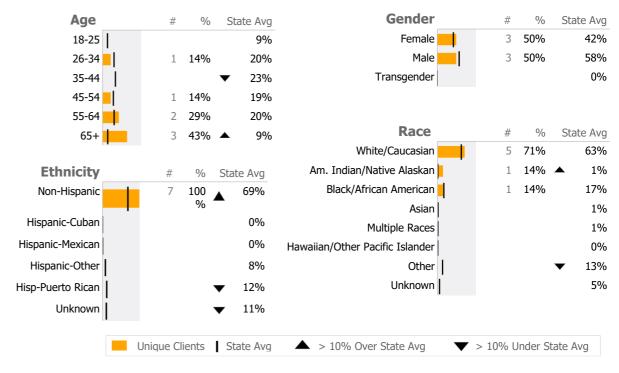
Reporting Period: July 2021 - September 2021 (Data as of Feb 01, 2022)





Client Demographics



BOS 193 Units New London

Alliance For Living

Mental Health - Case Management - Supportive Housing - Scattered Site

Connecticut Dept of Mental Health and Addiction Services Program Quality Dashboard

Reporting Period: July 2021 - September 2021 (Data as of Feb 01, 2022)

Program Activity

Measure	Actual	1 Yr Ago	Variance %	
Unique Clients	7	9	-22%	lacktriangle
Admits	-	-		
Discharges	-	1	-100%	•
Service Hours	27	30	-9%	

Recovery

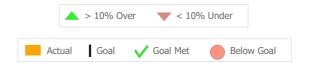
	National Recovery Measures (NOMS)	Actual % vs Goal %	Actual	Actual %	Goal %	State Avg	Actual vs Goal
✓	Stable Living Situation		7	100%	85%	88%	15%
	Service Utilization						
		Actual % vs Goal %	Actual	Actual %	Goal %	State Avg	Actual vs Goal
	Clients Receiving Services		7	100%	90%	90%	10%

Data Submission Quality

Data Entry	Actual	State Avg
✓ Valid NOMS Data	100	96%
On-Time Periodic	Act	tual State Avg
6 Month Updates	71	1% 81%

Data Submitted to DMHAS by Month

		Jul	Aug	Sep	% Months Submitted
Admissions	6				0%
Discharges	;				0%
Services					100%
	1 or more Records Submitted to DMHAS				



^{*} State Avg based on 108 Active Supportive Housing – Scattered Site Programs