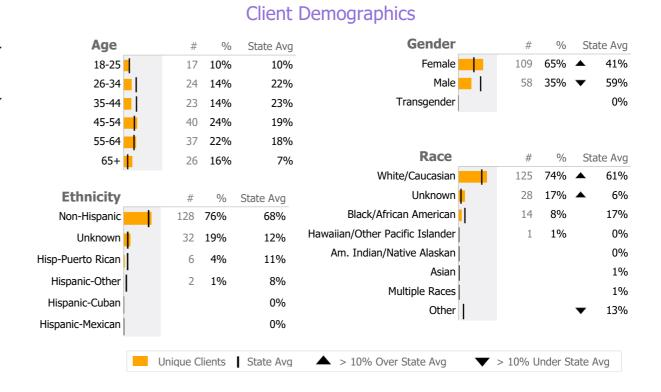
Connecticut Dept of Mental Health and Addiction Services
Provider Quality Dashboard

Reporting Period: July 2020 - June 2021 (Data as of Sep 20, 2021)

Provider Activity Monthly Trend 1 Yr Ago Variance % Measure Actual **Unique Clients** 168 192 **-13%** ▼ -6% Admits 145 155 Discharges 151 169 **-11%** ▼ Service Hours 693 8% 644 ▲ > 10% Over 1 Yr Ago > 10% Under 1Yr Ago Clients by Level of Care Program Type Level of Care Type % **Mental Health** Case Management 168 100.0%



Survey Data Not Available

Case Management Program

Middlesex Hospital Mental Health Clinic

Mental Health - Case Management - Standard Case Management

Connecticut Dept of Mental Health and Addiction Services Program Quality Dashboard

Reporting Period: July 2020 - June 2021 (Data as of Sep 20, 2021)

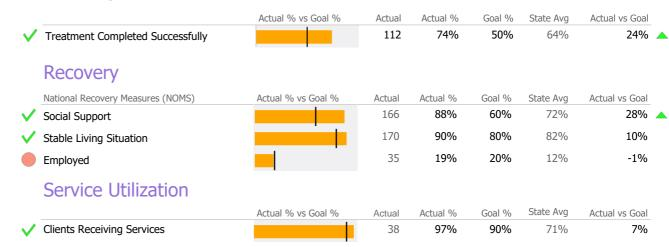
Program Activity

Measure	Actual	1 Yr Ago	Variance %	
Unique Clients	168	192	-13%	\blacksquare
Admits	145	155	-6%	
Discharges	151	169	-11%	•
Service Hours	693	644	8%	

Data Submission Quality

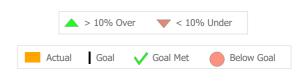
Data Entry	Actu	Actual State Avg			
Valid NOMS Data		93%	95%		
On-Time Periodic		Actual	State Avg		
√ 6 Month Updates		67%	59%		

Discharge Outcomes



Data Submitted to DMHAS by Month

	J	ul Aug	Sep	Oct	Nov	Dec	Jan	Feb	Mar	Apr	May	Jun	% Months Submitted
Admission	s												100%
Discharge	s												100%
Services													100%
	1 0	r more Re	cords Sub	mitted to	DMHAS								



^{*} State Avg based on 26 Active Standard Case Management Programs