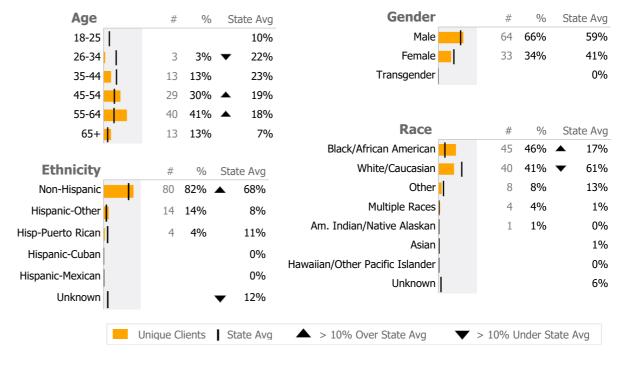
Connecticut Dept of Mental Health and Addiction Services
Provider Quality Dashboard

Reporting Period: July 2020 - June 2021 (Data as of Sep 20, 2021)

Provider Activity Monthly Trend Measure Actual 1 Yr Ago Variance % **Unique Clients** 98 111 **-12%** ▼ Admits 3 15 -80% ▼ 11 17 -35% ▼ Discharges Service Hours **-19%** ▼ 1,210 1,500 ▲ > 10% Over 1 Yr Ago > 10% Under 1Yr Ago Clients by Level of Care Program Type Level of Care Type % **Mental Health** Case Management 98 100.0%



Client Demographics



BOS - 134Liberty Community Services

Mental Health - Case Management - Supportive Housing - Scattered Site

Connecticut Dept of Mental Health and Addiction Services Program Quality Dashboard

Reporting Period: July 2020 - June 2021 (Data as of Sep 20, 2021)

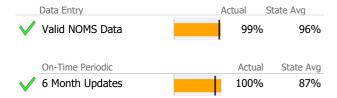
Program Activity

Measure	Actual	1 Yr Ago	Variance %
Unique Clients	18	17	6%
Admits	1	1	0%
Discharges	1	-	
Service Hours	284	266	7%

Recovery

	National Recovery Measures (NOMS)	Actual % vs Goal %	Actual	Actual %	Goal %	State Avg	Actual vs Goal
V	Stable Living Situation		18	100%	85%	89%	15%
	Service Utilization						
		Actual % vs Goal %	Actual	Actual %	Goal %	State Avg	Actual vs Goal
V	Clients Receiving Services		17	100%	90%	97%	10%

Data Submission Quality







^{*} State Avg based on 106 Active Supportive Housing – Scattered Site Programs

BOS 193 Units New Haven

Liberty Community Services

Service Hours

Mental Health - Case Management - Supportive Housing - Scattered Site

Connecticut Dept of Mental Health and Addiction Services Program Quality Dashboard

90%

97%

10%

Reporting Period: July 2020 - June 2021 (Data as of Sep 20, 2021)

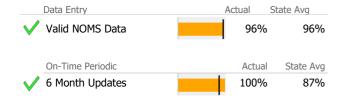
16

100%

Program Activity Recovery National Recovery Measures (NOMS) Actual vs Goal Actual % vs Goal % Actual % Goal % Actual State Avg Variance % Measure Actual 1 Yr Ago 15 94% 85% 89% 9% Stable Living Situation **Unique Clients** 16 17 -6% Service Utilization Admits 1 -100% Discharges 1 -100% State Ava Actual % vs Goal % Actual Actual % Goal % Actual vs Goal

Clients Receiving Services

Data Submission Quality



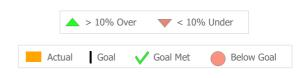
281

332

Data Submitted to DMHAS by Month



-15%



^{*} State Avg based on 106 Active Supportive Housing – Scattered Site Programs

Cannon House

Liberty Community Services

Mental Health - Case Management - Supportive Housing - Development

Connecticut Dept of Mental Health and Addiction Services Program Quality Dashboard

Goal %

State Avg

Actual vs Goal

Reporting Period: July 2020 - June 2021 (Data as of Sep 20, 2021)

Actual %

Program Activity

Measure	Actual	1 Yr Ago	Variance %	
Unique Clients	18	22	-18%	•
Admits	1	5	-80%	•
Discharges	2	5	-60%	•
Service Hours	176	228	-23%	•

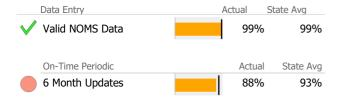
Recovery

National Recovery Measures (NOMS)

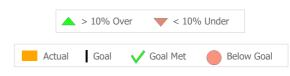
V	Stable Living Situation		17	94%	85%	95%	9%
	Service Utilization						
		Actual % vs Goal %	Actual	Actual %	Goal %	State Avg	Actual vs Goal
V	Clients Receiving Services		16	100%	90%	94%	10%

Actual % vs Goal %

Data Submission Quality







^{*} State Avg based on 68 Active Supportive Housing - Development Programs

Liberty SAMSHA Apartments

Liberty Community Services

Mental Health - Case Management - Supportive Housing - Scattered Site

Connecticut Dept of Mental Health and Addiction Services Program Quality Dashboard

Reporting Period: July 2020 - June 2021 (Data as of Sep 20, 2021)

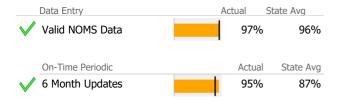
Program Activity

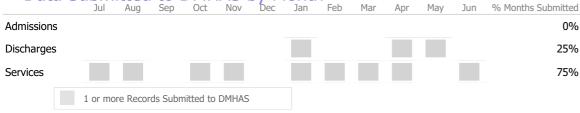
Measure	Actual	1 Yr Ago	Variance %	
Unique Clients	27	36	-25%	•
Admits	-	5	-100% 🔻	•
Discharges	6	10	-40% ¬	•
Service Hours	175	219	-20% 🔻	•

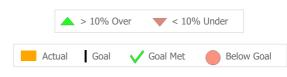
Recovery

	National Recovery Measures (NOMS)	Actual % vs Goal %	Actual	Actual %	Goal %	State Avg	Actual vs Goal
	Stable Living Situation		17	63%	85%	89%	-22%
	Service Utilization						
		Actual % vs Goal %	Actual	Actual %	Goal %	State Avg	Actual vs Goal
1	Clients Receiving Services		21	100%	90%	97%	10%

Data Submission Quality







^{*} State Avg based on 106 Active Supportive Housing – Scattered Site Programs

Liberty Supportive Housing Programs

Liberty Community Services

Mental Health - Case Management - Supportive Housing - Scattered Site

Connecticut Dept of Mental Health and Addiction Services Program Quality Dashboard

Reporting Period: July 2020 - June 2021 (Data as of Sep 20, 2021)

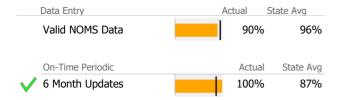
Program Activity

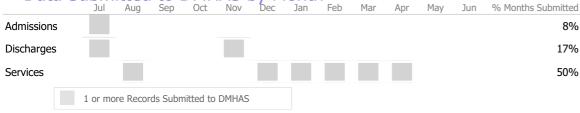
Measure	Actual	1 Yr Ago	Variance %	
Unique Clients	20	20	0%	
Admits	1	3	-67%	•
Discharges	2	1	100%	•
Service Hours	294	454	-35%	•

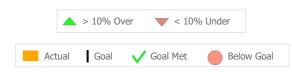
Recovery

	National Recovery Measures (NOMS)	Actual % vs Goal %	Actual	Actual %	Goal %	State Avg	Actual vs Goal
/	Stable Living Situation		19	95%	85%	89%	10%
	Service Utilization						
		Actual % vs Goal %	Actual	Actual %	Goal %	State Avg	Actual vs Goal
	Clients Receiving Services		18	100%	90%	97%	10%

Data Submission Quality







^{*} State Avg based on 106 Active Supportive Housing – Scattered Site Programs