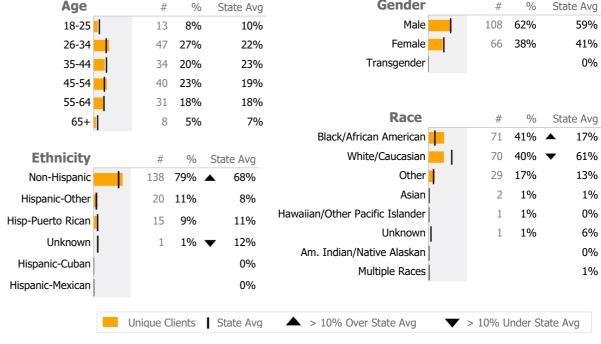
Connecticut Dept of Mental Health and Addiction Services
Provider Quality Dashboard

Reporting Period: July 2020 - June 2021 (Data as of Sep 20, 2021)

Provider Activity Monthly Trend Measure Actual 1 Yr Ago Variance % **Unique Clients** 174 222 **-22%** ▼ Admits 37 79 -53% ▼ Discharges 25 93 **-73%** ▼ Service Hours -8% 3,895 4,238 ▲ > 10% Over 1 Yr Ago > 10% Under 1Yr Ago Clients by Level of Care Program Type Level of Care Type % **Mental Health Employment Services** 174 100.0%



% State Avg Gender



Peer Mentor Program 111-280

Kennedy Center Inc.

Service Hours

Mental Health - Employment Services - Employment Services

266

Connecticut Dept of Mental Health and Addiction Services Program Quality Dashboard

Reporting Period: July 2020 - June 2021 (Data as of Sep 20, 2021)

Program Activity Recovery National Recovery Measures (NOMS) Actual % vs Goal % Actual Actual % Goal % State Ava Actual vs Goal 1 Yr Ago Measure Variance % Actual 14 64% 35% 43% 29% 🔺 **Employed Unique Clients** 22 29 -24% 2 3 Service Utilization Admits -33% 🔻 Discharges 9 **-56% ▼** Actual % vs Goal % Goal % State Avg Actual vs Goal Actual Actual % Clients Receiving Services 18 10% 100% 90% 98%

Data Submission Quality

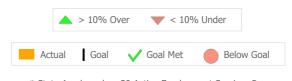


402

Data Submitted to DMHAS by Month



51%



^{*} State Avg based on 39 Active Employment Services Programs

Work Services - Bridgeport 111-271

Kennedy Center Inc.

Mental Health - Employment Services - Employment Services

Connecticut Dept of Mental Health and Addiction Services
Program Quality Dashboard

Reporting Period: July 2020 - June 2021 (Data as of Sep 20, 2021)

Program Activity

Measure	Actual	1 Yr Ago	Variance %	
Unique Clients	104	140	-26% 🔻	•
Admits	21	59	-64% ▼	•
Discharges	14	59	-76% ▼	•
Service Hours	2,148	2,376	-10%	

Recovery

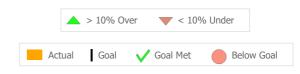


Data Submission Quality



Data Submitted to DMHAS by Month

		Jul	Aug	Sep	Oct	Nov	Dec	Jan	Feb	Mar	Apr	May	Jun	% Months Submitted
Admissions														67%
Discharges														67%
Services														75%
	1 or more Records Submitted to DMHAS													



^{*} State Avg based on 39 Active Employment Services Programs

Work Services - Waterbury 111275

Kennedy Center Inc.

Mental Health - Employment Services - Employment Services

Connecticut Dept of Mental Health and Addiction Services Program Quality Dashboard

Reporting Period: July 2020 - June 2021 (Data as of Sep 20, 2021)


Program Activity

Measure	Actual	1 Yr Ago	Variance %	
Unique Clients	64	75	-15%	lacktriangle
Admits	14	17	-18%	•
Discharges	7	25	-72%	•
Service Hours	1,346	1,596	-16%	•

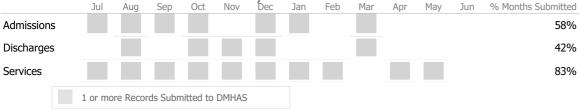
Recovery

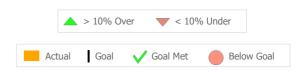


Data Submission Quality



Data Submitted to DMHAS by Month





^{*} State Avg based on 39 Active Employment Services Programs