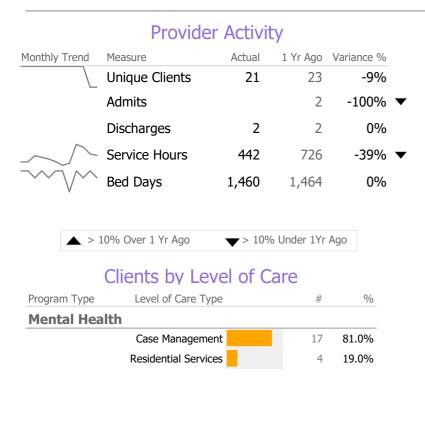
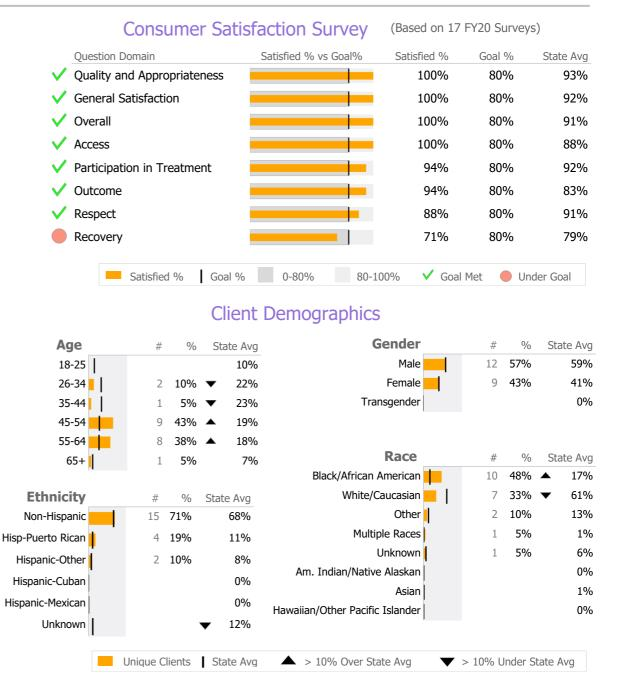
Reporting Period: July 2020 - June 2021 (Data as of Sep 20, 2021)





Next Step Supportive Hsg605551

Hands on Hartford

Mental Health - Case Management - Supportive Housing - Scattered Site

Connecticut Dept of Mental Health and Addiction Services Program Quality Dashboard

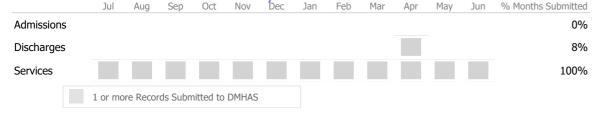
Reporting Period: July 2020 - June 2021 (Data as of Sep 20, 2021)

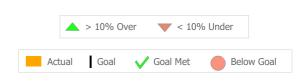
Program Activity Recovery National Recovery Measures (NOMS) Actual % vs Goal % Actual Actual % Goal % State Ava Actual vs Goal 1 Yr Ago Measure Actual Variance % 6 100% 85% 89% 15% Stable Living Situation **Unique Clients** 6 6 0% Service Utilization Admits Discharges Actual % vs Goal % Goal % State Avg Actual vs Goal Actual Actual % Clients Receiving Services 5 100% 90% 97% 10% 184 322 Service Hours -43% **T**

Data Submission Quality



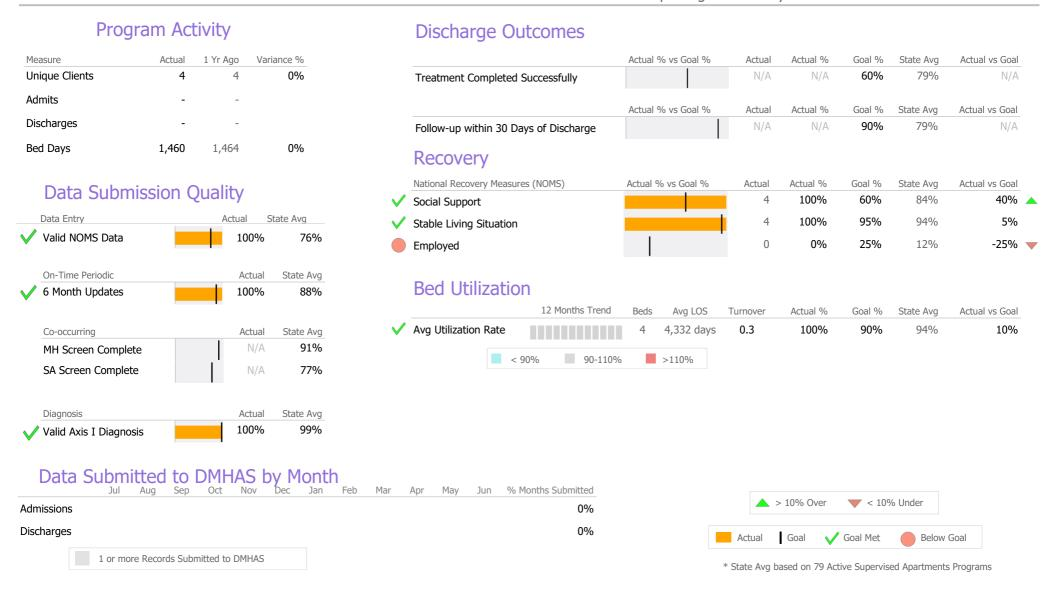
Data Submitted to DMHAS by Month





^{*} State Avg based on 106 Active Supportive Housing – Scattered Site Programs

Reporting Period: July 2020 - June 2021 (Data as of Sep 20, 2021)



Social Innovation Funded

Hands on Hartford

Mental Health - Case Management - Supportive Housing - Scattered Site

Connecticut Dept of Mental Health and Addiction Services
Program Quality Dashboard

Goal %

State Avg

Actual vs Goal

Reporting Period: July 2020 - June 2021 (Data as of Sep 20, 2021)

Actual %

Actual

Program Activity

Measure	Actual	1 Yr Ago	Variance %	
Unique Clients	11	13	-15%	lacktriangle
Admits	-	2	-100%	•
Discharges	1	2	-50%	•
Service Hours	258	404	-36%	•

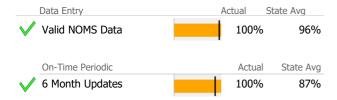
Recovery

National Recovery Measures (NOMS)

V	Stable Living Situation		10	91%	85%	89%	6%
	Service Utilization						
		Actual % vs Goal %	Actual	Actual %	Goal %	State Avg	Actual vs Goal
/	Clients Receiving Services		10	100%	90%	97%	10%

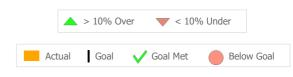
Actual % vs Goal %

Data Submission Quality



Data Submitted to DMHAS by Month





^{*} State Avg based on 106 Active Supportive Housing – Scattered Site Programs