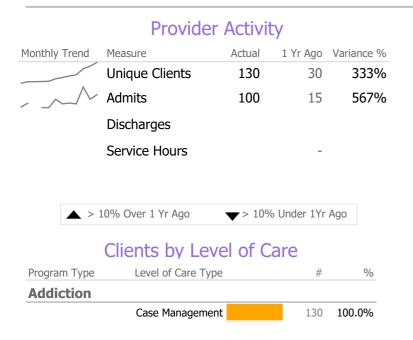
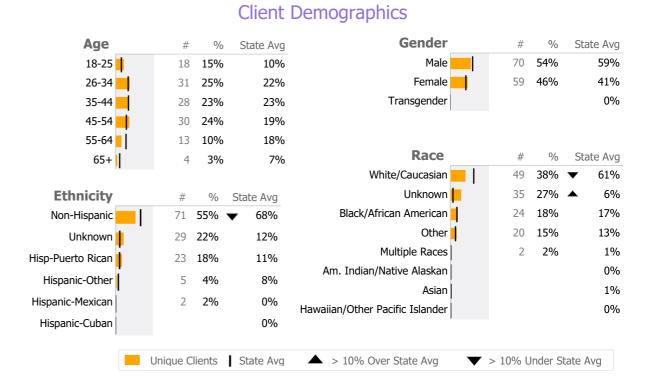
Reporting Period: July 2020 - June 2021 (Data as of Sep 20, 2021)





Survey Data Not Available

SOR - HCWH-Coram Deo

Coram Deo

Addiction - Case Management - Outreach & Engagement

Connecticut Dept of Mental Health and Addiction Services Program Quality Dashboard

Reporting Period: July 2020 - June 2021 (Data as of Sep 20, 2021)

Program Activity

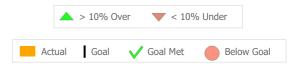
Measure	Actual	1 Yr Ago	Variance %	
Unique Clients	130	30	333%	•
Admits	100	15	567%	•
Discharges	-	-		
Service Hours	_	_		

Service Engagement

Homeless Outreach	Actual % vs Goal %	Actual	Actual %	Goal %	State Avg	Actual vs Goal	
at least 1 Service within 180 days		9	9%	50%	76%	-41%	

Data Submitted to DMHAS by Month

	Jul	Aug	Sep	Oct	Nov	Dec	Jan	Feb	Mar	Apr	May	Jun	% Months Submitted
Admissions													92%
Discharges													0%
Services													0%
	1 or m	ore Reco	rds Subr	nitted to	DMHAS								



^{*} State Avg based on 23 Active Outreach & Engagement Programs