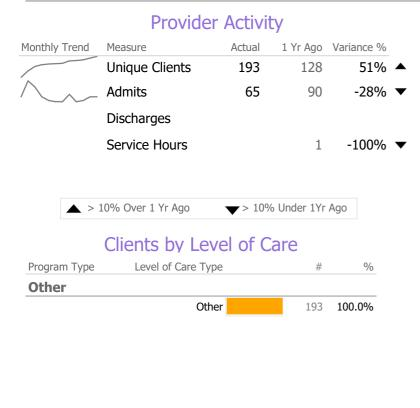
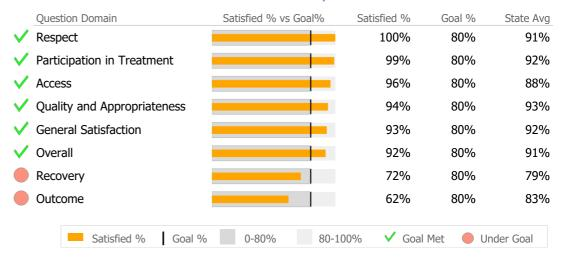
Charter Oak Health Center Hartford, CT

Reporting Period: July 2020 - June 2021 (Data as of Sep 20, 2021)



Consumer Satisfaction Survey (Based on 100 FY20 Surveys)



Client Demographics

Age		#	%	State Avg	Gender		#	%	State Avg
18-25		5	3%	10%	Female	13	6	70%	▲ 41%
26-34		12	6%	▼ 22%	Male <mark>—</mark>	5	7	30%	▼ 59%
35-44 📒		27	14%	23%	Transgender				0%
45-54		56	29%	19%					
55-64		77	40%	▲ 18%					
65+		16	8%	7%	Race		#	%	State Avg
					Other 📙	8	35 4	14%	▲ 13%
Ethnicity		#	%	State Avg	White/Caucasian 📒	7	'8 4	10%	▼ 61%
Hisp-Puerto Rican	1	40	73%	▲ 11%	Black/African American 📕	2	.4	12%	17%
Non-Hispanic		32	17%	▼ 68%	Am. Indian/Native Alaskan		2	1%	0%
Hispanic-Other	•	18	9%	8%	Unknown		2	1%	6%
Hispanic-Cuban		2	1%	0%	Asian		1	1%	1%
					Multiple Races		1	1%	1%
Unknown		1	1%	▼ 12%	Hawaiian/Other Pacific Islander				0%
Hispanic-Mexican				0%					
	Uniqu	le Cl	ients	State Avg	▲ > 10% Over State Avg	▼ > 10%	6 Un	der S	tate Avg

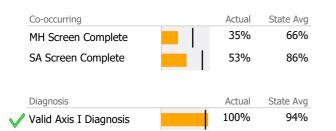
Variances in data may be indicative of operational adjustments related to the pandemic.

Program Activity

Measure	Actual	1 Yr Ago	Variance %	
Unique Clients	193	128	51%	
Admits	65	90	-28%	▼
Discharges	-	-		
Service Hours	-	1	-100%	▼

Data Submission Quality

Data Entry	Actual	State Avg



Data Submitted to DMHAS by Month







* State Avg based on 6 Active Integrated Primary Care Programs

1 or more Records Submitted to DMHAS