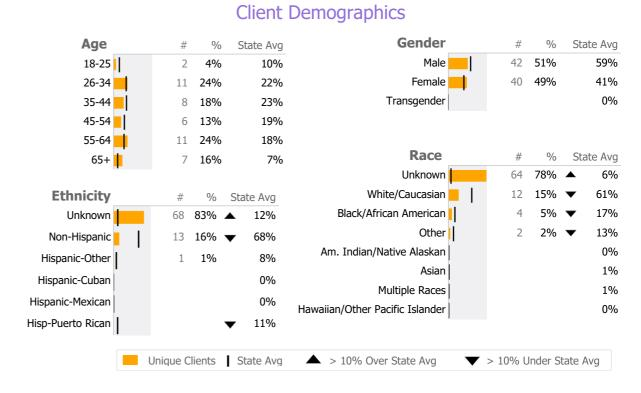
Reporting Period: July 2020 - June 2021 (Data as of Sep 20, 2021)





Survey Data Not Available

Olmstead Program

Advocacy Unlimited

Mental Health - Recovery Support - Other

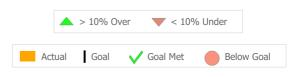
Connecticut Dept of Mental Health and Addiction Services Program Quality Dashboard

Reporting Period: July 2020 - June 2021 (Data as of Sep 20, 2021)

Program Activity

| Measure | Actual | 1 Yr Ago | Variance % | |
|----------------|--------|----------|------------|---|
| Unique Clients | 8 | 11 | -27% | • |
| Admits | - | 3 | -100% | • |
| Discharges | 2 | 3 | -33% | • |
| Service Hours | 16 | 81 | -81% | • |



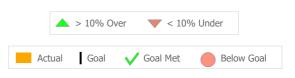


^{*} State Avg based on 1 Active Other Programs

Program Activity

| Measure | Actual | 1 Yr Ago | Variance % | |
|----------------|--------|----------|------------|---|
| Unique Clients | 74 | 87 | -15% | • |
| Admits | 10 | 19 | -47% | • |
| Discharges | 22 | 22 | 0% | |
| Service Hours | 1,010 | 1,173 | -14% | • |





* State Avg based on 1 Active Peer Based Mentoring Programs