United Community and Family Services

Norwich, CT


Connecticut Dept of Mental Health and Addiction Services
Provider Quality Dashboard

Reporting Period: July 2020 - March 2021 (Data as of Jun 28, 2021)

Provider Activity Monthly Trend Measure Actual 1 Yr Ago Variance % **Unique Clients** 81 92 **-12%** ▼ Admits 19 32 **-41%** ▼ 30 33 -9% Discharges Service Hours -5% 955 1,006 ▲ > 10% Over 1 Yr Ago > 10% Under 1Yr Ago Clients by Level of Care Program Type Level of Care Type % Addiction 81 100.0% Outpatient



Client Demographics



Bettors Choice OP Gam 423740

United Community and Family Services

Addiction - Outpatient - Gambling Outpatient

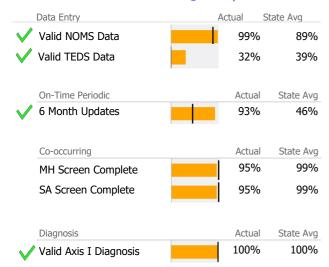
Connecticut Dept of Mental Health and Addiction Services Program Quality Dashboard

Reporting Period: July 2020 - March 2021 (Data as of Jun 28, 2021)

Program Activity

Measure	Actual	1 Yr Ago	Variance %	
Unique Clients	81	92	-12%	▼
Admits	19	32	-41%	•
Discharges	30	33	-9%	
Service Hours	955	1,006	-5%	

Data Submission Quality

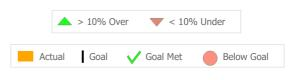


Discharge Outcomes



Data Submitted to DMHAS by Month





^{*} State Avg based on 4 Active Gambling Outpatient Programs