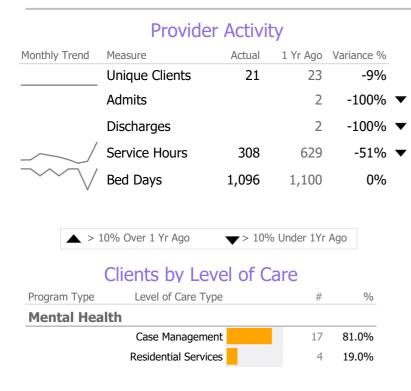
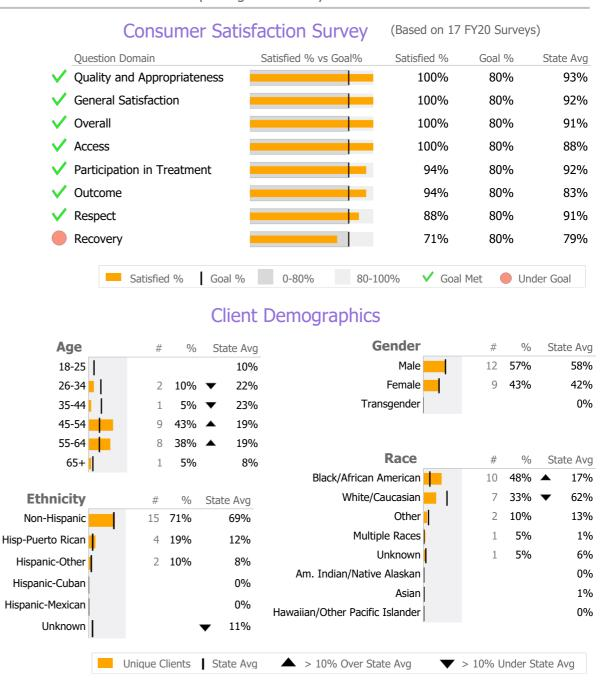
Reporting Period: July 2020 - March 2021 (Data as of Jun 28, 2021)





Next Step Supportive Hsg605551

Hands on Hartford

Mental Health - Case Management - Supportive Housing - Scattered Site

Connecticut Dept of Mental Health and Addiction Services Program Quality Dashboard

Reporting Period: July 2020 - March 2021 (Data as of Jun 28, 2021)

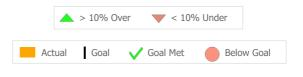
Program Activity Recovery National Recovery Measures (NOMS) Actual % vs Goal % Actual Actual % Goal % State Ava Actual vs Goal 1 Yr Ago Measure Actual Variance % 6 100% 85% 89% 15% Stable Living Situation **Unique Clients** 6 6 0% Service Utilization Admits Discharges Actual % vs Goal % Goal % State Avg Actual vs Goal Actual Actual % Clients Receiving Services 6 100% 90% 98% 10% 135 Service Hours 287 -53%

Data Submission Quality



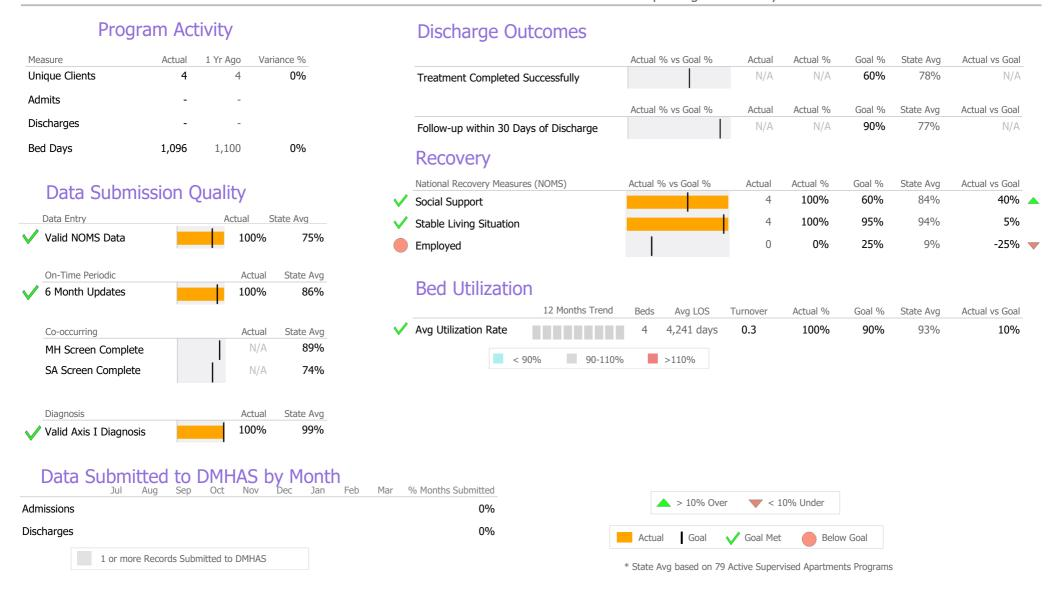
Data Submitted to DMHAS by Month





^{*} State Avg based on 104 Active Supportive Housing – Scattered Site Programs

Reporting Period: July 2020 - March 2021 (Data as of Jun 28, 2021)



Social Innovation Funded

Hands on Hartford

Mental Health - Case Management - Supportive Housing - Scattered Site

Connecticut Dept of Mental Health and Addiction Services Program Quality Dashboard

Goal %

State Avg

Actual vs Goal

Reporting Period: July 2020 - March 2021 (Data as of Jun 28, 2021)

Actual %

Actual

Program Activity

Measure	Actual	1 Yr Ago	Variance %	
Unique Clients	11	13	-15% ▼	
Admits	-	2	-100% 🔻	
Discharges	-	2	-100% 🔻	
Service Hours	173	342	-50% ▼	

Recovery

National Recovery Measures (NOMS)

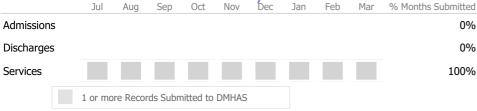
Stable Living Situation		11	100%	85%	89%	15%
Service Utilization						
	Actual % vs Goal %	Actual	Actual %	Goal %	State Avg	Actual vs Goal
Clients Receiving Services		11	100%	90%	98%	10%

Actual % vs Goal %

Data Submission Quality



Data Submitted to DMHAS by Month





^{*} State Avg based on 104 Active Supportive Housing – Scattered Site Programs