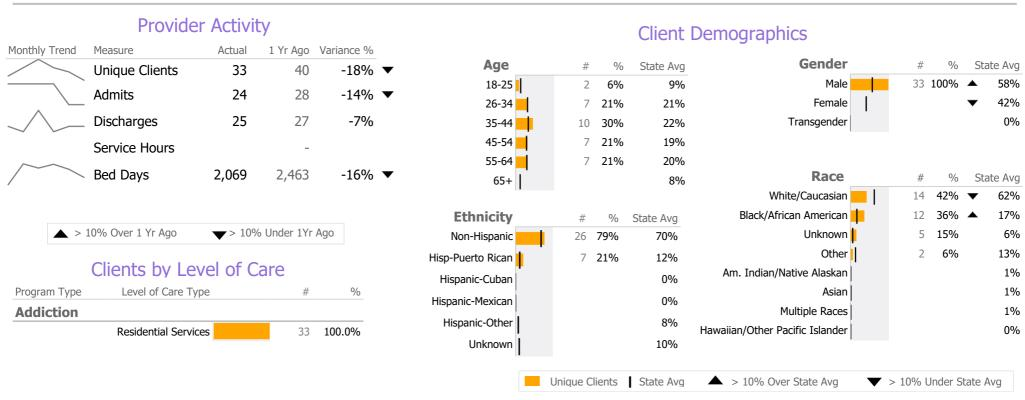
Reporting Period: July 2020 - December 2020 (Data as of Apr 06, 2021)



Survey Data Not Available

#### Men Home Htfd LTT 750225

Youth Challenge of CT Inc

Addiction - Residential Services - Intermediate/Long Term Res.Tx 3.5

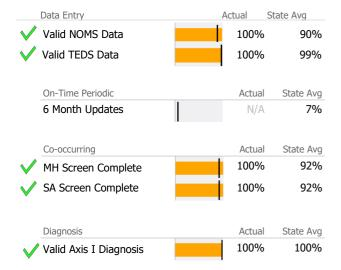
## Connecticut Dept of Mental Health and Addiction Services Program Quality Dashboard

Reporting Period: July 2020 - December 2020 (Data as of Apr 06, 2021)

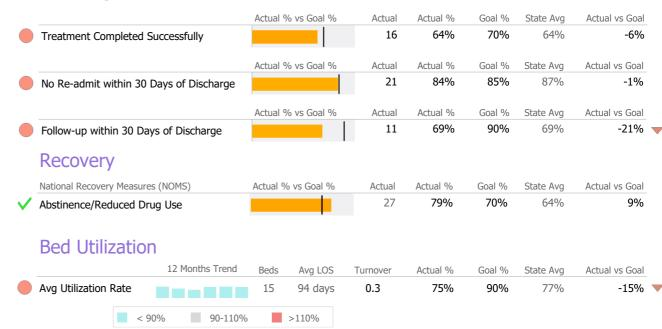
## **Program Activity**

Measure	Actual	1 Yr Ago	Variance %	
Unique Clients	33	40	-18%	▼
Admits	24	28	-14%	•
Discharges	25	27	-7%	
Bed Days	2,069	2,463	-16%	•

# **Data Submission Quality**

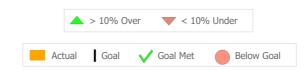


#### **Discharge Outcomes**









<sup>\*</sup> State Avg based on 26 Active Intermediate/Long Term Res.Tx 3.5 Programs