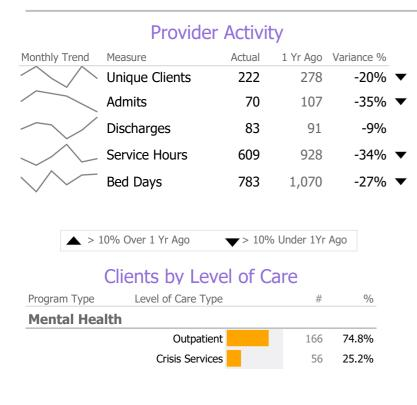
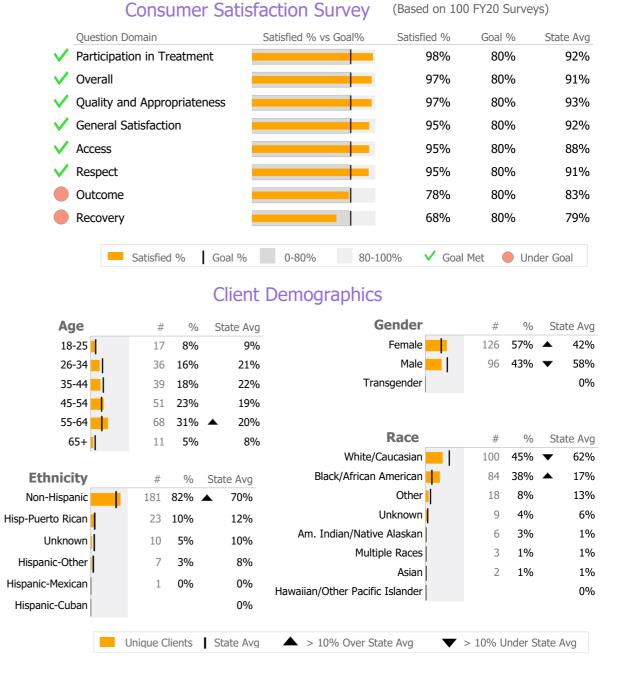
Reporting Period: July 2020 - December 2020 (Data as of Apr 06, 2021)





#### **Respite Bed Program**

Yale-New Haven Hospital

Mental Health - Crisis Services - Respite Bed

## Connecticut Dept of Mental Health and Addiction Services Program Quality Dashboard

Reporting Period: July 2020 - December 2020 (Data as of Apr 06, 2021)

### **Program Activity**

Measure	Actual	1 Yr Ago	Variance %
Unique Clients	56	78	<b>-28%</b> ▼
Admits	55	74	<b>-26%</b> ▼
Discharges	55	81	-32% <b>▼</b>
Bed Days	783	1,070	<b>-27%</b> ▼

## **Discharge Outcomes**



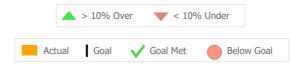
#### **Bed Utilization**



< 90% 90-110%

Data Submitted to DMHAS by Month

		Jul	Aug	Sep		Oct	 Nov	Dec	% Months Submitted
Admissions									100%
Discharges									100%
	1	1 or more Records Submitted to DMHAS							



<sup>\*</sup> State Avg based on 10 Active Respite Bed Programs

Mental Health - Outpatient - Standard Outpatient

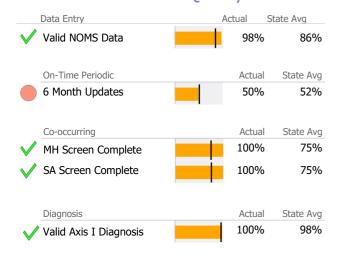
## Connecticut Dept of Mental Health and Addiction Services Program Quality Dashboard

Reporting Period: July 2020 - December 2020 (Data as of Apr 06, 2021)

# **Program Activity**

Measure	Actual	1 Yr Ago	Variance %	
Unique Clients	166	202	-18%	$\blacksquare$
Admits	15	33	-55%	•
Discharges	28	10	180%	•
Service Hours	609	928	-34%	•

# **Data Submission Quality**

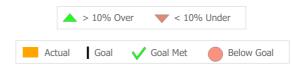


### **Discharge Outcomes**



Data Submitted to DMHAS by Month





<sup>\*</sup> State Avg based on 85 Active Standard Outpatient Programs