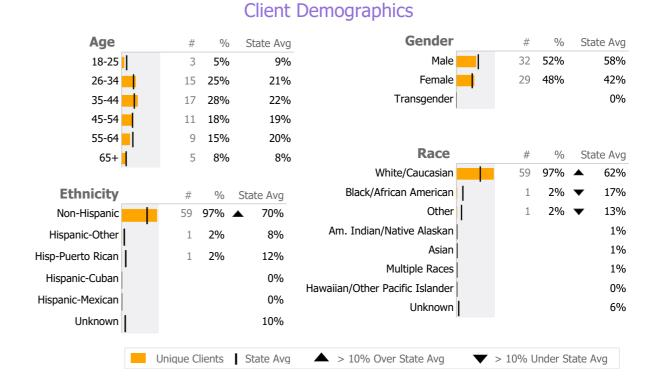
Reporting Period: July 2020 - December 2020 (Data as of Apr 06, 2021)

Provider Activity 1 Yr Ago Variance % Monthly Trend Measure Actual **Unique Clients** 61 69 **-12%** ▼ **-47%** ▼ Admits 8 15 Discharges 54% ▲ 20 13 Service Hours 381 **-15%** ▼ 447 ▲ > 10% Over 1 Yr Ago > 10% Under 1Yr Ago Clients by Level of Care Program Type Level of Care Type % Addiction Outpatient 61 100.0%



Survey Data Not Available

Substance Abuse Outpt. 947200

Stafford Family Services

Addiction - Outpatient - Standard Outpatient

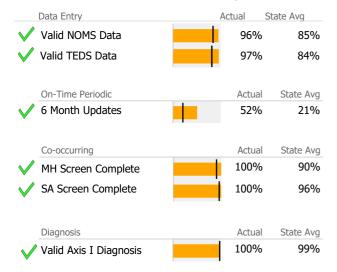
Connecticut Dept of Mental Health and Addiction Services Program Quality Dashboard

Reporting Period: July 2020 - December 2020 (Data as of Apr 06, 2021)

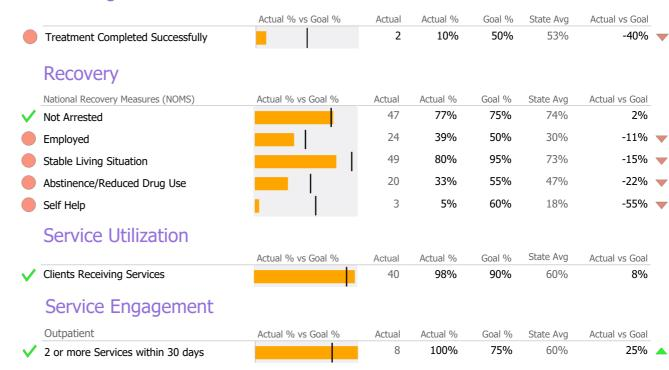
Program Activity

Measure	Actual	1 Yr Ago	Variance %	
Unique Clients	61	69	-12%	•
Admits	8	15	-47%	•
Discharges	20	13	54%	•
Service Hours	381	447	-15%	•


Data Submission Quality



Discharge Outcomes



Data Submitted to DMHAS by Month





^{*} State Avg based on 107 Active Standard Outpatient Programs