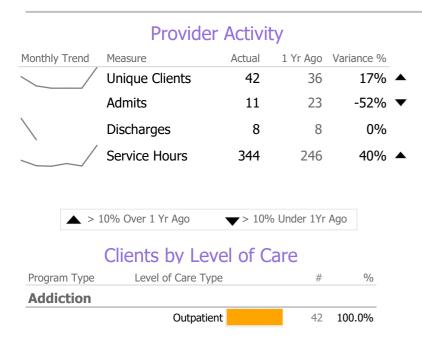
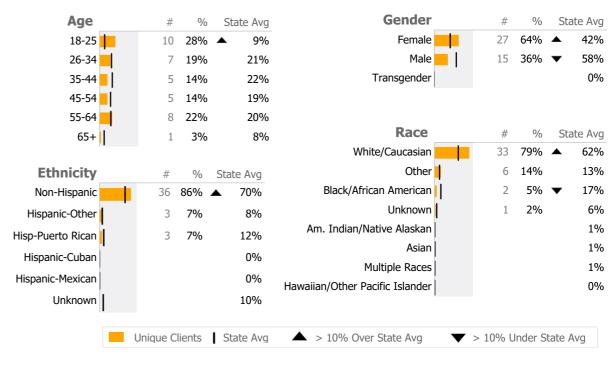
Reporting Period: July 2020 - December 2020 (Data as of Apr 06, 2021)





Client Demographics



420 Post Road SA OP 790200

Positive Directions

Addiction - Outpatient - Standard Outpatient

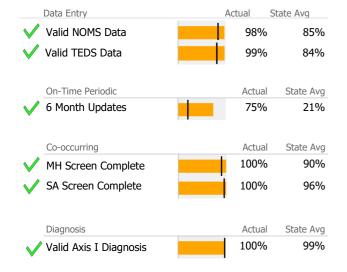
Connecticut Dept of Mental Health and Addiction Services Program Quality Dashboard

Reporting Period: July 2020 - December 2020 (Data as of Apr 06, 2021)

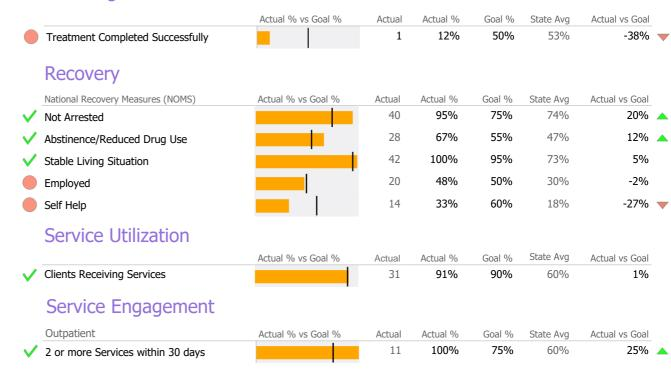
Program Activity

Measure	Actual	1 Yr Ago	Variance %	
Unique Clients	42	36	17%	•
Admits	11	23	-52%	•
Discharges	8	8	0%	
Service Hours	344	246	40%	•

Data Submission Quality



Discharge Outcomes









^{*} State Avg based on 107 Active Standard Outpatient Programs