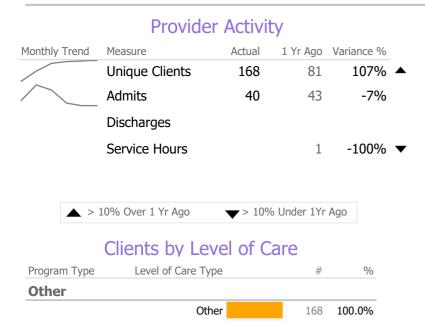
Connecticut Dept of Mental Health and Addiction Services
Provider Quality Dashboard

Reporting Period: July 2020 - December 2020 (Data as of Apr 06, 2021)





Client Demographics Gender Age # State Avg State Avg 18-25 2% 118 70% 42% 3 9% Female Male 58% 26-34 9 21% Transgender 0% 35-44 25 15% 22% 29% 45-54 48 19% 55-64 71 42% 20% **Race** % State Avg 65+ 12 8% White/Caucasian 72 43% 62% **Ethnicity** Other | 70 42% 13% State Avg % Black/African American 21 13% 17% Hisp-Puerto Rican 120 71% 12% Am. Indian/Native Alaskan 2 1% 1% Non-Hispanic 29 17% -70% Asian 1% 1% Hispanic-Other 17 10% 8% Multiple Races 1% 1% Hispanic-Cuban 0% 1% Unknown 1% 6% 10% Unknown 1% Hawaiian/Other Pacific Islander 0% Hispanic-Mexican 0% Unique Clients State Avg ▲ > 10% Over State Avg ▼ > 10% Under State Avg

Integrated Primary & BH Care - PIC

Charter Oak Health Center

Other - Other - Integrated Primary Care

Connecticut Dept of Mental Health and Addiction Services Program Quality Dashboard

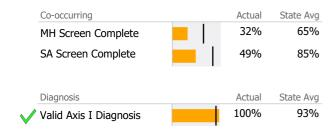
Reporting Period: July 2020 - December 2020 (Data as of Apr 06, 2021)

Program Activity

Measure	Actual	1 Yr Ago	Variance %	
Unique Clients	168	81	107%	•
Admits	40	43	-7%	
Discharges	-	-		
Service Hours	-	1	-100%	•

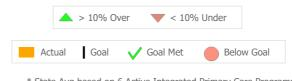
Data Submission Quality

Data Entry Actual State Avg



Data Submitted to DMHAS by Month

		Jul	Aug	Sep	Oct	Nov	Dec	% Months Submitted
Admissions	S							100%
Discharges	5							0%
Services								0%
		1 or mo	re Recor					



^{*} State Avg based on 6 Active Integrated Primary Care Programs