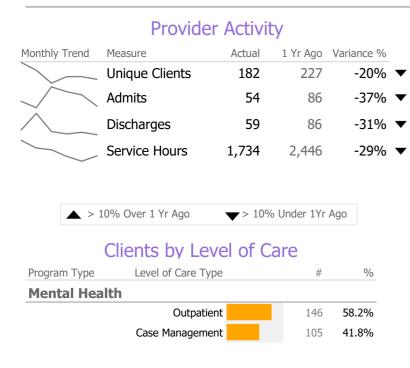
Connecticut Dept of Mental Health and Addiction Services Provider Quality Dashboard

Reporting Period: July 2020 - December 2020 (Data as of Apr 06, 2021)





Gender Age # State Avg State Avg 2% 118 65% 42% 18-25 4 9% Female Male 35% 58% 26-34 13 7% ▼ 21% Transgender 0% 22% 35-44 32 18% 45-54 55 30% 19% 55-64 52 29% 20% **Race** % State Avg 65+ 26 14% 8% White/Caucasian 142 78% 62% **Ethnicity** Other 19 10% 13% State Avg % Black/African American 13 7% 17% Hisp-Puerto Rican 109 60% 🔺 12% Unknown 4% 6% Non-Hispanic 24% 🔻 70% Am. Indian/Native Alaskan 1% 1% Hispanic-Other 26 14% 8% Asian 1% Unknown 10% 2% Multiple Races 1% Hispanic-Mexican 0% 1% Hawaiian/Other Pacific Islander 0% Hispanic-Cuban 0%

▲ > 10% Over State Avg

▼ > 10% Under State Avg

Unique Clients | State Avg

Adelante OP 501-210X

Catholic Charities- Waterbury

Mental Health - Outpatient - Standard Outpatient

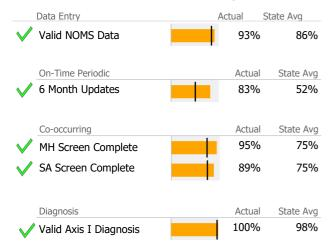
Connecticut Dept of Mental Health and Addiction Services Program Quality Dashboard

Reporting Period: July 2020 - December 2020 (Data as of Apr 06, 2021)

Program Activity


Measure	Actual	1 Yr Ago	Variance %	
Unique Clients	17	22	-23%	•
Admits	4	8	-50%	•
Discharges	7	8	-13%	•
Service Hours	657	963	-32%	•

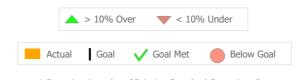
Data Submission Quality



Discharge Outcomes







^{*} State Avg based on 85 Active Standard Outpatient Programs

Reporting Period: July 2020 - December 2020 (Data as of Apr 06, 2021)

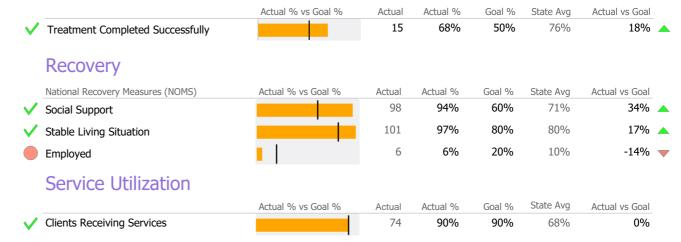
Program Activity


Measure	Actual	1 Yr Ago	Variance %	
Unique Clients	104	135	-23%	▼
Admits	21	41	-49%	•
Discharges	22	50	-56%	•
Service Hours	465	653	-29%	•

Data Submission Quality

Data Entry	Actual State Avg		
✓ Valid NOMS Data		96%	95%
On-Time Periodic		Actual	State Avg
6 Month Updates		51%	56%

Discharge Outcomes







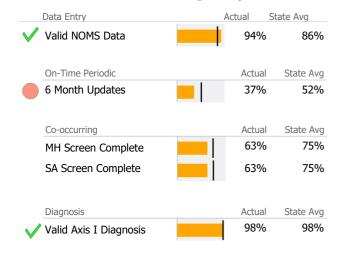
^{*} State Avg based on 23 Active Standard Case Management Programs

Reporting Period: July 2020 - December 2020 (Data as of Apr 06, 2021)

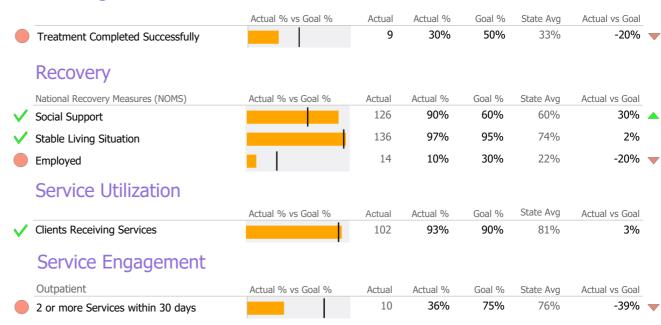
Program Activity

Measure	Actual	1 Yr Ago	Variance %	
Unique Clients	136	139	-2%	
Admits	29	37	-22%	•
Discharges	30	28	7%	
Service Hours	613	830	-26%	•

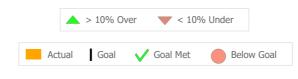
Data Submission Quality



Discharge Outcomes







^{*} State Avg based on 85 Active Standard Outpatient Programs

St. Francis Xavier

Catholic Charities- Waterbury

Mental Health - Case Management - Supportive Housing - Development

Connecticut Dept of Mental Health and Addiction Services
Program Quality Dashboard

Reporting Period: July 2020 - December 2020 (Data as of Apr 06, 2021)

Program Activity Recovery National Recovery Measures (NOMS) Actual % vs Goal % Actual % Goal % State Avg Actual vs Goal Actual Measure 1 Yr Ago 0 0% 85% 94% -85% -Stable Living Situation **Unique Clients** Service Utilization Admits Discharges State Avg Actual % vs Goal % Actual Actual % Goal % Actual vs Goal Clients Receiving Services 0 0% 90% 97% N/A 🔻 Service Hours

Data Submission Quality

Data Entry	Actual State Avg
Valid NOMS Data	N/A 98%
On-Time Periodic	Actual State Avg
6 Month Updates	0% 89%

Date	Jul Aug	Sep Oct No		nths Submitted
Admissions				0%
Discharges				0%
Services				0%
	1 or more Recor	rds Submitted to DMF	AS	

