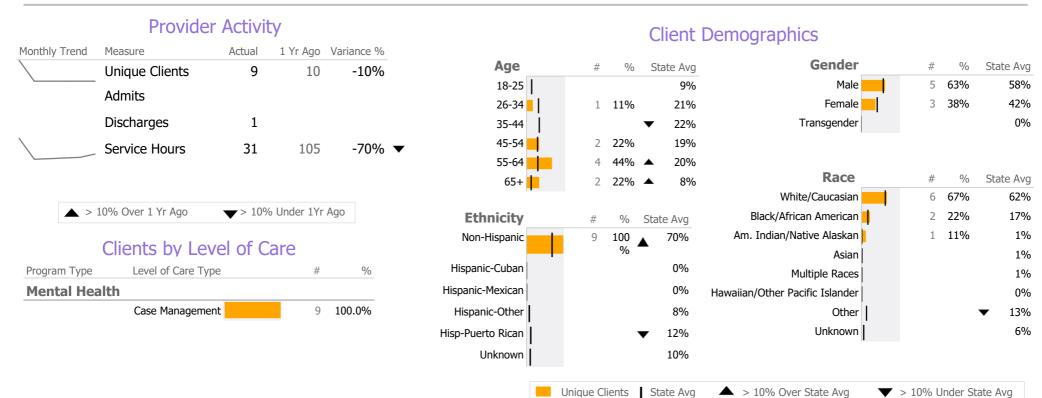
Reporting Period: July 2020 - December 2020 (Data as of Apr 06, 2021)



Survey Data Not Available

BOS 193 Units New London

Alliance For Living

Mental Health - Case Management - Supportive Housing - Scattered Site

Connecticut Dept of Mental Health and Addiction Services Program Quality Dashboard

Goal %

90%

State Avg

95%

Actual vs Goal

10%

Reporting Period: July 2020 - December 2020 (Data as of Apr 06, 2021)

Actual %

100%

Program Activity

Measure	Actual	1 Yr Ago	Variance %
Unique Clients	9	10	-10%
Admits	-	-	
Discharges	1	-	
Service Hours	31	105	-70% ▼

Recovery

Clients Receiving Services

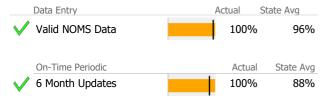
	National Recovery Measures (NOMS)	Actual % vs Goal %	Actual	Actual %	Goal %	State Avg	Actual vs Goal
\	Stable Living Situation		9	100%	85%	90%	15%
	Service Utilization						

Actual

8

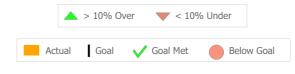
Actual % vs Goal %

Data Submission Quality









^{*} State Avg based on 101 Active Supportive Housing - Scattered Site Programs