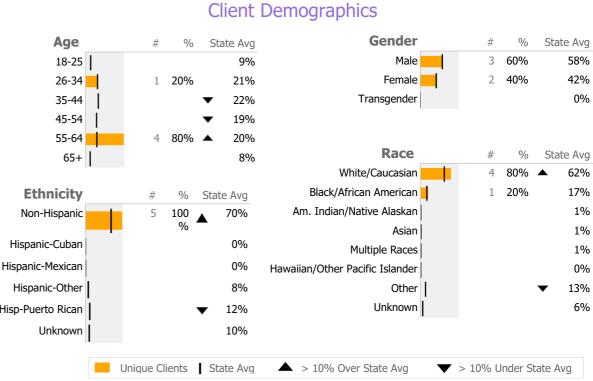
Reporting Period: July 2020 - December 2020 (Data as of Apr 06, 2021)

	Provide	r Activi	ty		
Monthly Trend	Measure	Actual	1 Yr Ago	Variance %	
	Unique Clients	5	5	0%	Age
	Admits	1	1	0%	18-2 26-3
	Discharges	1	1	0%	
	Service Hours	57	98	-42%	▼ 45-5
					55-6
					65
▲ > 10% Over 1 Yr Ago		> 10% Under 1Yr Ago		Ago	Ethnicit
	Clients by Lev	vel of C	are		Non-Hispan
Program Type	Level of Care Ty	ре	#	%	Hispanic-Cuba
Mental He	alth				Hispanic-Mexica
	Case Manageme	ent	5	100.0%	Hispanic-Othe
					Hisp-Puerto Rica



Survey Data Not Available

Next Steps SupportiveHsg414551

ACCESS Agency

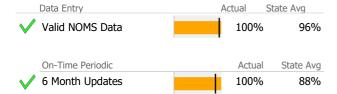
Mental Health - Case Management - Supportive Housing - Scattered Site

Connecticut Dept of Mental Health and Addiction Services Program Quality Dashboard

Reporting Period: July 2020 - December 2020 (Data as of Apr 06, 2021)

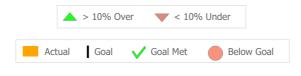
Program Activity Recovery National Recovery Measures (NOMS) Actual % vs Goal % Actual Actual % Goal % State Ava Actual vs Goal 1 Yr Ago Measure Variance % Actual 85% 80% 90% -5% Stable Living Situation 5 **Unique Clients** 0% 1 Service Utilization Admits 0% Discharges 1 0% Actual % vs Goal % Goal % State Avg Actual vs Goal Actual Actual % Clients Receiving Services 3 -15% 75% 90% 95% Service Hours 57 98 -42% **T**

Data Submission Quality



Data Submitted to DMHAS by Month





^{*} State Avg based on 101 Active Supportive Housing - Scattered Site Programs