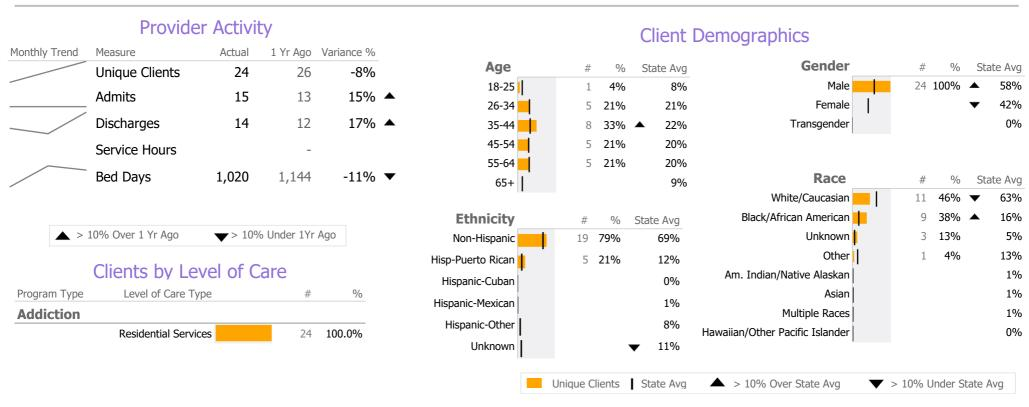
Reporting Period: July 2020 - September 2020 (Data as of Feb 01, 2021)



Survey Data Not Available

Men Home Htfd LTT 750225

Youth Challenge of CT Inc

Addiction - Residential Services - Intermediate/Long Term Res.Tx 3.5

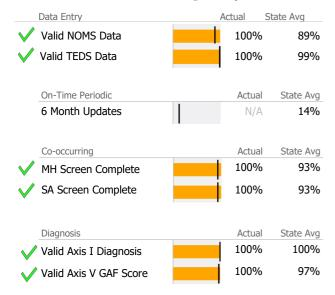
Connecticut Dept of Mental Health and Addiction Services Program Quality Dashboard

Reporting Period: July 2020 - September 2020 (Data as of Feb 01, 2021)

Program Activity

Measure	Actual	1 Yr Ago	Variance %		
Unique Clients	24	26	-8%		
Admits	15	13	15%	•	
Discharges	14	12	17%	•	
Bed Days	1,020	1,144	-11%	•	

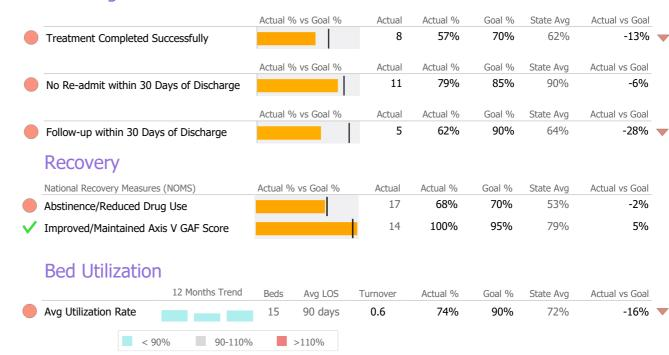
Data Submission Quality

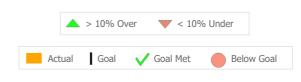


Data Submitted to DMHAS by Month

	Jul	Aug	Sep	% Months Submitted		
Admissions				100%		
Discharges				100%		
	1 or more Records Submitted to DMHAS					

Discharge Outcomes





^{*} State Avg based on 26 Active Intermediate/Long Term Res.Tx 3.5 Programs