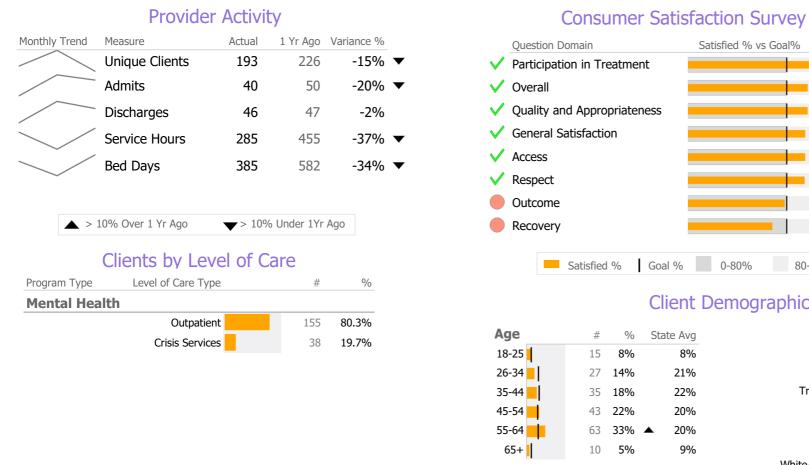
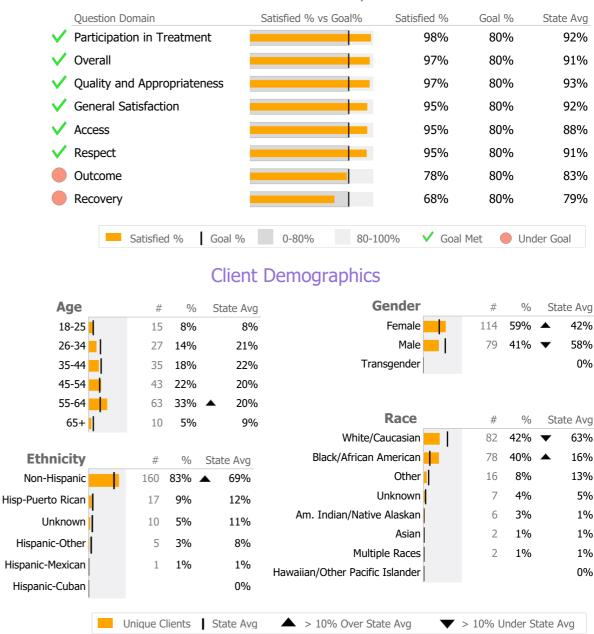
(Based on 100 FY20 Surveys)

Reporting Period: July 2020 - September 2020 (Data as of Feb 01, 2021)





Respite Bed Program

Yale-New Haven Hospital

Mental Health - Crisis Services - Respite Bed

Connecticut Dept of Mental Health and Addiction Services Program Quality Dashboard

Reporting Period: July 2020 - September 2020 (Data as of Feb 01, 2021)

Program Activity

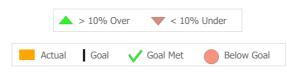
Measure	Actual	1 Yr Ago	Variance %
Unique Clients	38	40	-5%
Admits	36	33	9%
Discharges	37	38	-3%
Bed Days	385	582	-34% ▼

Discharge Outcomes



Bed Utilization





^{*} State Avg based on 10 Active Respite Bed Programs

Data Submitted to DMHAS by Month

		Jul	Aug	Sep	% Months Submitted
Admissions	5				100%
Discharges	;				100%
1 or more Records Submitted to DMHAS					nitted to DMHAS

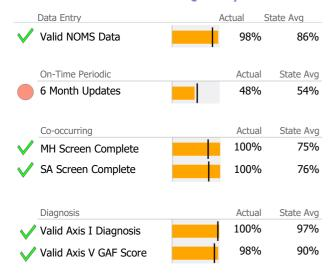
Connecticut Dept of Mental Health and Addiction Services Program Quality Dashboard

Reporting Period: July 2020 - September 2020 (Data as of Feb 01, 2021)

Program Activity

Measure	Actual	1 Yr Ago	Variance %	
Unique Clients	155	186	-17%	•
Admits	4	17	-76%	•
Discharges	9	9	0%	
Service Hours	285	455	-37%	•

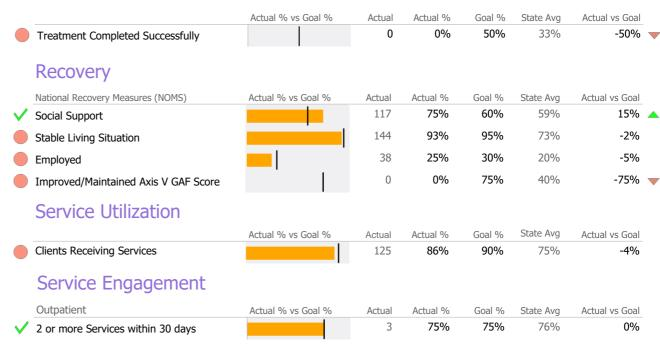
Data Submission Quality

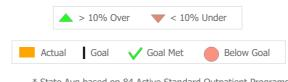


Data Submitted to DMHAS by Month

		Jul	Aug	Sep	% Months Submitted	
Admissions					100%	
Discharges					100%	
Services					100%	
	1 or more Records Submitted to DMHAS					

Discharge Outcomes





* State Avg based on 84 Active Standard Outpatient Programs