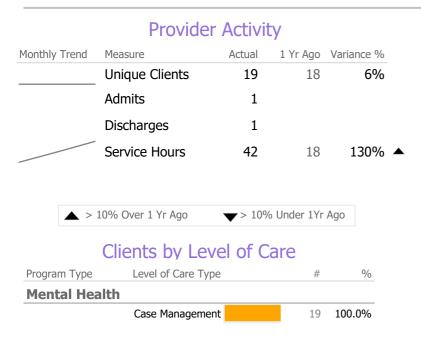
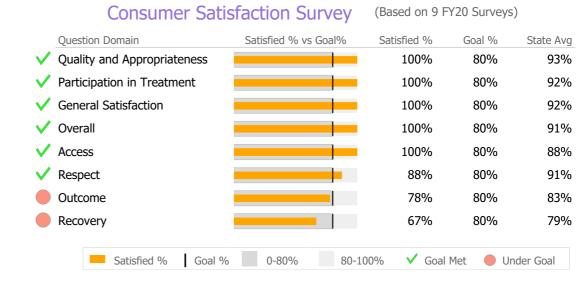
#### **Windham Regional Community Council**

Willimantic, CT

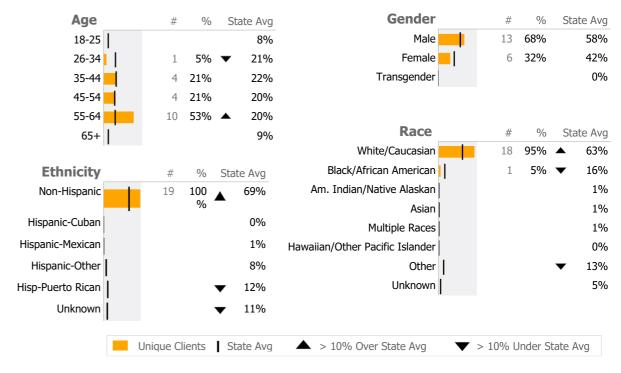
Connecticut Dept of Mental Health and Addiction Services
Provider Quality Dashboard

Reporting Period: July 2020 - September 2020 (Data as of Feb 01, 2021)





## **Client Demographics**



#### **BOS 193 Units Willimantic**

Windham Regional Community Council

Mental Health - Case Management - Supportive Housing - Scattered Site

Connecticut Dept of Mental Health and Addiction Services Program Quality Dashboard

Reporting Period: July 2020 - September 2020 (Data as of Feb 01, 2021)

### **Program Activity**

Measure	Actual	1 Yr Ago	Variance %
Unique Clients	19	18	6%
Admits	1	-	
Discharges	1	-	
Service Hours	42	18	130%

#### Recovery

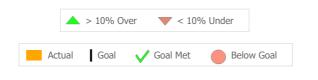
National Recovery Measures (NOMS)	Actual % vs Goal %	Actual	Actual %	Goal %	State Avg	Actual vs Goal	
Stable Living Situation		8	42%	85%	88%	-43%	
Service Utilization							
	Actual % vs Goal %	Actual	Actual %	Goal %	State Avg	Actual vs Goal	
Clients Receiving Services		8	44%	90%	92%	-46%	

#### **Data Submission Quality**

Data Entry	Actual	State Avg
✓ Valid NOMS Data	98%	96%
On-Time Periodic	Actua	State Avg
6 Month Updates	41%	87%

# Data Submitted to DMHAS by Month

	Jul	Aug	Sep	% Months Submitted
Admission	S			33%
Discharges	5			33%
Services				67%
	1 or m	ore Recor	ds Subr	mitted to DMHAS



<sup>\*</sup> State Avg based on 101 Active Supportive Housing – Scattered Site Programs