Reporting Period: July 2020 - September 2020 (Data as of Feb 01, 2021)

	Provide	er Activit	ty					Client	Demographics			
Monthly Tren	d Measure	Actual	1 Yr Ago \	Variance %				Onone				
	Unique Clients	20	19	5%	Age	#	%	State Avg	Gender	#	%	State Avg
	Admits	1	2	-50%	18-25	7	35%	▲ 8%	Female Female	10	50%	42%
		1			26-34	5	25%	21%	Male	10	50%	58%
	Discharges	1	3	-67%	▼ 35-44	3	15%	22%	Transgender			0%
	Service Hours		_		45-54 📙	2	10%	20%				
			4.450	201	55-64 📙	2	10%	20%				
	Bed Days	1,813	1,658	9%	65+	1	5%	9%	Race	#	%	State Avg
									White/Caucasian	11	55%	63%
					Ethnicity	#	%	State Avg	Black/African American 📙	6	30%	▲ 16%
	> 10% Over 1 Yr Ago	> 10%	6 Under 1Yr A	go	Non-Hispanic	16	80%	▲ 69%	Other	3	15%	13%
					Hispanic-Other	2	10%	8%	Am. Indian/Native Alaskan			1%
	Clients by Le	evel of C	are		Hisp-Puerto Rican	1	5%	12%	Asian			1%
Program Ty	pe Level of Care T	уре	#	%	Unknown	1	5%	11%	Multiple Races			1%
Mental F	lealth				· ·	Т	370		Hawaiian/Other Pacific Islander			0%
	Residential Servi	ices	20	100.0%	Hispanic-Cuban			0%	Unknown			5%
					Hispanic-Mexican			1%				
					Uı	nique C	lients	State Avg	▲ > 10% Over State Avg	> 10%	Under S	itate Avg

Survey Data Not Available

Bissell Street

Vinfen Corporation of CT, Inc Mental Health - Residential Services - Supervised Apartments Connecticut Dept of Mental Health and Addiction Services Program Quality Dashboard

Reporting Period: July 2020 - September 2020 (Data as of Feb 01, 2021)

Program Activity

Measure	Actual	1 Yr Ago	Variance %
Unique Clients	2	2	0%
Admits	-	-	
Discharges	-	-	
Bed Days	184	184	0%

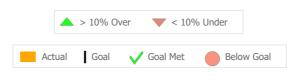
Data Submission Quality

Data Entry		Actual	State Avg
Valid NOMS Data		N/A	74%
On-Time Periodic		Actual	State Avg
6 Month Updates		0%	87%
Co-occurring	•	Actual	State Avg
MH Screen Complete		N/A	82%
SA Screen Complete		N/A	67%
Diagnosis		Actual	State Avg
✓ Valid Axis I Diagnosis		100%	99%
✓ Valid Axis V GAF Score		100%	96%

Data Submitted to DMHAS by Month

		Jul	Aug	Sep	% Months Submitted	
Admission	S				0%	
Discharge	S				0%	
		1 or mo	re Recor	ds Subr	mitted to DMHAS	

		Actual % vs Goal %	Actual	Actual %	Goal %	State Avg	Actual vs Goal
	Treatment Completed Successfully		N/A	N/A	60%	84%	N/A
		Actual % vs Goal %	Actual	Actual %	Goal %	State Avg	Actual vs Goal
	Follow-up within 30 Days of Discharge		N/A	N/A	90%	76%	N/A
	Recovery						
	National Recovery Measures (NOMS)	Actual % vs Goal %	Actual	Actual %	Goal %	State Avg	Actual vs Goal
	Employed		0	0%	25%	8%	-25%
	Social Support		0	0%	60%	84%	-60%
	Improved/Maintained Axis V GAF Score		0	0%	95%	58%	-95%
	Stable Living Situation		0	0%	95%	92%	-95%
	Bed Utilization						
	12 Months Trend	Beds Avg LOS	Turnover	Actual %	Goal %	State Avg	Actual vs Goal
\	Avg Utilization Rate	2 662 days	1.0	100%	90%	101%	10%
	< 90% 90-110%	>110%					



^{*} State Avg based on 79 Active Supervised Apartments Programs

Freedom House

Vinfen Corporation of CT, Inc

Mental Health - Residential Services - Supervised Apartments

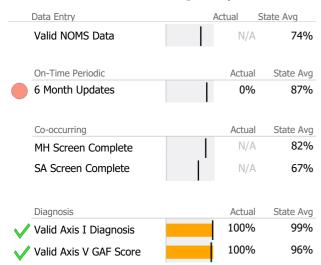
Connecticut Dept of Mental Health and Addiction Services Program Quality Dashboard

Reporting Period: July 2020 - September 2020 (Data as of Feb 01, 2021)

Program Activity

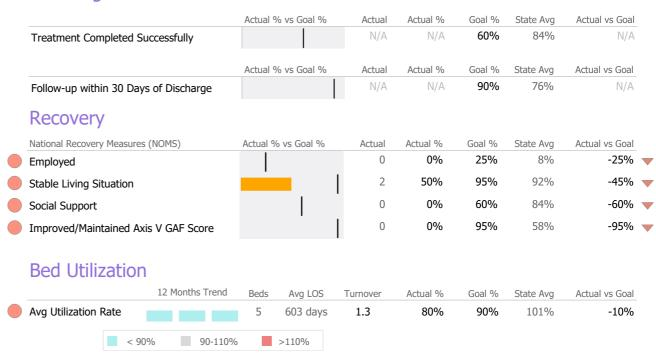
Measure	Actual	1 Yr Ago	Variance %
Unique Clients	4	5	-20% ▼
Admits	-	-	
Discharges	-	2	-100% 🔻
Bed Days	368	350	5%

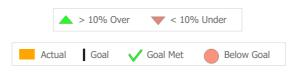
Data Submission Quality



Data Submitted to DMHAS by Month

	Jul	Aug	Sep	% Months Submitted		
Admissions				0%		
Discharges				0%		
1 or more Records Submitted to DMHAS						



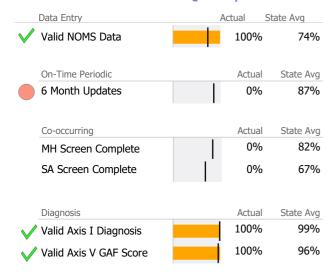


^{*} State Avg based on 79 Active Supervised Apartments Programs

Program Activity

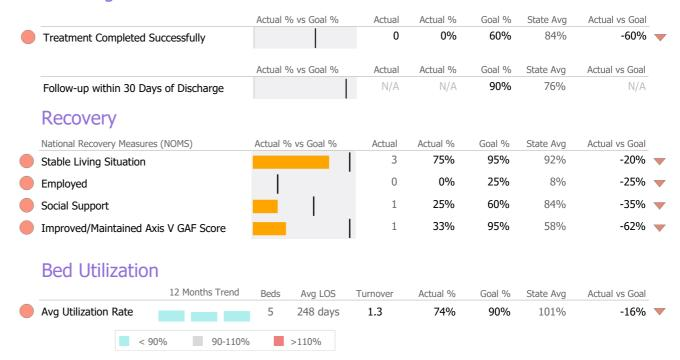
Measure	Actual	1 Yr Ago	Variance %
Unique Clients	4	4	0%
Admits	1	-	
Discharges	1	1	0%
Bed Days	341	278	23% 🔺

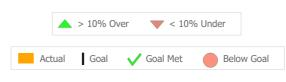
Data Submission Quality



Data Submitted to DMHAS by Month







^{*} State Avg based on 79 Active Supervised Apartments Programs

Reporting Period: July 2020 - September 2020 (Data as of Feb 01, 2021)

Program Activity

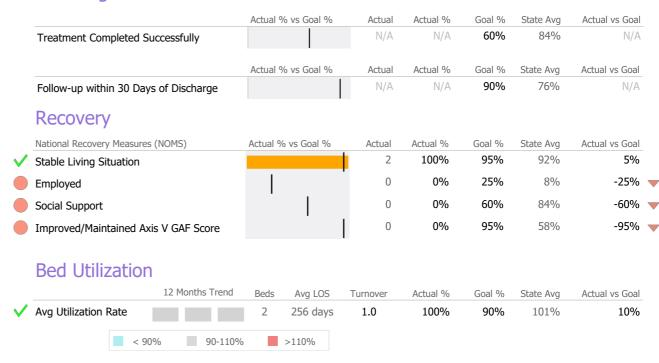
Measure	Actual	1 Yr Ago	Variance %
Unique Clients	2	2	0%
Admits	-	2	-100% ~
Discharges	-	-	
Bed Days	184	110	67% 🔺

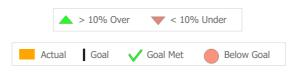
Data Submission Quality

Data Entry		Actual	State Avg
Valid NOMS Data		N/A	74%
On-Time Periodic		Actual	State Avg
6 Month Updates		0%	87%
Co-occurring		Actual	State Avg
MH Screen Complete		N/A	82%
SA Screen Complete		N/A	67%
	•		
Diagnosis		Actual	State Avg
✓ Valid Axis I Diagnosis		100%	99%
✓ Valid Axis V GAF Score		100%	96%

Data Submitted to DMHAS by Month

	Jul	Aug	Sep	% Months Submitted		
Admissions				0%		
Discharges				0%		
1 or more Records Submitted to DMHAS						





^{*} State Avg based on 79 Active Supervised Apartments Programs

Reporting Period: July 2020 - September 2020 (Data as of Feb 01, 2021)

Program Activity

Measure	Actual	1 Yr Ago	Variance %
Unique Clients	8	8	0%
Admits	-	-	
Discharges	-	-	
Bed Days	736	736	0%

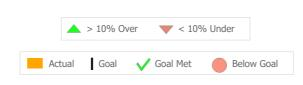
Data Submission Quality

Data Entry	Actual	State Avg	
Valid NOMS Data	N/A	96%	
On-Time Periodic	Actual	State Avg	
6 Month Updates	0%	80%	
Co-occurring	Actual	State Avg	
MH Screen Complete	N/A	94%	
SA Screen Complete	N/A	91%	
	•		
Diagnosis	Actual	State Avg	
✓ Valid Axis I Diagnosis	100%	97%	
✓ Valid Axis V GAF Score	100%	93%	

Data Submitted to DMHAS by Month

	Jul	Aug	Sep	% Months Submitted	
Admissions				0%	
Discharges				0%	
	1 or more Records Submitted to DMHAS				

		Actual % vs Goal %	Actual	Actual %	Goal %	State Avg	Actual vs Goal
	Treatment Completed Successfully		N/A	N/A	75%	85%	N/A
		Actual % vs Goal %	Actual	Actual %	Goal %	State Avg	Actual vs Goal
	No Re-admit within 30 Days of Discharge		N/A	N/A	85%	54%	N/A
		Actual % vs Goal %	Actual	Actual %	Goal %	State Avg	Actual vs Goal
	Follow-up within 30 Days of Discharge		N/A	N/A	90%	73%	N/A
	Recovery						
	National Recovery Measures (NOMS)	Actual % vs Goal %	Actual	Actual %	Goal %	State Avg	Actual vs Goal
	Improved/Maintained Axis V GAF Score		0	0%	75%	52%	-75%
	Bed Utilization						
	12 Months Trend	Beds Avg LOS	Turnover	Actual %	Goal %	State Avg	Actual vs Goal
/	Avg Utilization Rate	8 2,292 days	1.0	100%	90%	97%	10%
	< 90% 90-110%	>110%					



^{*} State Avg based on 29 Active MH Intensive Res. Rehabilitation Programs